# **ROLLOVER SNAPSHOT (D-1)**

### 30-05-2019

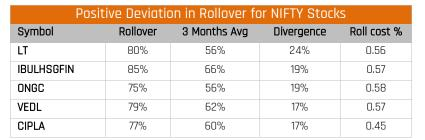


## Nifty Rollover Analysis

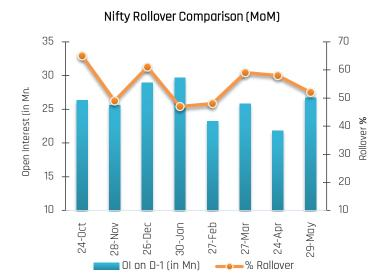
- 1. The rollover for Nifty Futures advances as **52%** positions got rolled over to the June series as on **D-1** days prior to expiry.
- 2. The current rollovers are lower as compare with its three months average of **55%** respectively observed at the same point prior to expiry.
- 3. The rollover cost for long rollovers closed at **28** bps.
- 4. The total open interest in Nifty Futures across all contracts stands at **26.7 Mn** shares.
- 5. The Market wide May expiry rollover is at **71%** on **D-1** as compared to **68%** on same day of previous expiry.

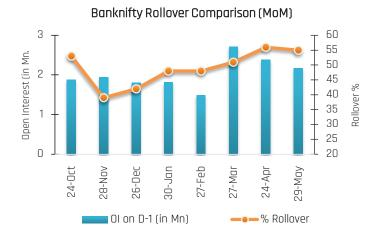
# **Banknifty Rollover Analysis**

- 6. The BankNifty May expiry rollover is in line at **55%** on **D-1** compared with **56%** on same day of previous expiry.
- 7. BankNifty Futures OI stands at **2.17mn** shares as against the OI of **2.39mn** shares on **D-1** of the last series.
- 8. The rollover cost for long rollovers closed at **22** bps.
- 9. The current rollovers in BankNifty are higher as compare with its three months average of **51%** respectively observed at the same point prior to expiry.



Strong Rollover in Non Index Stocks							
Symbol	Rollover	3 Months Avg	Divergence	Roll cost %			
CESC	80%	57%	23%	0.74			
KAJARIACER	77%	57%	20%	0.80			
NATIONALUM	71%	52%	18%	0.80			
ESCORTS	70%	53%	17%	0.57			
JUBLF00D	81%	64%	17%	0.42			





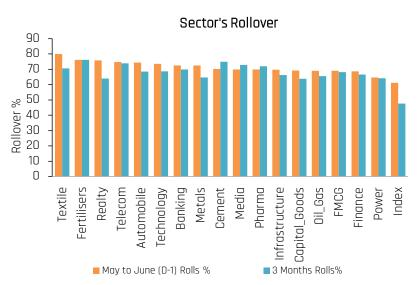
Negative Deviation in Rollover for NIFTY Stocks							
Symbol	Rollover	3 Months Avg	Divergence	Roll cost %			
ULTRACEMCO	58%	74%	-17%	0.56			
HINDUNILVR	61%	72%	-11%	-0.21			
INDUSINDBK	61%	70%	-9%	0.32			
TITAN	65%	73%	-8%	0.53			
UPL	68%	75%	-7%	0.53			

Weak Rollover in Non Index Stocks							
Symbol	Rollover	3 Months Avg	Divergence	Roll cost%			
DCBBANK	52%	78%	-26%	0.00			
PEL	54%	78%	-24%	0.47			
HAVELLS	36%	58%	-22%	0.16			
SHREECEM	53%	74%	-20%	0.53			
AJANTPHARM	55%	75%	-20%	0.35			

# **ROLLOVER SNAPSHOT (D-1)**

30-05-2019





### Sector / Stock Rollover Activity:

- 1. From the Sectoral action, rollovers accelerated for TEXTILE, REALTY, TECHNOLOGY, METALS, and BANKING where as low rollovers were seen in **CEMENT, PHARMA**, and MEDIA on D-1 as compared to three month's average as highlighted in the chart.
- 2. Within Nifty50 space Index heavyweight like VEDL, CIPLA, LT, GAIL, HEROMOTOCO, HDFCBANK, JSWSTEEL and WIPRO witnessed aggressive rollover in June series while low rolls seen in HINDUNILVR, TITAN, UPL, SUNPHARMA, POWERGRID, TATASTEEL, HDFC and MARUTI.
- 3. From the Midcap space CESC. NATIONALUM. EXIDEIND, MGL, FEDERALBNK AMARAJABAT. RAYMOND saw higher rollover whereas, DCBBANK, AJANTPHARM, CANFINHOME, HAVELLS, PEL, TATAGLOBAL and AMBUJACEM observed to the low rollovers so far.

# Asit C. Mehta

Retail Research Desk:

Akhil Rathi D: 91 22 2858 3210 Hrishikesh Yedve D: 91 22 2858 3207 Neeraj Sharma D: 91 22 2858 3208 Rohan Gawale D: 91 22 2858 3213 Vrinda Aditya D: 91 22 2858 3209 **Dhiral Shah** D: 91 22 2858 3211

Email: retailresearch@acm.co.in

Research Analyst Registration Number:

INH000002483

C IN: U65990MH1993PLC075388

An ISO 9001:2015 certified Company











Information pertaining to Asit C. Mehta Investment Interrmediates Limited (ACMIIL): ACMIIL is a SEBI registered Stock Broker, Merchant Banker and Depository Participant. It is also a AMFI registered Mutual Fund Distributor. It does not have any disciplinary history. Its associate/group companies are Asit C. Mehta Commodity Services Limited, Asit C. Mehta Realty Services Pvt. Ltd, Asit C. Mehta Forex Pvt. Ltd, Nucleus IT Enabled Services , Asit C. Mehta Financial Services Limited (all providing services other than stock broking and merchant banking).

### Disclosures

ACMIIL/its associates and its Research analysts have no financial interest in the companies covered on the report. ACMIIL/its associates and Research analysts did not have actual/beneficial ownership of one per cent or more in the companies being covered at the end of month immediately preceding the date of publication of the research report. ACMIIL/its associates or Research analysts have no material conflict of interest, have not received any compensation/ benefits for any reason (including investment banking/merchant banking or brokerage services) from either the companies oncerned/third parties with respect to the companies covered in the past 12 months. ACMIIL/its associates and research analysts have neither managed or co-managed any public offering of securities of the companies covered nor engaged in market making activity for the companies being covered. Further, the companies covered neither are/nor were a client during the 12 months preceding the date of the research report. Further, the Research analyst/s covering the companies covered herein have not served as an officer/director or employee of the companies being covered

### Disclaimer:

This report is based on information that we consider reliable, but we do not represent that it is accurate or complete and it should not be relied upon such. ACMIIL or any of its affiliates or employees shall not be in any way responsible for any loss or damage that may arise to any person from any inadvertent error in the information contained in the report. To enhance transparency we have incorporated a Disclosure of Interest Statement in this document. This Follow us on: should however not be treated as endorsement of the views expressed in the report