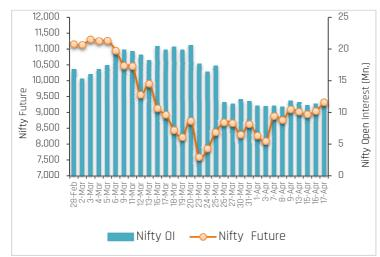
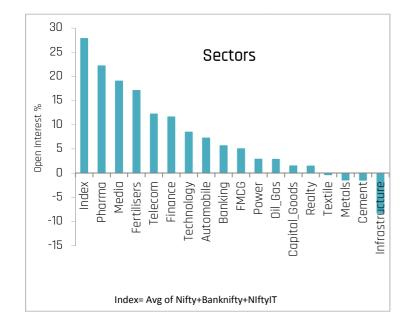


20-04-2020

PARTICULARS	Last Closing	Previous Week	% Change
NIFTY SPOT	9267	9112	1.70
NIFTY FUTURES	9311	9087	2.47
BANKNIFTY SPOT	20681	19914	3.86
BANKNIFTY FUTURES	20749	19768	4.96
NIFTY PCR	1.38	1.49	-7,38
NIFTY PCR-VOL	0.99	1.02	-2,94
NIFTY OI(In Mn)	11.5	11.8	-2.54
BANKNIFTY OI(In Mn)	1.24	1.21	2.48
INDIA VIX	42.6	49.7	-14.37
Nifty Basis Points	44.55	-25.20	69.75 Points

Nifty OI Trend

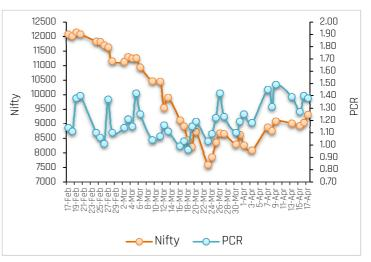




Index Outlook

Indian domestic market settled with modest gains during the truncated week gone by due to positive global cues and RBI builds the market confidence by injecting liquidity and fiscal incentives. Finally, the Nifty futures closed on positive note at 9311, up 2.47% (WoW) with unwinding in open interest of 2.54% (WoW) indicating neutral to positive bias for short term. The India VIX cool off by 14.37% and closed at 42.6% during the truncated week, which indicating lower volatility going ahead. Nifty Put call ratio currently stands at 1.38, down 7.38% (WoW). Technically, the index on the hourly scale has witnessed breakout of short-term consolidation. Moreover, the index has managed to hold the key support of 9000 and close the week above last week high of 9132 indicating strength. On the higher side, 9500 and 10000 will act as resistance points for Nifty. On the lower side, 9000 and 8500 will act as demand zone for the short term. Going forward, continuous spread of coronavirus and its impact on the global economy, Indian Rupee movement against the dollar, Fiis flow, Q4FY20 earnings, global cues, and crude oil price movement will dictate the trend on the bourses next week

Nifty FutVsPcr



Sectoral Activity

- Last week, Pharma, Media, Fertilisers, Telecom, Finance, and Technology, stocks saw Open Interest addition. Top names included TORNTPHARM, CADILAHC, PVR, SUNTV, UPL, TATACHEM, IDEA, INFRATEL, UJJIVAN, CHOLAFIN, TECHM and NIITTECH.
- 2. **Infrastructure, Cement and Metals** sector saw Open Interest unwinding on the back of short covering in the stocks.
- 3. In the Banking space, RBLBANK, BANDHANBNK, FEDERALBNK, SBIN, IDFCFIRSTB, ICICIBANK, and AXISBANK saw long buildup while short build-up seen in BANKBARODA, KOTAKBANK and CANBK.
- 4. This week, some buying can be seen in MINDTREE, COLPAL, CHOLAFIN, NIITTECH, and BRITANNIA, while selling pressure can be seen in HEROMOTOCO and INFRATEL.
- 5. From sector space, **Banking, Technology, Pharma, Infrastructure, Cement, and Media,** stocks are likely to remain in focus in the forthcoming week.

20-04-2020

Stocks to Watch Out (Weekly)

Long Build-up				
Symbol	Price	OI Change	Price Change	
UJJIVAN	189.85	49%	22%	
PVR	1,168.55	37%	20%	
SRTRANSFIN	782.95	36%	18%	
L&TFH	64.50	35%	14%	

Short Build-up				
Symbol	Price	OI Change	Price Change	
TORNTPHARM	2,259.70	76%	-12%	
CADILAHC	335.55	43%	-4%	
TECHM	512.80	18%	-6%	
BAJFINANCE	2,320.85	16%	-9%	

Long Unwinding				
Symbol	Price	OI Change	Price Change	
GODREJCP	554.95	-7%	-7%	
HCLTECH	457.50	-0.3%	-3%	

Short covering				
Symbol	Price	OI Change	Price Change	
MFSL	423.20	-49%	20%	
ACC	1,173.45	-24%	17%	
JSWSTEEL	177.95	-24%	7%	
APOLLOTYRE	97.95	-20%	9%	

Weekly Recommendation

BRITANNIA (2844.00) -The stock has seen Open Interest addition of 8.65% along with positive price action indicating long build-up. The stock can be bought in the range of 2810-2830 with a stop loss of 2700 on closing basis for a target of 3000-3050.

Target: 3050 Stop Loss: 2700

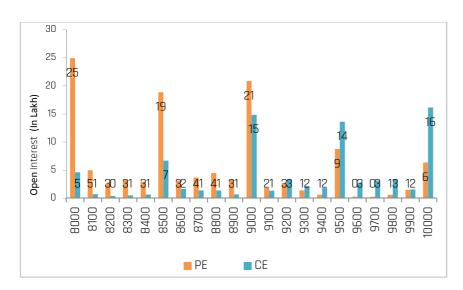
MINDTREE (739.90)- The stock has seen Open Interest addition of 14.70% along with positive price action indicating long build-up. The stock can be bought in the range of 728-733 with a stop loss of 685 on closing basis for a target of 800-830.

Target: 830 Stop Loss: 685

INFRATEL (169.30)- The stock has seen Open Interest addition of 13.99% along with negative price action indicating short build-up. The stock can be sold in the range of 170-172 with a stop loss of 178 on closing basis for a target of 160-158.

Target: 158 Stop Loss: 178

Nifty Options Snapshot



From the OI Concentration (30-April Series), addition of open interest on the call options front exists at the strike prices of 9500 and 10000 (with nearly 13.62 lacs and 16.16 lacs shares outstanding). This indicates that this level would act as the resistance zone on the upside. On the Put options front, addition of open interest is at the strike prices of 9000 and 8000 (with nearly 20.84 lacs and 24.93 lacs shares outstanding respectively), indicating 8000 stronger support zone on the downside.





20-04-2020

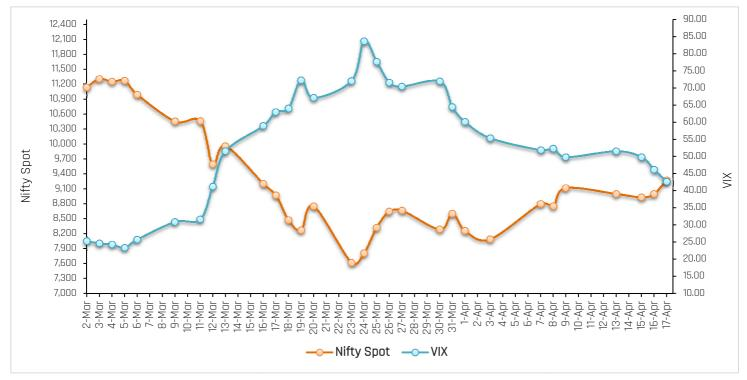
FII Stats (5 Days Trend)

(Rs. Cr.)	17-Apr	16-Apr	15-Apr	13-Apr	09-Apr
INDEX FUTURES	-7	361	1283	-475	755
INDEX OPTIONS	175	837	93	305	763
STOCK FUTURES	-729	644	-195	382	497
STOCK OPTIONS	-2	-31	-52	54	-8

FII Open Interest Activity (Long & Short Ratio)

Date	Index Fut: Long/Short	Index Option: Long /Short	Index put: long /Short	Stock Fut Long/Short
8-Apr	0.66	1.35	1.40	2.27
9-Apr	0.79	1.41	1.53	2.32
13-Apr	0.68	1.40	1.54	2.36
15-Apr	0.91	1.34	1.49	2.33
16-Apr	1.00	1.29	1.75	2.35
17-Apr	1.00	1.32	1.62	2.29

NIFTY VS INDIA VIX (Last 30 Days Trend)



Observation: Any rise in India Vix this week would lead to either side movement in the Index. As per the above chart, India Vix has strong support at around 30.00 and resistance stands at 50.00.

Weekly Advance Decline Ratio (Nifty Stocks)

Advances	34
Declines	14
Unchanged	02





ACMIIL Retail Research Products

Informational Products	Recommendation Products		
Morning Notes	Momentum calls		
Equi-Tea	Smart Delivery trades		
Market Watch	Positional technical calls		
Investor First	Investment ideas		
Preview	Master trades High & Medium Risk		
Market Pulse	Techno Funda		
RBI Monitory Policy	Equity SIP		
Budget Report	Mutual fund model portfolios		
Weekly Derivatives Synopsis	Portfolio Doctor		
Rollover Snapshot			
Rollover Analysis (Monthly)			
For More Information on Retail Research Products please visit			
http://www.investmentz.com/research-report/			

Retail Research Desk:

Email: retailresearch@acm.co.in

Research Analyst Registration Number: INH000002483 CIN: U65990MH1993PLC075388 An ISO 9001:2015 Certified Company

Follow us on:





Information pertaining to Asit C. Mehta Investment Interrmediates Limited (ACMIIL):

ACMIIL is a SEBI registered Stock Broker, Merchant Banker and Depository Participant. It is also an AMFI registered Mutual Fund Distributor. It does not have any disciplinary history. Its associate/group companies are Asit C. Mehta Commodity Services Limited, Asit C. Mehta Realty Services Pvt. Ltd, Asit C. Mehta Forex Pvt. Ltd, Nucleus IT Enabled Services , Asit C. Mehta Financial Services Limited (all providing services other than stock broking and Merchant banking).

Disclosures

ACMIIL/its associates and its Research analysts have no financial interest in the companies covered on the report. ACMIIL/its associates and Research analysts did not have actual/beneficial ownership of one per cent or more in the companies being covered at the end of month immediately preceding the date of publication of the research report. ACMIIL/its associates or Research analysts have no material conflict of interest, have not received any compensation/benefits for any reason (including investment banking/merchant banking or brokerage services) from either the companies

covered neither are/nor were a client during the 12 months preceding the date of the research concerned/third parties with respect to the companies covered in the past 12 months. ACMIIL/its associates and research analysts have neither managed or co-managed any public offering of securities of the companies covered nor engaged in market making activity for the companies being covered. Further, the companies report. Further, the research analyst/s covering the companies covered herein have not served as an officer/director or employee of the companies being covered

Disclaimer:

This report is based on information that we consider reliable, but we do not represent that it is accurate or complete and it should not be relied upon such. ACMIIL or any of its affiliates or employees shall not be in any way responsible for any loss or damage that may arise to any person from any inadvertent error in the information contained in the report. To enhance transparency we have incorporated a Disclosure of Interest Statement in this document. This Follow us on: should however not be treated as endorsement of the views expressed in the report.