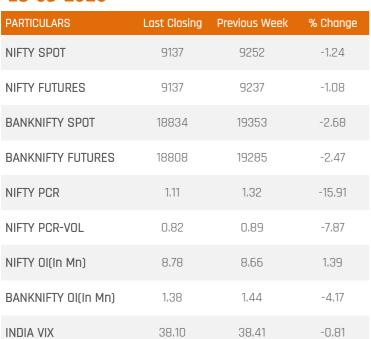
#### 18-05-2020



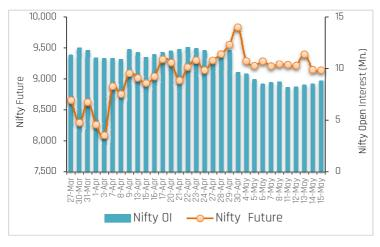
# INVESTMENTZ NVESTOR FIRST BY ASIT C, MEHTA INVESTMENT INTERRMEDIATES LTD

#### Index Outlook

Last week, rapidly rising new cases of COVID-19 infections and fear over economic growth were remained concern for Indian domestic market and closed on weaker note with volatility in spite of PM Modi's Rs 20 lakh crore economic stimulus packages announcement. Finally, the Nifty futures settled on negative note at 9137, down 1.08% (WoW) with addition in open interest of 1.39% (WoW) indicating weakness for short term. The India VIX cool off by 0.81% and closed at 38.10% during the week, which indicating low volatility going ahead. Nifty Put call ratio currently stands at 1.11, down 7.87% (WoW). Technically, last week the index failed to cross the bearish gap which was formed on the previous week. This bearish gap has resulted in the formation of a bearish island reversal pattern. Bearish island reversal pattern will be negated above 9889. On the downside, the index is taking support around 9000 levels. If the index sustains below 9000 levels then weakness can be extended till 8700-8500 levels. On the higher side, 9600 and 9900 will act as resistance points. Going forward, count of coronavirus, Indian Rupee movement against the dollar, Fiis flow, Q4FY20 earnings, global cues, and crude oil price movement will dictate the trend on the bourses next week.

### Nifty OI Trend

Nifty Basis Points

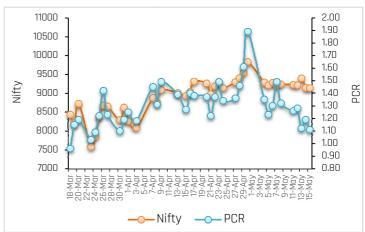


0.25

-14.85

15.10 Points

### Nifty FutVsPcr



#### 80 70 Sectors 60 50 40 **Doen Interest** 30 20 10 0 Infrastructure Textile Metals Oil\_Gas Capital\_Goods Automobile Banking Power -inance Pharma Jement echnology. -10 Index= Avg of Nifty+Banknifty+NIftyIT

### Sectoral Activity

- Last week, Realty, Capital Goods, Infrastructure, Media, Metals, and Automobile, stocks saw Open Interest addition.
   Top names included GODREJPROP, DLF, CUMMINSIND, VOLTAS, NCC, GMRINFRA, ZEEL, PVR, TATASTEEL, VEDL, ESCORTS and APOLLOTYRE.
- 2. **Technology** sectors saw open Interest unwinding on the back of profit booking in the stocks.
- In the Banking space, HDFCBANK, INDUSINDBK, KOTAKBANK, and PNB saw short build-up while long build-up seen in FEDERALBNK, BANDHANBNK IDFCFIRSTB and BANKBARODA.
- This week, some buying can be seen in ACC, MARICO, VOLTAS, TORNTPHARM, and LT, while selling pressure can be seen in PVR and CUMMINSIND.
- From sector space, Banking, Media, Technology, FMCG, Infrastructure, and Cement, stocks are likely to remain in focus in the forthcoming week.



### Stocks to Watch Out (Weekly)



Long Unwinding				
Symbol	Price	OI Change	Price Change	
NIITTECH	1,359.70	-19%	-2%	
RELIANCE	1,463.95	-13%	-6%	
MINDTREE	852.85	-8%	-4%	
SRTRANSFIN	640.05	-7%	-8%	

Short Build-up				
Symbol	Price	OI Change	Price Change	
CUMMINSIND	339.10	98%	-5%	
HDFCBANK	883.50	32%	-4%	
BIOCON	329.45	31%	-8%	
NESTLEIND	16,462.90	25%	-7%	

Short covering			
Symbol	Price	OI Change	Price Change
YESBANK	28.90	-24%	8%
APOLLOHOSP	1,351.90	-12%	3%
RBLBANK	121.00	-7%	3%
ADANIPORTS	310.00	-7%	9%

### Weekly Recommendation

ACC (1180.70) -The stock has seen Open Interest addition of 21.29% along with positive price action indicating long build-up. The stock can be bought in the range of 1160-1170 with a stop loss of 1120 on closing basis for a target of 1250.

Target: 1250 Stop Loss: 1150

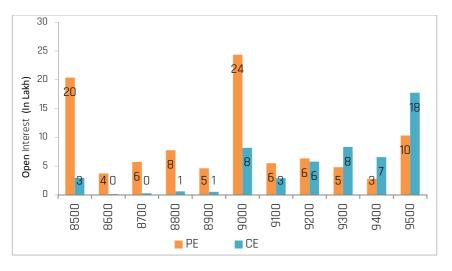
MARICO (315.85) -The stock has seen Open Interest unwinding of 5.56% along with positive price action indicating short covering. The stock can be bought in the range of 308-312 with a stop loss of 298 on closing basis for a target of 330.

Target: 330 Stop Loss: 298

PVR (843.65)- The stock has seen Open Interest addition of 13.35% along with negative price action indicating short build-up. The stock can be sold in the range of 855-865 with a stop loss of 910 on closing basis for a target of 800-760.

Target: 760 Stop Loss: 910

### Nifty Options Snapshot



From the OI Concentration (28-May Series), addition of open interest on the call options front exists at the strike prices of 9300 and 9500 (with nearly 8.34 lacs and 17.72 lacs shares outstanding). This indicates that this level would act as the resistance zone on the upside. On the Put options front, addition of open interest is at the strike prices of 9000 and 8500 (with nearly 24.36 lacs and 20.38 lacs shares outstanding respectively), indicating 9000 stronger support zone on the downside.





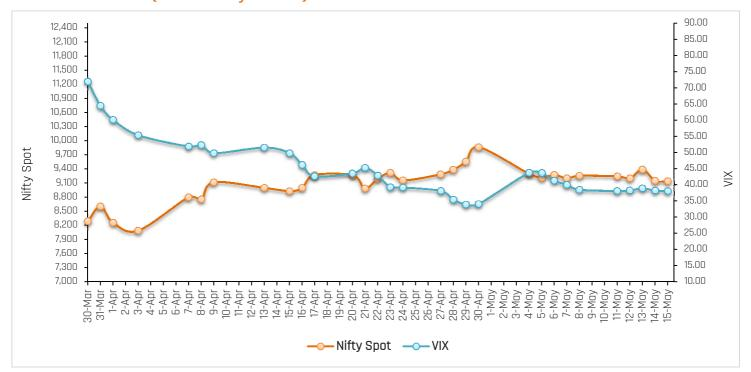
### FII Stats (5 Days Trend)

(Rs. Cr.)	15-May	14-May	13-May	12-May	11-May
INDEX FUTURES	-620	-1328	-49	-872	806
INDEX OPTIONS	812	1502	-2253	181	128
STOCK FUTURES	-319	-692	469	-195	-888
STOCK OPTIONS	-152	-98	2	49	46

### FII Open Interest Activity (Long & Short Ratio)

Date	Index Fut: Long/Short	Index Option: Long /Short	Index put: long /Short	Stock Fut Long/Short
8-May	1.06	1.37	1.78	1.87
11-May	1.35	1.29	1.77	1.84
12-May	1.01	1.28	1.73	1.84
13-May	1.05	1.06	1.61	1.90
14-May	0.65	1.06	1.83	1.84
15-May	0.51	1.11	1.86	1.82

### NIFTY VS INDIA VIX (Last 30 Days Trend)



Observation: Any rise in India Vix this week would lead to either side movement in the Index. As per the above chart, India Vix has strong support at around 30.00 and resistance stands at 45.00.

### Weekly Advance Decline Ratio (Nifty Stocks)

Advances	25
Declines	18
Unchanged	07

18-05-2020



### **ACMIL Retail Research Products**

Informational Products	Recommendation Products
Morning Notes	Momentum calls
Equi-Tea	Smart Delivery trades
Market Watch	Positional technical calls
Investor First	Investment ideas
Preview	Master trades High & Medium Risk
Market Pulse	Techno Funda
RBI Monitory Policy	Equity SIP
Budget Report	Mutual fund model portfolios
Weekly Derivatives Synopsis	Portfolio Doctor
Rollover Snapshot	
Rollover Analysis (Monthly)	

For More Information on Retail Research Products please visit http://www.investmentz.com/research-report/

#### **Retail Research Desk:**

Email: retailresearch@acm.co.in

**Research Analyst Registration Number:** 

INH000002483

CIN: U65990MH1993PLC075388 An ISO 9001:2015 Certified Company

Follow us on:











Information pertaining to Asit C. Mehta Investment Interrmediates Limited (ACMIIL):

ACMIIL is a SEBI registered Stock Broker, Merchant Banker and Depository Participant. It is also an AMFI registered Mutual Fund Distributor. It does not have any disciplinary history. Its associate/group companies are Asit C. Mehta Commodity Services Limited, Asit C. Mehta Realty Services Pvt. Ltd, Asit C. Mehta Forex Pvt. Ltd, Nucleus IT Enabled Services, Asit C. Mehta Financial Services Limited (all providing services other than stock broking and Merchant banking).

ACMIIL/its associates and its Research analysts have no financial interest in the companies covered on the report. ACMIIL/its associates and Research analysts did not have actual/beneficial ownership of one per cent or more in the companies being covered at the end of month immediately preceding the date of publication of the research report. ACMIIL/its associates or Research analysts have no material conflict of interest, have not received any compensation/benefits for any reason (including investment banking/merchant banking or brokerage services) from either the companies

covered neither are/nor were a client during the 12 months preceding the date of the research concerned/third parties with respect to the companies covered in the past 12 months. ACMIIL/its associates and research analysts have neither managed or co-managed any public offering of securities of the companies covered nor engaged in market making activity for the companies being covered. Further, the companies report. Further, the research analyst/s covering the companies covered herein have not served as an officer/director or employee of the companies being covered

#### Disclaimer:

This report is based on information that we consider reliable, but we do not represent that it is accurate or complete and it should not be relied upon such. ACMIIL or any of its affiliates or employees shall not be in any way responsible for any loss or damage that may arise to any person from any inadvertent error in the information contained in the report. To enhance transparency we have incorporated a Disclosure of Interest Statement in this document. This Follow us on: should however not be treated as endorsement of the views expressed in the report.