17-08-2020

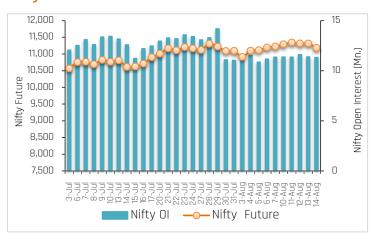


17 00 2020			
PARTICULARS	Last Closing	Previous Week	% Change
NIFTY SPOT	11178	11214	-0.32
NIFTY FUTURES	11187	11226	-0.35
BANKNIFTY SPOT	21679	21754	-0.34
BANKNIFTY FUTURES	21669	21771	-0.47
NIFTY PCR	1.31	1.60	-18.13
NIFTY PCR-VOL	1.07	0.99	8.08
NIFTY OI(In Mn)	11.32	11.37	-0.44
BANKNIFTY OI(In Mn)	1.61	1.40	15.00
INDIA VIX	21.67	22.58	-4.03
NIFTY BASIS POINTS	8.30	12.15	-3.85 Points

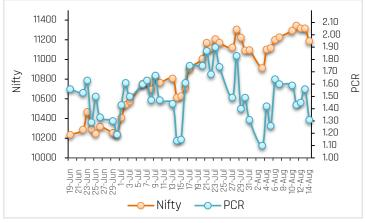
Index Outlook

Last week, Domestic market ended with modest loss, due to weak global cues, weak macroeconomic data, concerns over rising coronavirus cases and profit-booking at higher levels. Finally, the Nifty futures settled at 11187, down 0.35% (WoW) with unwinding in open interest of 0.44% (WoW) indicating uncertainty for short term. The India VIX cool off sharply by 4.03% and closed at 21.67% during the week, which indicating low volatility going ahead. Nifty Put call ratio currently stands at 1.31, down 18.13% (WoW). Technically, the index was facing a strong hurdle around 11350 levels where trend line resistance is placed. The index has formed a big black body candle on Friday suggesting strong comeback from the bears. Moreover, RSI on a daily scale has formed a negative divergence. Thus, sell on a bounce strategy needs to be adopted for the short term. On the lower side, 100 WSMA is placed close to 11012 which will act as the first support point followed by 10842 where 200 DSMA is placed. Thus, 11000 and 10800 will act as support points for the short term. On the higher side,11350 will act as the first hurdle followed by 11500. Traders should remain careful on the higher side. . Going forward, rise in corona-virus infections and development in vaccine, progress of monsoon, US-China tension, hopes of US stimulus package, Rupee movement against the Dollar, Fiis flow, quarterly results, global cues, AGR verdict, and crude oil price movement will dictate the trend on the bourses next week.

Nifty OI Trend



Nifty FutVsPcr



15 Sectors 10 5 Open Interest Metals Oil Gas Finance Realty Automobile nfrastructure Pharma Sapital_Goods echnology -5 -10 -15 -20 Index= Avg of Nifty+Banknifty

Sectoral Activity

- 1. Last week, Capital Goods, Media, Fertilisers, Metals, and Oil Gas, stocks saw Open Interest addition. Top names included BHEL, CUMMINSIND, ZEEL, SUNTV, TATACHEM, JSWSTEEL, TATASTEEL, IOC and MGL.
- Telecom and Cement sector saw Open Interest unwinding on the back of profit booking in the stocks.
- In the Banking space, SBIN, AXISBANK, and ICICIBANK saw long build-up while short build up seen in BANKBARODA, PNB, FEDERALBNK, and KOTAKBANK.
- This week, some buying can be seen in ITC, CUMMINSIND, MGL, VOLTAS, and COALINDIA, while selling pressure can be seen in BAJAJ-AUTO, and MARUTI.
- From sector space, Banking, Pharma, Textile, Capital Goods, Telecom, and Automobile, stocks are likely to remain in focus in the forthcoming week.





Stocks to Watch Out (Weekly)

Long Build-up			
Symbol	Price	OI Change	Price Change
ZEEL	161.75	34%	8%
BHARATFORG	495.65	32%	21%
BHEL	37.50	32%	6%
TATAPOWER	55.20	18%	10%

Long Unwinding				
Symbol	Price	OI Change	Price Change	
CENTURYTEX	310.65	-40%	-4%	
BALKRISIND	1,312.35	-25%	-3%	
SHREECEM	21,517.45	-21%	-2%	
CANBK	99.50	-21%	-2%	

Short Build-up				
Symbol	Price	OI Change	Price Change	
CONCOR	379.35	70%	-17%	
BANKBARODA	46.10	19%	-5%	
BAJFINANCE	3,328.60	19%	-4%	
BHARTIARTL	529.60	18%	-6%	

Short covering				
Symbol	Price	OI Change	Price Change	
TATAMOTORS	124.80	-17%	5%	
TATACONSUM	539.00	-14%	4%	
PFC	91.35	-13%	6%	
NTPC	88.65	-13%	6%	

Weekly Recommendation

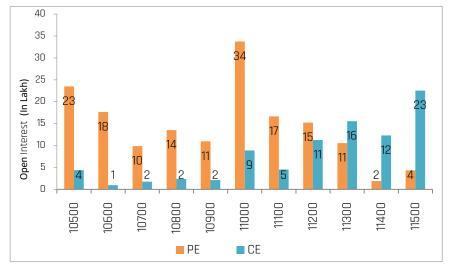
ITC (197.20) -The stock has seen Open Interest addition of 8.57% along with positive price action indicating long buildup. The stock can be bought in the range of 193-195 with a stop loss of 185 on closing basis for a target of 210-215

Target: 215 Stop Loss: 185

BAJAJ-AUTO (2987.60)- The stock has seen Open Interest addition of 3.90% along with negative price action indicating short build-up. The stock can be sold in the range of 3000-3030 with a stop loss of 3150 on closing basis for a target of 2750.

Target: 2750 Stop Loss: 3150

Nifty Options Snapshot



From the OI Concentration (27-August Series), addition of open interest on the call options front exists at the strike prices of 11300 and 11500 (with nearly 15.56 lacs and 22.55 lacs shares outstanding). This indicates that 11500 level would act as the resistance zone on the upside. On the Put options front, addition of open interest is at the strike prices of 11000 and 10500 (with nearly 33.74 lacs and 23.49 lacs shares outstanding respectively), indicating 11000 stronger support zone on the downside.

17-08-2020



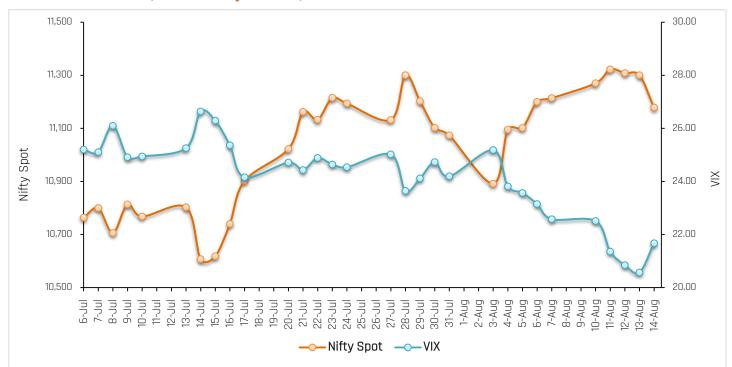
FII Stats (5 Days Trend)

(Rs. Cr.)	14-Aug	13-Aug	12-Aug	11-Aug	10-Aug
INDEX FUTURES	413	767	-1163	106	24
INDEX OPTIONS	220	1430	779	158	419
STOCK FUTURES	-380	-529	-764	-2240	-641
STOCK OPTIONS	12	-83	-255	-30	-37

FII Open Interest Activity (Long & Short Ratio)

Date	Index Fut: Long/Short	Index Option: Long /Short	Index put: long /Short	Stock Fut Long/Short
7-Aug	1.40	1.53	1.47	1.66
10-Aug	1.42	1.49	1.53	1.62
11-Aug	1.47	1.41	1.53	1.56
12-Aug	1.09	1.43	1.57	1.53
13-Aug	1.24	1.71	1.65	1.53
14-Aug	1.40	1.58	1.59	1.51

NIFTY VS INDIA VIX (Last 30 Days Trend)



Observation: Any rise in India Vix this week would lead to either side movement in the Index. As per the above chart, India Vix has strong support at around 20.00 and resistance stands at 24.00.

Weekly Advance Decline Ratio (Nifty Stocks)

Advances	21
Declines	22
Unchanged	07

17-08-2020



ACMIII Retail Research Products

Recommendation Products	
Momentum calls	
Smart Delivery trades	
Positional technical calls	
Investment ideas	
Master trades High & Medium Risk	
Techno Funda	
Equity SIP	
Mutual fund model portfolios	
Weekly Derivatives Synopsis Portfolio Doctor	

http://www.investmentz.com/research-report/



Retail Research Desk:

Email: retailresearch@acm.co.in

Research Analyst Registration Number:

INH000002483

CIN: U65990MH1993PLC075388 An ISO 9001:2015 Certified Company

Follow us on:











Information pertaining to Asit C. Mehta Investment Interrmediates Limited (ACMIIL):

ACMIIL is a SEBI registered Stock Broker, Merchant Banker, Portfolio Manager and Depository Participant. It is also a AMFI registered Mutual Fund Distributor. It does not have any disciplinary history. Its associate/group companies are Asit C. Mehta Commodity Services Limited, Asit C. Mehta Realty Services Pvt. Ltd, Asit C. Mehta Forex Pvt. Ltd, Nucleus IT Enabled Services , Asit C. Mehta Financial Services Limited (all providing services other than stock broking,merchant banking and portfolio management services.).

Disclosures

ACMIIL/its associates and its Research analysts have no financial interest in the companies covered on the report. ACMIIL/its associates and Research analysts did not have actual/beneficial ownership of one per cent or more in the companies being covered at the end of month immediately preceding the date of publication of the research report. ACMIIL/its associates or Research analysts have no material conflict of interest, have not received any compensation/benefits for any reason (including investment banking/ merchant banking or brokerage services) from either the companies concerned/third parties with respect to the companies covered in the past 12 months. ACMIIL/its associates and research analysts have neither managed or co-managed any public offering of securities of the companies covered nor engaged in market making activity for the companies being covered. Further, the companies covered neither are/nor were a client during the 12 months preceding the date of the research report. Further, the Research analyst/s covering the companies covered herein have not served as an officer/director or employee of the companies being covered

Disclaimer:

This report is based on information that we consider reliable, but we do not represent that it is accurate or complete and it should not be relied upon such. ACMIIL or any of its affiliates or employees shall not be in any way responsible for any loss or damage that may arise to any person from any inadvertent error in the information contained in the report. To enhance transparency we have incorporated a Disclosure of Interest Statement in this document. This should however not be treated as endorsement of the views expressed in the report.

You are also requested to refer to the disclaimer (which is deemed to be part and parcel and is applicable to this research report as well): http://www.investmentz.com/disclaimer