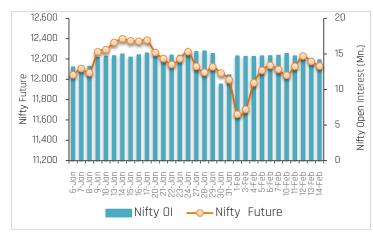
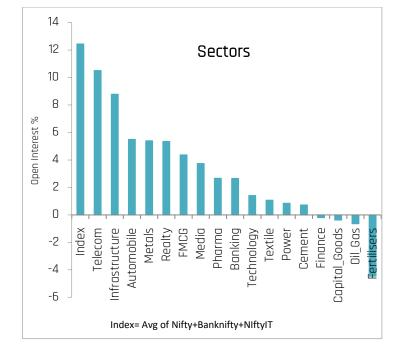


17-02-2020

PARTICULARS	Last Closing	Previous Week	% Change
NIFTY SPOT	12113	12098	0.12
NIFTY FUTURES	12130	12096	0.28
BANKNIFTY SPOT	30835	31202	-1.18
BANKNIFTY FUTURES	30902	31240	-1.08
NIFTY PCR	1.28	1.40	-8.57
NIFTY PCR-VOL	0.95	0.92	3.26
NIFTY OI(In Mn)	14.1	14.8	-4.73
BANKNIFTY OI(In Mn)	1.34	1.21	10.74
INDIA VIX	13.61	13.74	-0.95
NIFTY HV	17.43	19.19	-9.17
Nifty Basis Points	16.20	-2.45	18.65 (Points)

Nifty OI Trend

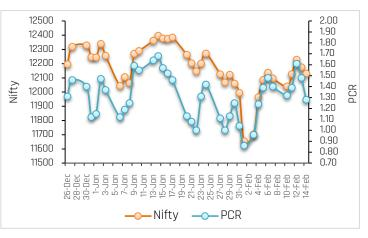




Index Outlook

Last week, the Indian Stock markets were volatile and traded in a narrow range of 12000-12250 due to ongoing concerns around the Coronavirus outbreak in China and AGR issue, which impacted the market sentiment. However, positive global cues and decent Q3 earnings kept the markets afloat. Finally, Nifty Futures kept its head above the 12100 mark at 12130, up +0.28% (WoW) with unwinding in OI of 4.73% (WoW) indicating uncertainty for the short term. The India VIX closed on weaker note at 13.61%, down 0.95% during the week, and is expected to remain volatile. Nifty Put call ratio currently stands at 1.28, down 8.57% (WoW). Technically, the index on the weekly scale has retraced 78.6% of its recent fall and it has formed a **spinning top candlestick** pattern. The index has failed to close above its 50 DMA, which indicates weakness. As long as the index sustains below 12200, weakness could continue in Nifty. On the downside, 11950-11900 will act as a demand zone. A weekly close above 12200 could resume the next leg of the up-move. Going forward, fears over Coronavirus outbreak, the movement of Rupee against the Dollar, development on AGR, RBI MPC minutes, FIIs flow, global cues, and crude oil price movement will dictate the trend on the bourses next week.

Nifty Fut. vs. Pcr



Sectoral Activity

- Last week, Telecom, Infrastructure, Automobile, Metals, Realty, and FMCG stocks saw Open Interest addition. Top names included INFRATEL, BHARTIARTL, NCC, GMRINFRA, BALKRISIND, APOLLOTYRE, NATIONALUM, TATASTEEL, DLF, BATAINDIA, and GODREJCP.
- 2. Fertilisers sector saw Open Interest unwinding on the back of short covering in the stocks.
- In the Banking space, PNB, BANKBARODA, INDUSINDBK, HDFCBANK, IDFCFIRSTB, and AXISBANK saw short build-up while long unwinding was seen in CANBK and FEDERALBNK.
- This week, some buying can be seen in APOLLOHOSP, TATACHEM, TITAN, HCLTECH, and CIPLA while selling pressure can be seen in PETRONET and APOLLOTYRE.
- 5. From the sector space, **Banking, Telecom, FMCG, FEDERALBNK, Oil & Gas,** and **Cement** stocks are likely to remain in focus in the forthcoming week.

17-02-2020

Stocks to Watch Out (Weekly)

Long Build-up				
Symbol	Price	OI Change	Price Change	
BALKRISIND	1,154.00	25%	5%	
TORNTPOWER	311.10	24%	3%	
TORNTPHARM	2,110.05	17%	4%	
SRTRANSFIN	1,275.45	11%	5%	

Short Build-up				
Symbol	Price	OI Change	Price Change	
INFRATEL	232.00	28%	-6%	
SIEMENS	1,402.85	24%	-7%	
APOLLOTYRE	159.55	23%	-3%	
GODREJCP	626.15	22%	-4%	

Long Unwinding				
Symbol	Price	OI Change	Price Change	
BEL	83.25	-16%	-3%	
L&TFH	126.30	-14%	-4%	
RECLTD	140.15	-11%	-10%	
ACC	1,441.80	-7%	-4%	

BY ASIT C, MEHTA INVESTMENT INTERRMEDIATES LTD

Short covering				
Symbol	Price	OI Change	Price Change	
UPL	591.65	-13%	9%	
IBULHSGFIN	321.25	-11%	2%	
ESCORTS	885.65	-7%	2%	
YESBANK	37.70	-7%	7%	

Weekly Recommendation

CIPLA (447.75) – The stock has seen Open Interest addition of 5.32% along with positive price action indicating long build-up. The stock can be bought in the range of 442-445 with a stop loss of 432 on closing basis for a target of 465.

Target: 465 Stop Loss: 432

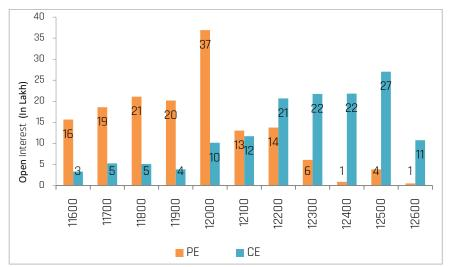
APOLLOHOSP (1706.95) - The stock has seen Open Interest addition of 19.24% along with positive price action indicating long buildup. The stock can be bought in the range of 1685-1690 with a stop loss of 1655 on closing basis for a target of 1740.

Target: 1740 Stop Loss: 1655

APOLLOTYRE (159.55) - The stock has seen Open Interest addition of 22.74% along with negative price action indicating short build up. The stock can be sold in the range of 160-161 with a stop loss of 165 on closing basis for a target of 152.

Target: 152 Stop Loss: 165

Nifty Options Snapshot



From the OI Concentration (27-Feb Series), Open Interest on the call options front exists at the strike prices of 12300 and 12500 (with nearly 21.76 lacs and 27.02 lacs shares outstanding respectively). This indicates these levels would act as the resistance zone on the upside. On the Put options front, maximum addition of Open Interest is at the strike prices of 12000 and 11800 (with nearly 36.92 lacs and 21.11 lacs shares outstanding respectively), indicating a stronger support zone on the downside for the short term.

17-02-2020



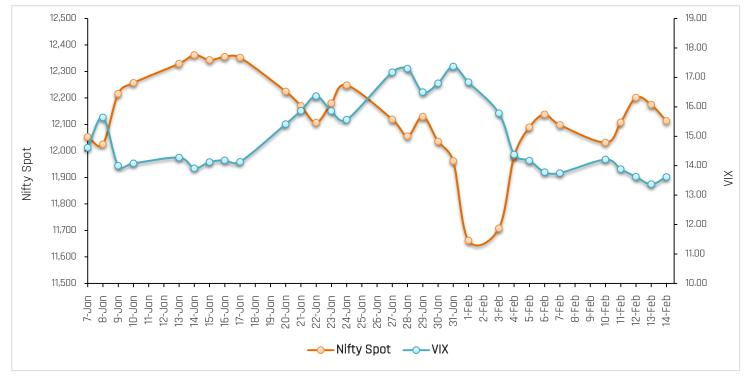
FII Stats (5 Days Trend)

(Rs. Cr.)	14-Feb	13-Feb	12-Feb	11-Feb	10-Feb
INDEX FUTURES	109	-1235	1145	1404	-410
INDEX OPTIONS	840	1072	515	902	1440
STOCK FUTURES	-513	523	444	579	344
STOCK OPTIONS	-139	53	36	44	50

FII Open Interest Activity (Long& Short Ratio)

Date	Index Fut: Long/Short	Index Option: Long /Short	Index put: long /Short	Stock Fut Long/Short
7-Feb	0.21	2.03	2.30	1.61
10-Feb	0.20	2.12	2.35	1.63
11-Feb	0.27	2.12	2.48	1.66
12-Feb	0.30	2.23	2.36	1.67
13-Feb	0.20	2.08	2.62	1.69
14-Feb	0.20	1.84	2.70	1.68

NIFTY VS INDIA VIX (Last 30 Days Trend)



Observation: Any rise in India Vix this week would lead to either side movement in the index. As per the above chart, India Vix has strong support at around 12.50 and resistance stands at 16.00.

Weekly Advance Decline Ratio (Nifty Stocks)

Advances	21
Declines	25
Unchanged	04

17-02-2020



ACMIIL Retail Research Products

Informational Products	Recommendation Products	
Morning Notes	Momentum calls	
Equi-Tea	Smart Delivery trades	
Market Watch	Positional technical calls	
Investor First	Investment ideas	
Preview	Master trades High & Medium Risk	
Market Pulse	Techno Funda	
RBI Monitory Policy	Equity SIP	
Budget Report	Mutual fund model portfolios	
Weekly Derivatives Synopsis	Portfolio Doctor	
Rollover Snapshot		
Rollover Analysis (Monthly)		
For More Information on Retail Research Products please visit		
http://www.investmentz.com/research-report/		

Retail Research Desk:

Akhil Rathi	D: 91 22 2858 3210
Hrishikesh Yedve	D: 91 22 2858 3207
Neeraj Sharma	D: 91 22 2858 3208
Rohan Gawale	D: 91 22 2858 3213
Karan Desai	D: 91 22 2858 3221

Email: retailresearch@acm.co.in

Research Analyst Registration Number: INH000002483 CIN: U65990MH1993PLC075388 An ISO 9001:2015 Certified Company

Follow us on:



Information pertaining to Asit C. Mehta Investment Interrmediates Limited (ACMIIL):

ACMIIL is a SEBI registered Stock Broker, Merchant Banker and Depository Participant. It is also an AMFI registered Mutual Fund Distributor. It does not have any disciplinary history. Its associate/group companies are Asit C. Mehta Commodity Services Limited, Asit C. Mehta Realty Services Pvt. Ltd, Asit C. Mehta Forex Pvt. Ltd, Nucleus IT Enabled Services, Asit C. Mehta Financial Services Limited (all providing services other than stock broking and Merchant banking).

Disclosures

ACMIIL/its associates and its Research analysts have no financial interest in the companies covered on the report. ACMIIL/its associates and Research analysts did not have actual/beneficial ownership of one per cent or more in the companies being covered at the end of month immediately preceding the date of publication of the research report. ACMIIL/its associates or Research analysts have no material conflict of interest, have not received any compensation/benefits for any reason (including investment banking/merchant banking or brokerage services) from either the companies

covered neither are/nor were a client during the 12 months preceding the date of the research concerned/third parties with respect to the companies covered in the past 12 months. ACMIIL/its associates and research analysts have neither managed or co-managed any public offering of securities of the companies covered nor engaged in market making activity for the companies being covered. Further, the companies report. Further, the research analyst/s covering the companies covered herein have not served as an officer/director or employee of the companies being covered

Disclaimer:

This report is based on information that we consider reliable, but we do not represent that it is accurate or complete and it should not be relied upon such. ACMIIL or any of its affiliates or employees shall not be in any way responsible for any loss or damage that may arise to any person from any inadvertent error in the information contained in the report. To enhance transparency we have incorporated a Disclosure of Interest Statement in this document. This Follow us on: should however not be treated as endorsement of the views expressed in the report.