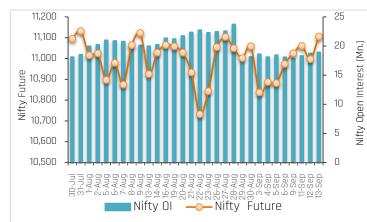
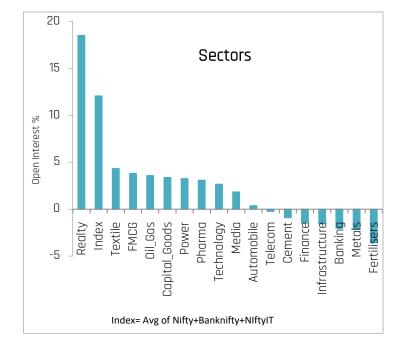


16-09-2019

PARTICULARS	Last Closing	Previous Week	% Change
NIFTY SPOT	11076	10946	1.18
NIFTY FUTURES	11106	10974	1.20
BANKNIFTY SPOT	28099	27248	3.12
BANKNIFTY FUTURES	28164	27306	3.14
NIFTY PCR	1.34	1.31	2.29
NIFTY PCR-VOL	1.02	0.89	14.61
NIFTY OI(In Mn)	18.9	18.1	4.42
BANKNIFTY OI(In Mn)	1.67	1.66	0.60
INDIA VIX	14.22	16.27	-12,60
NIFTY HV	18.15	19.44	-6,64
Nifty Basis Points	29.65	27.45	8.01

Nifty OI Trend

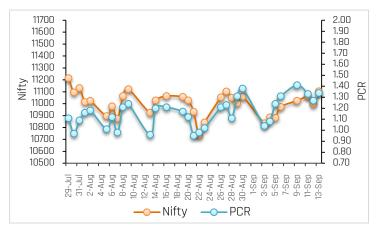




Index Outlook

Indian markets settled with strong gains in a truncated week due to progress in US-China trade talks and mixed macroeconomic data. Finally, Nifty Futures settled above the 11000 mark, up 1.20% (WoW) with addition in OI of 4.42% (WoW). The India VIX closed at 14.22%, down 12.60% during the week indicating low volatility. Nifty Put call ratio currently stands at 1.34, up 2.29% (WoW). Technically, the index on weekly scale has formed a **bullish candle** but placed close to resistance point on 50WEMA, which is currently placed around 11115. On the daily scale, the index has formed symmetrical triangle pattern. As per this pattern, if the index closes above 11120, it could test 200 DSMA 11220. Sustaining above that can lead to rally until 11350-11450. On the flip side, if the index remains below 11120, we can witness profit-booking. Going forward, Finance Minister Nirmala Sitharaman's meeting with public sector banks on September 19, GST Council meeting on September 20, US Federal Reserve's rate review, progress of monsoon, global cues, macroeconomic data, the movement of Rupee against the Dollar, FIIs flow, and crude oil price movement will dictate the trend on the bourses next week.

Nifty Fut. Vs. Pcr



Sectoral Activity

- Last week, Realty, Textile, FMCG, Oil & Gas, Capital Goods, and Power stocks saw Open Interest addition. Top names included DLF, SRF, RAYMOND, TATAGLOBAL, UBL, BPCL, GAIL, SIEMENS, BHEL, CESC, and TORNTPOWER.
- 2. **Finance, Infrastructure, Metals,** and **Fertilisers** sector saw Open Interest unwinding on the back of short covering in the stocks.
- 3. In the **Banking** space, **AXISBANK**, **INDUSINDBK**, **YESBANK**, **FEDERALBNK**, and **ICICIBANK** saw long build-up while short covering was seen in **CANBK**, **BANKBARODA**, **KOTAKBANK**, **UNIONBANK**, **HDFCBANK**, and **SBIN**.
- This week, some buying can be seen in MFSL, HDFCBANK, BATAINDIA, AXISBANK, and SRF while selling pressure can be seen in ICICIPRULI and UBL.
- 5. From sector space, **Fertilisers, Cement, Finance, FMCG, Banking,** and **Automobile** stocks are likely to remain in focus in the forthcoming week.

16-09-2019



Stocks to Watch Out (Weekly)

Long Build-up				
Symbol	Price	OI Change	Price Change	
CESC	827.40	55%	5%	
INDIGO	1,723.30	27%	4%	
BPCL	409.65	25%	8%	
SIEMENS	1,250.55	20%	5%	

Short Build-up				
Symbol	Price	OI Change	Price Change	
APOLLOHOSP	1,459.25	66%	-2%	
UBL	1,281.75	23%	-2%	
HEXAWARE	377.35	19%	-3%	
GLENMARK	368.20	17%	-6%	

Long Unwinding				
Symbol	Price	OI Change	Price Change	
NTPC	124.55	-6%	-2%	
OFSS	2,947.30	-6%	-3%	
WIPRO	246.00	-4%	-3%	
NIITTECH	1,414.90	-2%	-2%	

Short covering				
Symbol	Price	OI Change	Price Change	
MCX	948.30	-26%	9%	
RELINFRA	40.25	-19%	6%	
ENGINERSIN	112.60	-18%	4%	
SHREECEM	18,864.70	-15%	5%	

Weekly Recommendation

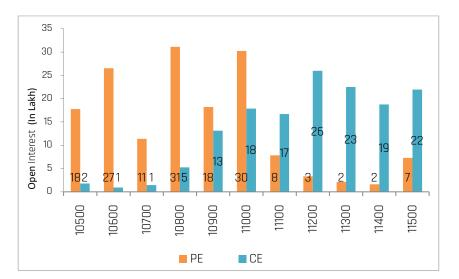
MFSL (409.05) - The stock has seen Open Interest addition of 22.16% along with positive price action indicating long build-up. The stock can be bought in the range of 400-402 with a stop loss of 388 on closing basis for a target of 420.

Target: 420 Stop Loss: 388

UBL (1281.75) - The stock has seen Open Interest addition of 22.69% along with negative price action indicating short build-up. The stock can be sold in the range of 1285-1295 with a stop loss of 1310 on closing basis for a target of 1255.

Target: 1255 Stop Loss: 1310

Nifty Options Snapshot



From the OI Concentration (26-Sep Series), maximum addition of Open Interest on the call options front exists at the strike prices of 11200 and 11300 (with nearly 25.95 lacs and 22.51 lacs shares outstanding respectively). This indicates these levels would act as the resistance zone on the upside. On the Put options front, maximum addition of Open Interest is at the strike prices of 11000 and 10800 (with nearly 30.22 lacs and 31.11 lacs shares outstanding respectively), indicating a stronger support zone on the downside.



16-09-2019

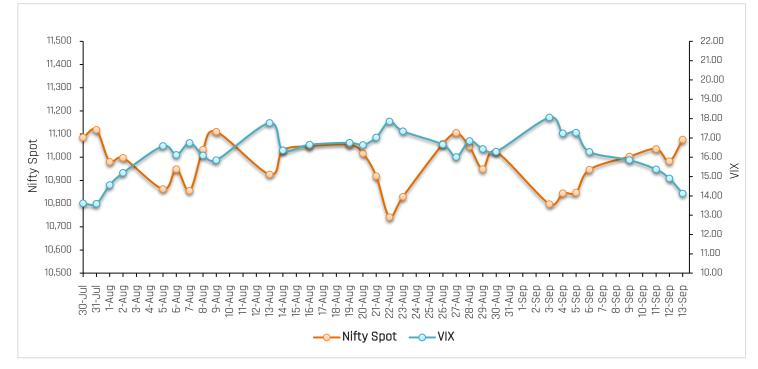
FII Stats (5 Days Trend)

(Rs. Cr.)	13-Sep	12-Sep	11-Sep	09-Sep	06-Sep
INDEX FUTURES	300	-1006	41	221	309
INDEX OPTIONS	1180	5169	789	2074	1401
STOCK FUTURES	127	-200	498	-53	-375
STOCK OPTIONS	4	-13	-39	-68	114

FII Open Interest Activity (Long& Short Ratio)

Date	Index Fut: Long/Short	Index Option: Long /Short	Index put: long /Short	Stock Fut Long/Short
5-Sep	0.22	1.51	2.49	1.70
6-Sep	0.27	1.52	2.52	1.67
9-Sep	0.29	1.82	2.47	1.67
11-Sep	0.33	1.76	2.52	1.71
12-Sep	0.31	1.58	2.68	1.69
13-Sep	0.36	1.70	2.57	1.68





Observation: Any rise in India Vix this week would lead to either side movement in the index. As per the above chart, India Vix has strong support at around 13.00 and resistance stands at 16.00.

Weekly Advance Decline Ratio (Nifty Stocks)

Advances	33
Declines	13
Unchanged	04

16-09-2019



ACMIIL Retail Research Products

Informational Products	Recommendation Products	
Morning Notes	Momentum calls	
Equi-Tea	Smart Delivery trades	
Market Watch	Positional technical calls	
Investor First	Investment ideas	
Preview	Master trades High & Medium Risk	
Market Pulse	Techno Funda	
RBI Monitory Policy	Equity SIP	
Budget Report	Mutual fund model portfolios	
Weekly Derivatives Synopsis	Portfolio Doctor	
Rollover Snapshot		
Rollover Analysis (Monthly)		
For More Information on Retail Research Products please visit http://www.investmentz.com/research-report/		

Retail Research Desk:

Akhil Rathi	D: 91 22 2858 3210
Hrishikesh Yedve	D: 91 22 2858 3207
Neeraj Sharma	D: 91 22 2858 3208
Rohan Gawale	D: 91 22 2858 3213
Vrinda Aditya	D: 91 22 2858 3209
Karan Desai	D: 91 22 2858 3221

Email: retailresearch@acm.co.in

Research Analyst Registration Number: INH000002483 CIN: U65990MH1993PLC075388 An ISO 9001:2015 Certified Company

Follow us on:





Disclaimer:

Information pertaining to Asit C. Mehta Investment Interrmediates Limited (ACMIIL):

ACMIIL is a SEBI registered Stock Broker, Merchant Banker and Depository Participant. It is also an AMFI registered Mutual Fund Distributor. It does not have any disciplinary history. Its associate/group companies are Asit C. Mehta Commodity Services Limited, Asit C. Mehta Realty Services Pvt. Ltd, Asit C. Mehta Forex Pvt. Ltd, Nucleus IT Enabled Services, Asit C. Mehta Financial Services Limited (all providing services other than stock broking and Merchant banking). **Disclosures**

ACMIIL/its associates and its Research analysts have no financial interest in the companies covered on the report. ACMIIL/its associates and Research analysts did not have actual/beneficial ownership of one per cent or more in the companies being covered at the end of month immediately preceding the date of publication of the research report. ACMIIL/its associates or Research analysts have no material conflict of interest, have not received any compensation/benefits for any reason (including investment banking/merchant banking or brokerage services) from either the companies

covered neither are/nor were a client during the 12 months preceding the date of the research concerned/third parties with respect to the companies covered in the past 12 months. ACMIIL/its associates and research analysts have neither managed or co-managed any public offering of securities of the companies covered nor engaged in market making activity for the companies being covered. Further, the companies report. Further, the research analyst/s covering the companies covered herein have not served as an officer/director or employee of the companies being covered

This report is based on information that we consider reliable, but we do not represent that it is accurate or complete and it should not be relied upon such. ACMIIL or any of its affiliates or employees shall not be in any way responsible for any loss or damage that may arise to any person from any inadvertent error in the information contained in the report. To enhance transparency we have incorporated a Disclosure of Interest Statement in this document. This Follow us on: should however not be treated as endorsement of the views expressed in the report.