05-Aug-23

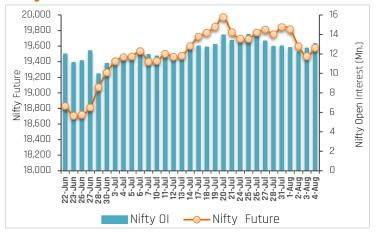


05 / tug 25			
PARTICULARS	Last Closing	Previous Week	% Change
NIFTY SPOT	19517	19646	-0.66
NIFTY FUTURES	19576	19752	-0.89
BANKNIFTY SPOT	44880	45468	-1.29
BANKNIFTY FUTURES	45002	45699	-1.53
NIFTY PCR	1.04	0.82	26.83
NIFTY PCR-VOL	0,96	0.92	4.35
NIFTY OI(In Mn)	13.05	12.77	2.19
BANKNIFTY OI(In Mn)	2.01	2.01	0.05
INDIA VIX	10.57	10.14	4.24
NIFTY BASIS POINTS	59.25	105.75	-43.97

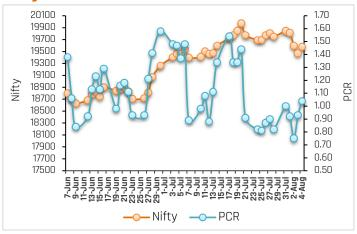
Index Outlook

Domestic equity benchmark indices edged lower last week, extending losses for the second week in a row. The downgrade of the US credit rating by Fitch has weighed on investor sentiment, leading to declines in the stock market. Finally, Nifty Future settled the week on negative note at 19576 down by 0.89% (WoW) with addition in open interest of 2.19% (WoW) indicating neutral bias for short term. The volatility index, India VIX shoots up by 4.24% and closed at 10.57 levels. We expect volatility will remain continue due to global cues, and Q1FY24 earnings. Another derivatives indicator, Nifty Put-Call ratio currently stands at 1.04 (WoW). Technically, On a weekly scale, the index is still holding above the ascending triangle pattern breakout. According to this pattern, the index could test 21,000-22,000 levels as long as it holds the support of 16,800. The immediate support for the index is placed close to 19,300-19,350. If the index sustains below that, then it could retrace back towards the major breakout point of 19,000-18,900. For the short term, 19,300 and 18,900 will serve as support levels, whereas 20,000 and 20,500 will serve as resistance levels. Going forward, the Rupee movement against the Dollar, bond yields movement, macroeconomic data, Fii's flow, progress of monsoon, RBI policy, geopolitical worries, Q1FY24 earnings, and crude oil price movement will dictate the trend on the bourses next week.

Nifty OI Trend



Nifty FutVsPcr



26 24 Sectors 22 20 18 Open Interest% 9 8 0 5 4 91 4 2 0 -2 -4 Goods Realty nfrastructure Automobile Power Index Media inance **3anking** Chemicals echnology Capital Index= Avg of Nifty+Banknifty

Sectoral Activity

- Last week, Realty, Oil&Gas, Capital Goods, Infrastructure and Metals sectors saw open interest addition. Top names included, DELTACORP, GODREJPROP, MGL, RELIANCE, ASTRAL, CUMMINSIND, INDIGO, CONCOR, VEDL and NATIONALUM.
- 2. **Technology and Chemicals** sectors witnessed open interest unwinding due to short covering in stocks.
- In the Banking space, SBIN, RBLBANK, KOTAKBANK, CANBK and BANKBARODA witnessed short build-up, whereas short covering seen in AXISBANK, INDUSINDBK, and IDFCFIRSTB.
- 4. This week, some buying can be seen in **BERGEPAINT, CONCOR, BATAINDIA, COALINDIA, INFY, IPCALAB, EXIDEIND** and **PIIND**while selling pressure can be seen in **ABCAPITAL, MFSL, and LATEH**
- From sector space, Realty, Oil&Gas, Finance, Banking, Technology, Pharma, Capital Goods, FMCG, and Power stocks are likely to remain in focus in the forthcoming week.



Stocks to Watch Out (Weekly)



Long Unwinding			
Symbol	Price	OI Change	Price Change
COLPAL	2,010.00	-15%	-3%
SYNGENE	816.75	-12%	-2%
TATACOMM	1,698.85	-10%	-5%
ITC	458.15	-6%	-3%

Short Build-up				
Symbol	Price	OI Change	Price Change	
VEDL	242.15	83%	-12%	
DELTACORP	188.05	41%	-5%	
SBIN	577.50	39%	-7%	
CUMMINSIND	1,793.70	36%	-9%	

Short Covering				
Symbol	Price	OI Change	Price Change	
NAVINFLUOR	4,502.50	-31%	5%	
EXIDEIND	258.55	-15%	3%	
HCLTECH	1,150.20	-13%	4%	
IPCALAB	908.50	-11%	5%	

Weekly Recommendation

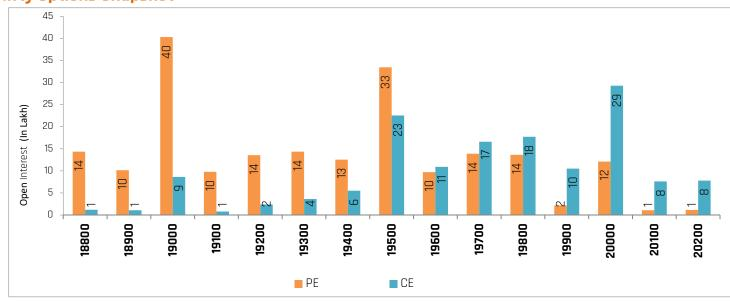
CONCOR (695.05) - The stock has seen open interest addition of 12.49% along with positive price action indicating long build up. The stock can be bought in the range of 688-690 with a stop loss of 675 on closing basis for a target of 705-715.

Target: 715 Stop Loss: 675

PIIND (3715.85) - The stock has seen open interest addition of 7.29% along with positive price action indicating long build up. The stock can be bought in the range of 3680-3690 with a stop loss of 3620 on closing basis for a target of 3760-3800.

Target: 3800 Stop Loss: 3620

Nifty Options Snapshot





05-Aug-23

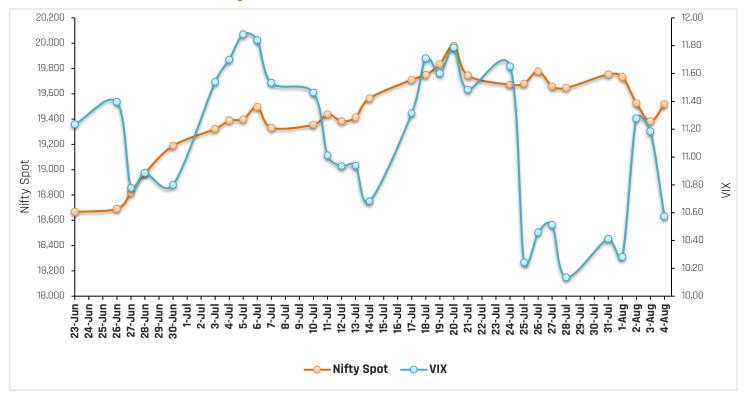
FII Stats (5 Days Trend)

(Rs. Cr.)	04-Aug	03-Aug	02-Aug	01-Aug	31-Jul
INDEX FUTURES	1105	-3442	-860	-45	-731
INDEX OPTIONS	-1909	19587	13048	5122	-10000
STOCK FUTURES	1954	-4624	-2055	-858	-613
STOCK OPTIONS	-314	217	-121	-84	216

FII Open Interest Activity (Long& Short Ratio)

Date	Index Fut: Long/Short	Index Option: Long /Short	Index put: long /Short	Stock Fut Long/Short
28-Jul	1.16	1.33	1.71	1.08
31-Jul	1.06	1.30	1,46	1.07
1-Aug	1.06	1.29	1.50	1.07
2-Aug	0.95	1.29	1.55	1.05
3-Aug	0.67	1.48	2.03	0.99
4-Aug	0.78	1.35	1.54	1.02

NIFTY VS INDIA VIX (Last 30 Days Trend)



Observation: Any rise in India Vix this week would lead to either side movement in the Index. As per the above chart, India Vix has strong support at around 10.00 and resistance stands at 16.00.

Weekly Advance Decline Ratio (Nifty Stocks)

Advances	14
Declines	26
Unchanged	10

05-Aug-23



Technical View

Nifty 04-Aug, Weekly Chart



- ➤ The index began the month of July on a positive note and continued its strong momentum throughout the series. As a result, the index registered a fresh lifetime high of 19,992. However, thereafter, the index witnessed profit booking. Finally, the index settled in the first week of August on a negative note at 19,517.
- On a weekly scale, the index is still holding above the ascending triangle pattern breakout. According to this pattern, the index could test 21,000-22,000 levels as long as it holds the support of 16,800.
- The immediate support for the index is placed close to 19,300-19,350. If the index sustains below that, then it could retrace back towards the major breakout point of 19,000-18,900.
- On a weekly basis, the momentum indicator RSI is above the center point, but it is placed close to the overbought zone. Thus, in the short term, due to overbought conditions, consolidation or profit booking could be possible, but a buy-on-dips strategy needs to be adopted in Nifty for the medium term.
- For the short term, 19,300 and 18,900 will serve as support levels, whereas 20,000 and 20,500 will serve as resistance levels.

BankNifty, 04-Aug, Weekly Chart



- The index started the month on a cautious note but gradually picked up bullish momentum. As a result, the index registered a fresh lifetime high of 46,369 but was unable to sustain above it, leading to profit booking. Finally, the index settled in the first week of August on a negative note at 44,879.
- Technically, the index witnessed a rounding bottom pattern breakout on 29 May, but thereafter, it rallied and then retraced back to the previous breakout point. According to this pattern, the index could test levels of 49,000-50,000 in the medium term.
- The immediate support for the index is placed close to 44,200, where the fresh breakout occurred, and the 21-WEMA is placed near 43,717.
- The momentum indicator RSI on the weekly scale is placed above the center point, but it is on the verge of forming a negative divergence.
- For the short term, 44,200 and 43,700 will act as support points, whereas 46,000 and 46,500 will act as resistance points.

05-Aug-23



ACMIIL Retail Research Products

Informational Products	Recommendation Products
Morning Notes	Momentum calls
Market Watch	Smart Delivery trades
Investor First	Positional technical calls
Preview	Investment ideas
Market Pulse	Master trades High & Medium Risk
RBI Monetary Policy	Techno Funda
Budget Report	Stock Basket
Weekly Derivatives Synopsis	Mutual fund model portfolios
Rollover Snapshot	Portfolio Doctor
Rollover Analysis (Monthly)	

For More Information on Retail Research Products please visit https://www.investmentz.com/research-services



Retail Research Desk:

Email: retailresearch@acm.co.in

Research Analyst Registration Number:

INH000002483

CIN: U65990MH1993PLC075388

Download Investmentz app:



Follow us on:





Information pertaining to Asit C. Mehta Investment Interrmediates Limited (ACMIIL):

ACMIIL is a SEBI registered Stock Broker, Merchant Banker, Portfolio Manager, Research Analyst and Depository Participant. It is also a AMFI registered Mutual Fund Distributor. Its associate/group companies are Asit C. Mehta Commodity Services Limited, Nucleus IT Enabled Services, and Asit C. Mehta Financial Services Limited (all providing services other than stock broking, merchant banking and portfolio management services.).

Disclosures

ACMIIL/its associates and its Research analysts have no financial interest in the companies covered on the report. ACMIIL/its associates and Research analysts did not have actual/beneficial ownership of one per cent or more in the companies being covered at the end of month immediately preceding the date of publication of the research report. ACMIIL/its associates or Research analysts have no material conflict of interest, have not received any compensation/benefits for any reason (including investment banking/merchant banking or brokerage services) from either the companies concerned/third parties with respect to the companies covered in the past 12 months. ACMIIL/its associates and research analysts have neither managed or co-managed any public offering of securities of the companies covered nor engaged in market making activity for the companies being covered. Further, the companies covered neither are/nor were a client during the 12 months preceding the date of the research report. Further, the Research analyst/s covering the companies covered herein have not served as an officer/director or employee of the companies being covered.

Disclaimer:

This report is based on information that we consider reliable, but we do not represent that it is accurate or complete and it should not be relied upon such. ACMIIL or any of its affiliates or employees shall not be in any way responsible for any loss or damage that may arise to any person from any inadvertent error in the information contained in the report. To enhance transparency we have incorporated a Disclosure of Interest Statement in this document. This should however not be treated as endorsement of the views expressed in the report.

You are also requested to refer to the disclaimer (which is deemed to be part and parcel and is applicable to this research report as well):

http://www.investmentz.com/disclaimer