12-08-2019

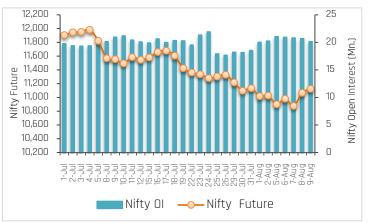


PARTICULARS	Last Closing	Previous Week	% Change
NIFTY SPOT	11110	10997	1.02
NIFTY FUTURES	11123	11024	0.90
BANKNIFTY SPOT	28432	28205	0.80
BANKNIFTY FUTURES	28474	28327	0.52
NIFTY PCR	1.23	1.18	4.24
NIFTY PCR-VOL	0.86	0.80	7.50
NIFTY OI (In Mn)	20.1	20.2	-0.50
BANKNIFTY OI (In Mn)	1.65	1.79	-7.82
INDIA VIX	15.84	15.18	4.35
NIFTY HV	16.79	14.92	12.53
Nifty Basis Points	13.30	26.70	-50.19

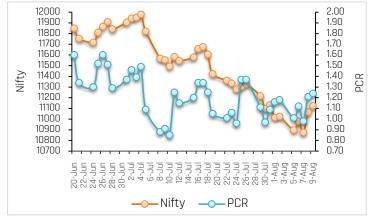
Index Outlook

Derivatives: Last week, the Indian markets began with weakness due to FII outflow, lower growth forecast by RBI, and global uncertainty, but smart recovery was seen in the mid of week on hopes that the government will roll-back the tax surcharge on foreign portfolio investors (FPIs). Finally, Nifty Futures settled above 11100, up 0.90% (WoW) with unwinding in 0I of 0.50% (WoW) indicating short covering. The India VIX closed at 15.84%, up by 4.35% during the week indicating volatility would continue. Nifty Put call ratio currently stands at 1.23, up 4.24% (WoW). Technically, the index has taken support of 100 WEMA and saw strong recovery and tested its 200 DSMA (11160), but could not sustain above it. Thus, if the index holds above 11160, we can witness a further up-move until 11300-11500 levels for the short term. On the lower side, 11000 will act as the psychological support base followed by 10800, which will act as key support point for the short term. On higher side, 11300 and 11500 will act as resistance points. Going forward, the last leg of Q1FY2O earnings, macroeconomic data, progress of monsoon, global geopolitical developments, movement of Rupee against the Dollar, FIIs flow, and crude oil price movement will dictate the trend on the bourses next week.

Nifty OI Trend



Nifty Fut. Vs. Pcr



15 Sectors 10 5 **Jpen Interest** 0 Oil_Gas Metals Realty **Textile** Power Automobile **Fertilisers** Infrastructure **Sement** Finance **Technology** Banking Capital_Goods Telecom -5 -10 Index= Avg of Niftv+Bankniftv+NIftvIT

Sectoral Activity

- Last week, Fertilisers, Infrastructure, Cement, FMCG, Textile, and Finance stocks saw Open Interest addition. Top names included TATACHEM, UPL, ENGINERSIN, NBCC, RAMCOCEM, ULTRACEMCO, BERGEPAINT, UBL, PAGEIND, SRF, DHFL, and ICICIPRULI.
- 2. **Pharma, Media,** and **Automobile** sector saw Open Interest unwinding on the back of short covering in the stocks.
- In the Banking space, YESBANK, SBIN, BANKBARODA, AXISBANK, and RBLBANK saw short build-up while short covering was seen in KOTAKBANK, ICICIBANK, UNIONBANK and HDFCBANK.
- 4. This week, some buying can be seen in KOTAKBANK, MARICO, TATACHEM, APOLLOHOSP, and ICICIBANK while selling pressure can be seen in TORNTPOWER and BANKBARODA.
- 5. From sector space, **Fertilisers, Cement, Pharma, FMCG, Banking,** and **Automobile** stocks are likely to remain in focus in the forthcoming week.







Long Build-up				
Symbol	Price	OI Change	Price Change	
BERGEPAINT	360.6	49%	8%	
BALKRISIND	772.9	32%	9%	
NAVILLU	290.1	19%	4%	
SRF	2,903.4	15%	10%	

Long Unwinding				
Symbol	Price	OI Change	Price Change	
AMARAJABAT	630.2	-17%	-4%	
EQUITAS	108.9	-12%	-5%	
CIPLA	485.4	-10%	-6%	
ARVIND	54.4	-9%	-4%	

Short Build-up				
Symbol	Price	OI Change	Price Change	
TORNTPOWER	289.9	33%	-4%	
CONCOR	477.7	32%	-4%	
NBCC	34.7	30%	-19%	
YESBANK	81.9	27%	-7%	

Short covering				
Symbol	Price	OI Change	Price Change	
MANAPPURAM	123.2	-22%	9%	
APOLLOTYRE	161.9	-19%	8%	
MRF	56,815.4	-15%	5%	
COALINDIA	208.4	-14%	5%	

Weekly Recommendation

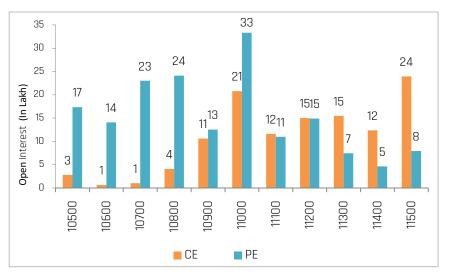
MARICO (393.30) - The stock has seen Open Interest addition of 11.24% along with positive price action indicating long build-up. The stock can be bought in the range of 390-391 with a stop loss of 385 on closing basis for a target of 400-405.

Target: 405 Stop Loss: 385

TORNTPOWER (289.90) - The stock has seen Open Interest addition of 33.08% along with negative price action indicating short build-up. The stock can be sold in the range of 291-293 with a stop loss of 297 on closing basis for a target of 280.

Target: 280 Stop Loss: 297

Nifty Options Snapshot



From the OI Concentration (29-Aug Series), maximum addition of Open Interest on the call options front exists at the strike prices of 11300 and 11500 (with nearly 15.45 lacs and 23.95 lacs shares outstanding respectively). This indicates these levels would act as the resistance zone on the upside. On the Put options front, maximum addition of Open Interest is at the strike prices of 11000 and 10800 (with nearly 33.31 lacs and 24.12 lacs shares outstanding respectively), indicating a stronger support zone on the downside.

12-08-2019



FII Stats (5 Days Trend)

(Rs. Cr.)	09-Aug	08-Aug	07-Aug	05-Aug	04-Aug
INDEX FUTURES	-271	270	-981	-541	-1156
INDEX OPTIONS	1197	3714	986	850	608
STOCK FUTURES	47	363	609	689	1222
STOCK OPTIONS	42	-49	-4	58	-92

FII Open Interest Activity (Long& Short Ratio)

Date	Index Fut: Long/Short	Index Option: Long /Short	Index put: long /Short	Stock Fut Long/Short
2-Aug	0.37	2.01	2.58	1.56
5-Aug	0.38	1.85	2.55	1.58
6-Aug	0.36	1.86	2.52	1.61
7-Aug	0.33	2.00	2.70	1.62
8-Aug	0.34	2.27	2.61	1.63
9-Aug	0.34	2.50	2.45	1.58

NIFTY VS INDIA VIX (Last 30 Days Trend)



Observation: Any rise in India Vix this week would lead to either side movement in the index. As per the above chart, India Vix has strong support at around 13.50 and resistance stands at 17.50.

Weekly Advance Decline Ratio (Nifty Stocks)

Advances	22
Declines	21
Unchanged	07

12-08-2019



ACMIIL Retail Research Products

Informational Products	Recommendation Products
Morning Notes	Momentum calls
Equi-Tea	Smart Delivery trades
Market Watch	Positional technical calls
Investor First	Investment ideas
Preview	Master trades High & Medium Risk
Market Pulse	Techno Funda
RBI Monitory Policy	Equity SIP
Budget Report	Mutual fund model portfolios
Weekly Derivatives Synopsis	Portfolio Doctor
Rollover Snapshot	
Rollover Analysis (Monthly)	

For More Information on Retail Research Products please visit http://www.investmentz.com/research-report/

Retail Research Desk:

 AkhilRathi
 D: 91 22 2858 3210

 HrishikeshYedve
 D: 91 22 2858 3207

 Neeraj Sharma
 D: 91 22 2858 3208

 RohanGawale
 D: 91 22 2858 3213

 VrindaAditya
 D: 91 22 2858 3209

 Karan Desai
 D: 91 22 2858 3221

Email: retailresearch@acm.co.in

Research Analyst Registration Number:

INH000002483

CIN: U65990MH1993PLC075388

An ISO 9001:2015 Certified Company

Follow us on:





Information pertaining to Asit C. Mehta Investment Interrmediates Limited (ACMIIL):

ACMIIL is a SEBI registered Stock Broker, Merchant Banker and Depository Participant. It is also an AMFI registered Mutual Fund Distributor. It does not have any disciplinary history. Its associate/group companies are Asit C. Mehta Commodity Services Limited, Asit C. Mehta Realty Services Pvt. Ltd, Asit C. Mehta Forex Pvt. Ltd, Nucleus IT Enabled Services, Asit C. Mehta Financial Services Limited (all providing services other than stock broking and Merchant banking).

Disclosures

ACMIIL/its associates and its Research analysts have no financial interest in the companies covered on the report. ACMIIL/its associates and Research analysts did not have actual/beneficial ownership of one per cent or more in the companies being covered at the end of month immediately preceding the date of publication of the research report. ACMIIL/its associates or Research analysts have no material conflict of interest, have not received any compensation/benefits for any reason (including investment banking/merchant banking or brokerage services) from either the companies

covered neither are/nor were a client during the 12 months preceding the date of the research concerned/third parties with respect to the companies covered in the past 12 months. ACMIIL/its associates and research analysts have neither managed or co-managed any public offering of securities of the companies covered nor engaged in market making activity for the companies being covered. Further, the companies report. Further, the research analyst/s covering the companies covered herein have not served as an officer/director or employee of the companies being covered

Disclaimer:

This report is based on information that we consider reliable, but we do not represent that it is accurate or complete and it should not be relied upon such. ACMIIL or any of its affiliates or employees shall not be in any way responsible for any loss or damage that may arise to any person from any inadvertent error in the information contained in the report. To enhance transparency, we have incorporated a Disclosure of Interest Statement in this document. This Follow us on: should however not be treated as endorsement of the views expressed in the report.