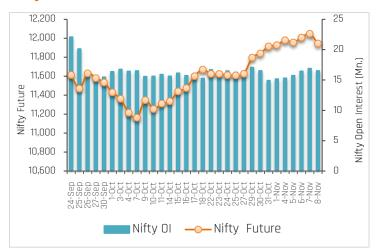
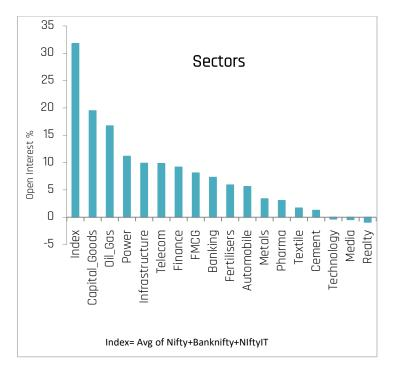
11-11-2019



PARTICULARS	Last Closing	Previous Week	% Change
NIFTY SPOT	11908	11891	0.15
NIFTY FUTURES	11945	11928	0.14
BANKNIFTY SPOT	30749	30331	1.38
BANKNIFTY FUTURES	30759	30374	1.27
NIFTY PCR	1.26	1.41	-10.64
NIFTY PCR-VOL	0.89	1.03	-13.59
NIFTY OI(In Mn)	16.5	15.1	9.27
BANKNIFTY OI(In Mn)	1.73	0.98	76.53
INDIA VIX	15.85	15.73	0.76
NIFTY HV	16.95	18.87	-10.17
Nifty Basis Points	37.20	37.65	-1.20

Nifty OI Trend

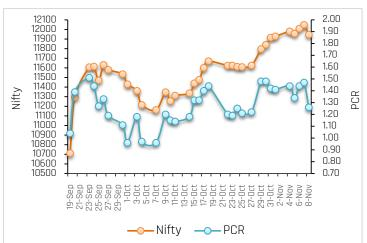




Index Outlook

Last week, the Indian Stock markets remained volatile and ended with small gains due to corporate earnings and signs of progress in US-China trade relations. The sentiment was affected on Friday after Moody's cut India's credit ratings outlook to negative from stable. Finally, Nifty Futures settled below the psychological 12,000 mark at 11945, up 0.14% (WoW) with addition in OI of 9.27% (WoW) indicating uncertainty for the short term. The India VIX closed at 15.73%, up 0.76% during the week, and is expected to remain volatile. Nifty Put call ratio currently stands at 1.26, down 10.64% (WoW). Technically, last week, the index has seen consolidation in a narrow range after a strong rally. The index is facing strong resistance around 12000-12050. Sustaining above 12050 will lead to the next round of up-move. On the lower side, a recent breakout point of 11700 will act as the primary support and followed by 11500. On the higher side, 12050 will act as the major hurdle followed by 12300. Going forward, macroeconomic data, trend in global markets, Q2FY2O earnings global cues, the movement of Rupee against the Dollar, foreign portfolio investors (FPIs) flow, and crude oil price movement will dictate the trend on the bourses next week.

Nifty Fut. vs. Pcr



Sectoral Activity

- Last week, Capital Goods, Oil & Gas, Power, Infrastructure, Telecom, and Finance stocks saw Open Interest addition. Top names included VOLTAS, BEL, MGL, IGL, TATAPOWER, CESC, NCC, NBCC, INFRATEL, IDEA, MFSL, and CHOLAFIN.
- 2. **Realty** sector saw Open Interest unwinding on the back of short covering in the stocks.
- 3. In the **Banking** space, **YESBANK**, **KOTAKBANK**, **RBLBANK**, **HDFCBANK**, and **ICICIBANK** saw long build-up while short build-up was seen in **CANBK**, **BANKBARODA**, **AXISBANK FEDERALBNK**, **PNB**, and **UNIONBANK**.
- 4. This week, some buying can be seen in **KOTAKBANK**, **ICICIPRULI**, **HDFCBANK**, **COLPAL**, and **JUBLFOOD** while selling pressure can be seen in **ONGC** and **UPL**.
- From sector space, Banking, Capital Goods, FMCG, Technology, Cement, and Metals stocks are likely to remain in focus in the forthcoming week.





Stocks to Watch Out (Weekly)

Long Build-up			
Symbol	Price	OI Change	Price Change
IGL	418.50	80%	6%
MFSL	481.15	70%	19%
COLPAL	1,576.75	55%	3%
INFRATEL	217.20	33%	7%

Long Unwinding				
Symbol	Price	OI Change	Price Change	
BANKINDIA	66.05	-19%	-4%	
AMARAJABAT	654.60	-12%	-5%	
DISHTV	13.70	-10%	-16%	
SUNTV	510.00	-7%	-6%	

Short Build-up				
Symbol	Price	OI Change	Price Change	
APOLLOTYRE	163.60	72%	-13%	
MGL	973.40	43%	-4%	
CHOLAFIN	297.35	40%	-4%	
LUPIN	720.00	34%	-6%	

Short covering				
Symbol	Price	OI Change	Price Change	
INDUSINDBK	1,423.55	-8%	3%	
SRF	3,146.70	-6%	8%	
L&TFH	99.90	-5%	3%	
BIOCON	263.45	-4%	7%	

Weekly Recommendation

COLPAL (1576.75) - The stock has seen Open Interest addition of 54.56% along with positive price action indicating long build-up. The stock can be bought in the range of 1570-1575 with a stop loss of 1555 on closing basis for a target of 1620.

Target: 1620 Stop Loss: 1555

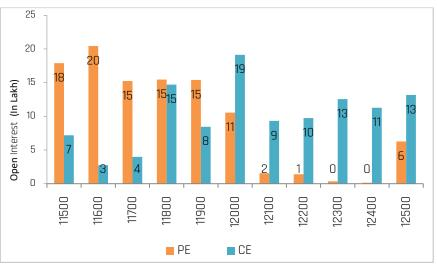
KOTAKBANK (1598.45) - The stock has seen Open Interest addition of 18.37% along with positive price action indicating long build-up. The stock can be bought in the range of 1585-1590 with a stop loss of 1560 on closing basis for a target of 1650.

Target: 1650 Stop Loss: 1560

ONGC (138.70) - The stock has seen Open Interest addition of 11.65% along with negative price action indicating short build up. The stock can be sold in the range of 141-143 with a stop loss of 146 on closing basis for a target of 134.

Target: 134 Stop Loss: 146

Nifty Options Snapshot



From the OI Concentration (28-Nov Series), maximum addition of Open Interest on the call options front exists at the strike prices of 11800 and 12000 (with nearly 14.71 lacs and 19.13 lacs shares outstanding respectively). This indicates 12000 levels would act as the resistance zone on the upside. On the Put options front, maximum addition of Open Interest is at the strike prices of 11600 and 11500 (with nearly 20.43 lacs and 17.88 lacs shares outstanding respectively), indicating a stronger support zone on the downside.

11-11-2019



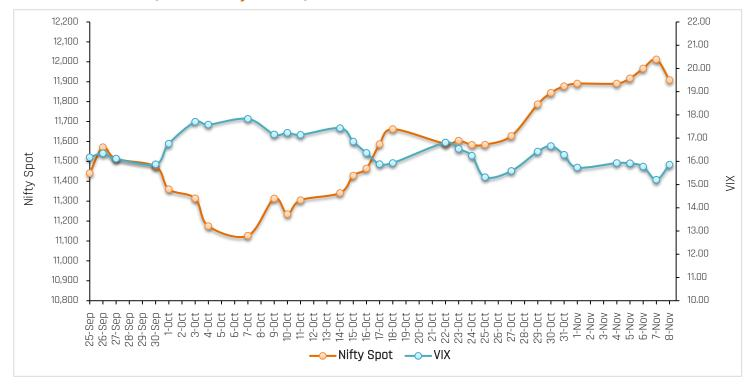
FII Stats (5 Days Trend)

(Rs. Cr.)	08-Nov	07-Nov	06-Nov	05-Nov	04-Nov
INDEX FUTURES	-250	328	296	-114	199
INDEX OPTIONS	1477	2105	623	-392	1087
STOCK FUTURES	172	190	-947	-23	-271
STOCK OPTIONS	-2	12	-20	18	26

FII Open Interest Activity (Long& Short Ratio)

Date	Index Fut: Long/Short	Index Option: Long /Short	Index put: long /Short	Stock Fut Long/Short
1-Nov	0.81	3.16	2.16	1.93
4-Nov	0.80	3.05	2.12	1.90
5-Nov	0.78	2.76	2.04	1.89
6-Nov	0.82	2.91	1.97	1.85
7-Nov	0.85	2.99	2.02	1.85
8-Nov	0.82	3.02	2.03	1.81

NIFTY VS INDIA VIX (Last 30 Days Trend)



Observation: Any rise in India Vix this week would lead to either side movement in the index. As per the above chart, India Vix has strong support at around 14.00 and resistance stands at 17.00.

Weekly Advance Decline Ratio (Nifty Stocks)

Advances	18
Declines	27
Unchanged	05

11-11-2019



ACMIII Retail Research Products

Informational Products	Recommendation Products	
Morning Notes	Momentum calls	
Equi-Tea	Smart Delivery trades	
Market Watch	Positional technical calls	
Investor First	Investment ideas	
Preview	Master trades High & Medium Risk	
Market Pulse	Techno Funda	
RBI Monitory Policy	Equity SIP	
Budget Report	Mutual fund model portfolios	
Weekly Derivatives Synopsis	Portfolio Doctor	
Rollover Snapshot		
Rollover Analysis (Monthly)		

For More Information on Retail Research Products please visit http://www.investmentz.com/research-report/

Retail Research Desk:

Akhil Rathi D: 91 22 2858 3210 Hrishikesh Yedve D: 91 22 2858 3207 Neeraj Sharma D: 91 22 2858 3208 Rohan Gawale D: 91 22 2858 3213 Vrinda Aditya D: 91 22 2858 3209 Karan Desai D: 91 22 2858 3221

Email: retailresearch@acm.co.in

Research Analyst Registration Number:

INH000002483

CIN: U65990MH1993PLC075388

An ISO 9001:2015 Certified Company

Follow us on:













Information pertaining to Asit C. Mehta Investment Interrmediates Limited (ACMIIL):

ACMIIL is a SEBI registered Stock Broker, Merchant Banker and Depository Participant. It is also an AMFI registered Mutual Fund Distributor. It does not have any disciplinary history. Its associate/group companies are Asit C. Mehta Commodity Services Limited, Asit C. Mehta Realty Services Pvt. Ltd, Asit C. Mehta Forex Pvt. Ltd, Nucleus IT Enabled Services, Asit C. Mehta Financial Services Limited (all providing services other than stock broking and Merchant banking).

ACMIIL/its associates and its Research analysts have no financial interest in the companies covered on the report. ACMIIL/its associates and Research analysts did not have actual/beneficial ownership of one per cent or more in the companies being covered at the end of month immediately preceding the date of publication of the research report. ACMIIL/its associates or Research analysts have no material conflict of interest, have not received any compensation/benefits for any reason (including investment banking/merchant banking or brokerage services) from either the companies

covered neither are/nor were a client during the 12 months preceding the date of the research concerned/third parties with respect to the companies covered in the past 12 months. ACMIIL/its associates and research analysts have neither managed or co-managed any public offering of securities of the companies covered nor engaged in market making activity for the companies being covered. Further, the companies report. Further, the research analyst/s covering the companies covered herein have not served as an officer/director or employee of the companies being covered

Disclaimer:

This report is based on information that we consider reliable, but we do not represent that it is accurate or complete and it should not be relied upon such. ACMIIL or any of its affiliates or employees shall not be in any way responsible for any loss or damage that may arise to any person from any inadvertent error in the information contained in the report. To enhance transparency we have incorporated a Disclosure of Interest Statement in this document. This Follow us on: should however not be treated as endorsement of the views expressed in the report.