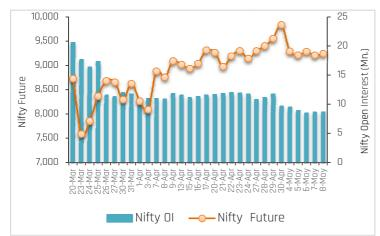
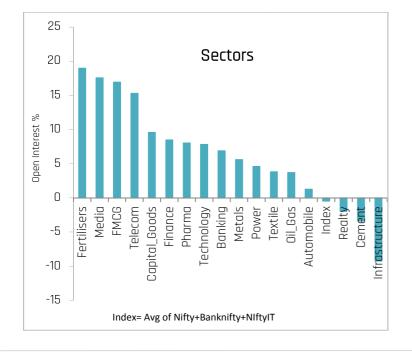


11-05-2020

PARTICULARS	Last Closing	Previous Week	% Change
NIFTY SPOT	9252	9860	-6.17
NIFTY FUTURES	9237	9831	-6.04
BANKNIFTY SPOT	19353	21535	-10.13
BANKNIFTY FUTURES	19285	21431	-10.02
NIFTY PCR	1.32	1.89	-30.16
NIFTY PCR-VOL	0.89	1.07	-16.82
NIFTY OI(In Mn)	8.66	9.60	-9.79
BANKNIFTY OI(In Mn)	1.44	1.00	44.00
INDIA VIX	38.41	33.99	13.00
Nifty Basis Points	-14.85	-29.05	14.20 Points

Nifty OI Trend

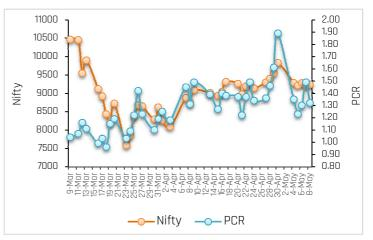




Index Outlook

Last week, Indian domestic market dropped sharply with volatility due to rapidly rising new number of COVID-19 infections, worries over economic growth owing to extension of the nationwide lockdown for another two-weeks and weak global cues. Finally, the Nifty futures settled on negative note at 9237, down 6.04% (WoW) with unwinding in open interest of 9.79% (WoW) indicating profit booking. The India VIX shoot-up sharply by 13.00% and closed at 38.41% during the week, which indicating higher volatility going ahead. Nifty Put call ratio currently stands at 1.32, down 30.16% (WoW). Technically, the Index starts the week with a big gap down resulting formation of a bearish island reversal pattern. Moreover, the index has witnessed a short term trend line breakdown. However, the index has managed to hold the short term support of 9000 levels. If the index sustains below 9000 levels, then weakness till 8800-8500 can be possible. On the higher side, 9500 will act as a primary hurdle whereas 10000 will act as strong resistance for the short term. Going forward, count of coronavirus, any stimulus package by government, Indian Rupee movement against the dollar, Fiis flow, Q4FY20 earnings, global cues, and crude oil price movement will dictate the trend on the bourses next week

Nifty FutVsPcr



Sectoral Activity

- Last week, Fertilisers, Media, FMCG, Telecom, Capital Goods, and Finance, stocks saw Open Interest addition. Top names included TATACHEM, UPL, PVR, SUNTV, HINDUNILVR, UBL, IDEA, INFRATEL, BEL, VOLTAS, CHOLAFIN and SRTRANSFIN.
- Infrastructure, Cement and Realty sectors saw open Interest unwinding on the back of profit booking in the stocks.
- 3. In the **Banking** space, **RBLBANK**, **AXISBANK**, **INDUSINDBK**, **KOTAKBANK**, **HDFCBANK**, **BANKBARODA** and **IDFCFIRSTB** saw short build-up while long unwinding seen in **CANBK**.
- 4. This week, some buying can be seen in HDFCLIFE, AUROPHARMA, M&M, TORNTPHARM, and NIITTECH, while selling pressure can be seen in ADANIPORTS and JUBLFOOD.
- 5. From sector space, **Banking**, **Media**, **Pharma**, **FMCG**, **Infrastructure**, **and Cement**, stocks are likely to remain in focus in the forthcoming week.

11-05-2020

Stocks to Watch Out (Weekly)

Long Build-up				
Symbol	Price	OI Change	Price Change	
NIITTECH	1,387.55	49%	17%	
HDFCLIFE	520.95	18%	4%	
TORNTPHARM	2,437.95	13%	4%	
MARICO	300.65	10%	5%	

Short Build-up				
Symbol	Price	OI Change	Price Change	
HINDUNILVR	2,065.65	76%	-6%	
ASHOKLEY	45.25	53%	-14%	
UBL	889.35	47%	-6%	
TORNTPOWER	302.40	44%	-9%	

Long Unwinding				
Symbol	Price	OI Change	Price Change	
EQUITAS	48.90	-22%	-5%	
CUMMINSIND	357.80	-21%	-5%	
ACC	1,142.85	-17%	-3%	
RAMCOCEM	518.10	-13%	-7%	

Short covering				
Symbol	Price	OI Change	Price Change	
GMRINFRA	17.45	-11%	1%	
M&M	385.45	-10%	5%	
ESCORTS	740.40	-9%	3%	
RELIANCE	1,556.70	-6%	6%	

Weekly Recommendation

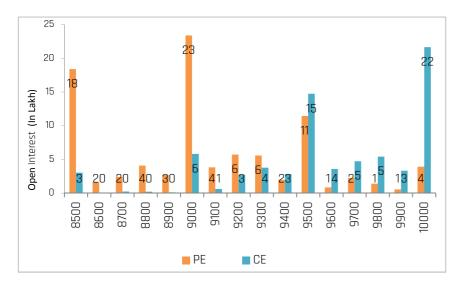
AUROPHARMA (653.80) -The stock has seen Open Interest addition of 8.85% along with positive price action indicating long buildup. The stock can be bought in the range of 638-642 with a stop loss of 615 on closing basis for a target of 680-690.

Target: 690 Stop Loss: 615

ADANIPORTS (285.60)- The stock has seen Open Interest addition of 18.92% along with negative price action indicating short buildup. The stock can be sold in the range of 288-290 with a stop loss of 301 on closing basis for a target of 260.

Target: 260 Stop Loss: 301

Nifty Options Snapshot



From the OI Concentration (28-May Series), addition of open interest on the call options front exists at the strike prices of 9500 and 10000 (with nearly 14.74 lacs and 21.64 lacs shares outstanding). This indicates that this level would act as the resistance zone on the upside. On the Put options front, addition of open interest is at the strike prices of 9000 and 8500 (with nearly 23.89 lacs and 18.39 lacs shares outstanding respectively), indicating 9000 stronger support zone on the downside.





11-05-2020

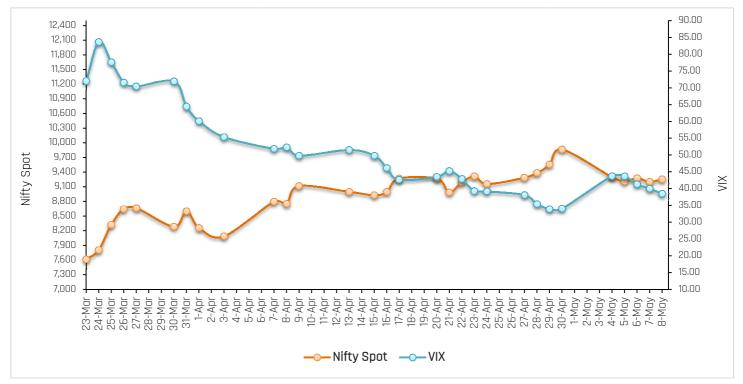
FII Stats (5 Days Trend)

(Rs. Cr.)	08-May	07-May	06-May	05-May	04-May
INDEX FUTURES	329	-1628	511	179	-1606
INDEX OPTIONS	569	1493	449	-581	708
STOCK FUTURES	-1530	-2977	236	-175	-1386
STOCK OPTIONS	17	4	-4	18	-52

FII Open Interest Activity (Long & Short Ratio)

Date	Index Fut: Long/Short	Index Option: Long /Short	Index put: long /Short	Stock Fut Long/Short
30-Apr	1.81	1.40	1.59	2.35
4-May	1.24	1.24	1.77	2.22
5-May	1.28	1.15	1.67	2.18
6-May	1.54	1.27	1.56	2,17
7-May	0.99	1.34	1.82	1.98
8-May	1.06	1.37	1.78	1.87

NIFTY VS INDIA VIX (Last 30 Days Trend)



Observation: Any rise in India Vix this week would lead to either side movement in the Index. As per the above chart, India Vix has strong support at around 30.00 and resistance stands at 45.00.

Weekly Advance Decline Ratio (Nifty Stocks)

Advances	06
Declines	43
Unchanged	01





ACMIIL Retail Research Products

Informational Products	Recommendation Products	
Morning Notes	Momentum calls	
Equi-Tea	Smart Delivery trades	
Market Watch	Positional technical calls	
Investor First	Investment ideas	
Preview	Master trades High & Medium Risk	
Market Pulse	Techno Funda	
RBI Monitory Policy	Equity SIP	
Budget Report	Mutual fund model portfolios	
Weekly Derivatives Synopsis	Portfolio Doctor	
Rollover Snapshot		
Rollover Analysis (Monthly)		
For More Information on Retail Research Products please visit		
http://www.investmentz.com/research-report/		

Retail Research Desk:

Email: retailresearch@acm.co.in

Research Analyst Registration Number: INH000002483 CIN: U65990MH1993PLC075388 An ISO 9001:2015 Certified Company

Follow us on:





Information pertaining to Asit C. Mehta Investment Interrmediates Limited (ACMIIL):

ACMIIL is a SEBI registered Stock Broker, Merchant Banker and Depository Participant. It is also an AMFI registered Mutual Fund Distributor. It does not have any disciplinary history. Its associate/group companies are Asit C. Mehta Commodity Services Limited, Asit C. Mehta Realty Services Pvt. Ltd, Asit C. Mehta Forex Pvt. Ltd, Nucleus IT Enabled Services , Asit C. Mehta Financial Services Limited (all providing services other than stock broking and Merchant banking).

Disclosures

ACMIIL/its associates and its Research analysts have no financial interest in the companies covered on the report. ACMIIL/its associates and Research analysts did not have actual/beneficial ownership of one per cent or more in the companies being covered at the end of month immediately preceding the date of publication of the research report. ACMIIL/its associates or Research analysts have no material conflict of interest, have not received any compensation/benefits for any reason (including investment banking/merchant banking or brokerage services) from either the companies

covered neither are/nor were a client during the 12 months preceding the date of the research concerned/third parties with respect to the companies covered in the past 12 months. ACMIIL/its associates and research analysts have neither managed or co-managed any public offering of securities of the companies covered nor engaged in market making activity for the companies being covered. Further, the companies report. Further, the research analyst/s covering the companies covered herein have not served as an officer/director or employee of the companies being covered

Disclaimer:

This report is based on information that we consider reliable, but we do not represent that it is accurate or complete and it should not be relied upon such. ACMIIL or any of its affiliates or employees shall not be in any way responsible for any loss or damage that may arise to any person from any inadvertent error in the information contained in the report. To enhance transparency we have incorporated a Disclosure of Interest Statement in this document. This Follow us on: should however not be treated as endorsement of the views expressed in the report.