08-07-2019

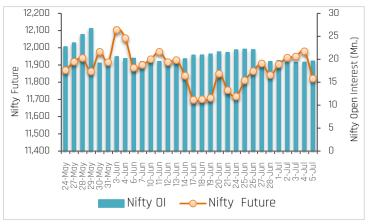


PARTICULARS	Last Closing	Previous Week	% Change
NIFTY SPOT	11811	11789	0.19
NIFTY FUTURES	11821	11842	-0.17
BANKNIFTY SPOT	31476	31105	1.19
BANKNIFTY FUTURES	31503	31267	0.75
NIFTY PCR	1.09	1.29	-15.50
NIFTY PCR-VOL	0.70	0.92	-23.91
NIFTY OI(In Mn)	19.6	19.5	0.31
BANKNIFTY OI(In Mn)	1.96	1.71	14.62
INDIA VIX	13.06	14.95	-12.64
NIFTY HV	14.88	15.50	-4.00
Nifty Basis Points	9.80	52.65	-81.39

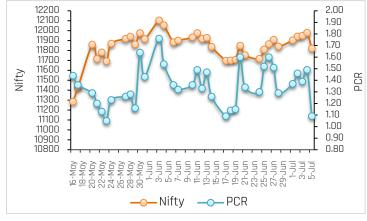
Index Outlook

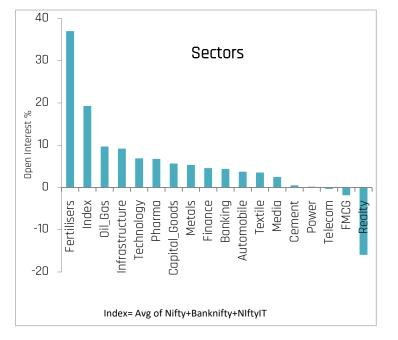
Derivatives: Last week, the India market started off on a rising note due to some favourable developments with respect to US-China trade war. On Friday, the markets saw a sharp sell-off after the Budget proposal to raise public shareholding, which fanned liquidity fears. Finally, Nifty Futures settled flat-to-negative at 11821, down 0.17% (WoW) with addition in OI of 0.31% (WoW) indicating uncertainty for the short term. The India VIX fell sharply by 12.64% during the week indicating low volatility in the market. Nifty Put call ratio currently stands at 1.09, down 15.50% (WoW). Technically, the index on weekly scale has formed a **shooting star candle stick** pattern. On daily scale, it has formed a bearish engulfing pattern, which has wiped out gains of the last three days indicating weakness. Thus, the index will find strong resistance around 11950-12000, which will be negated if Nifty manages to close above 12000. On the lower side, 11650 and 11500 will act as strong support for the index in the short term. The index has broken its short-term 20DEMA support (11830) indicating short-term weakness. Thus, for the short term, sell-on-bounce strategy needs to be adopted. Going forward, Q1FY2O earnings, macroeconomic data, progress of monsoon, global geopolitical developments, the movement of Rupee against the dollar, FIIs flow, and crude oil price movement will dictate the trend on the bourses next week.

Nifty OI Trend



Nifty Fut. Vs. Pcr





Sectoral Activity

- Last week, Fertilisers, Oil & Gas, Infrastructure, Technology, Pharma, and Capital Goods stocks saw Open Interest addition. Top names included UPL, TATACHEM, IGL, BPCL, NBCC, ENGINERSIN, NIITTECH, TECHM, TORNTPHARM, STAR VOLTAS, and BEL.
- 2. **Realty** and **FMCG** sectors saw Open Interest unwinding on the back of profit-booking in the stocks.
- In the Banking space, RBLBANK, INDUSINDBK, KOTAKBANK, IDBI, PNB, and CANBK saw long build-up while short covering was seen in BANKBARODA, BANKINDIA, and UNIONBANK.
- 4. This week, some buying can be seen in KOTAKBANK, RBLBANK, MARICO, M&MFIN, and COLPAL while selling pressure can be seen in VEDANTA, STAR, and VOLTAS.
- From sector space, Fertilisers, FMCG, Finance, Technology, Infrastructure, Banking, and Automobile stocks are likely to remain in focus in the forthcoming week.





Stocks to Watch Out (Weekly)

Long Build-up			
Symbol	Price	OI Change	Price Change
MFSL	418.05	26%	2%
UPL	668.65	15%	6%
INDUSINDBK	1,526.65	12%	8%
IBULHSGFIN	731.25	8%	20%

Long Unwinding				
Symbol	Price	OI Change	Price Change	
CESC	771.60	-12%	-2%	
ONGC	161.40	-10%	-4%	
ADANIPORTS	404.30	-5%	-2%	
HINDZINC	234.90	-4%	-4%	

Short Build-up				
Symbol	Price	OI Change	Price Change	
IGL	298.70	55%	-6%	
STAR	374.90	50%	-5%	
RELCAPITAL	52.10	36%	-8%	
BPCL	371.25	24%	-6%	

Short covering			
Symbol	Price	OI Change	Price Change
DHFL	70.75	-18%	13%
BANKBARODA	130.55	-18%	7%
COLPAL	1,179.20	-16%	4%
UBL	1,382.25	-10%	2%

Weekly Recommendation

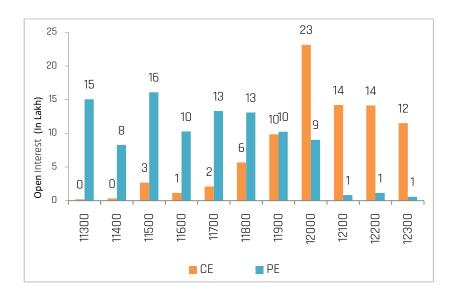
KOTAKBANK (1518.95) - The stock has seen Open Interest addition of 13% along with positive price action indicating long build-up. The stock can be bought in the range of 1500-1510 with a stop loss of 1480 on closing basis for a target of 1550-1560.

Target: 1560 Stop Loss: 1480

VOLTAS (614.8) - The stock has seen Open Interest addition of 16% along with negative price action indicating short build-up. The stock can be sold in the range of 620-630 with a stop loss of 645 on closing basis for a target of 600-590.

Target: 590 Stop Loss: 645

Nifty Options Snapshot



From the OI Concentration (25-July Series), maximum addition of Open Interest on the call options front exists at the strike prices of 12000 and 12100 (with nearly 23.13 lacs and 14.21 lacs shares outstanding respectively). This indicates these levels would act as the resistance zone on the upside. On the Put options front, maximum addition of Open Interest is at the strike prices of 11500 and 11300 (with nearly 16.08 lacs and 15.05 lacs shares outstanding respectively), indicating a stronger support zone on the downside.

08-07-2019



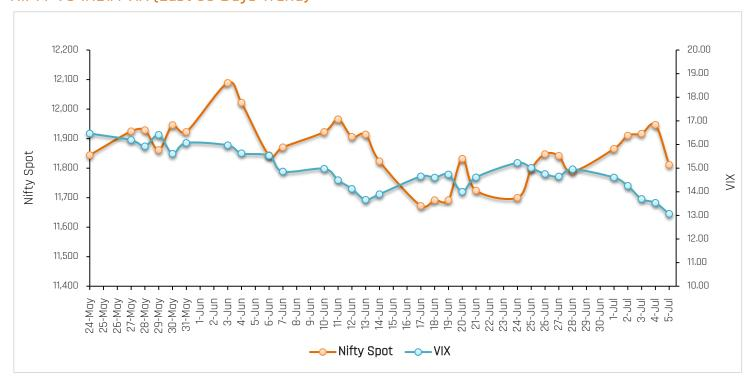
FII Stats (5 Days Trend)

(Rs. Cr.)	05-Jul	04-Jul	03-Jul	02-Jul	01-Jul
INDEX FUTURES	-673	-4	7	-125	447
INDEX OPTIONS	-68	764	-243	550	818
STOCK FUTURES	-67	313	461	359	-325
STOCK OPTIONS	-132	-15	13	42	2

FII Open Interest Activity (Long& Short Ratio)

Date	Index Fut: Long/Short	Index Option: Long /Short	Index put: long /Short	Stock Fut Long/Short
28-Jun	1.53	2.93	2.95	1.58
1-Jul	1.62	3.15	3.07	1.57
2-Jul	1.55	3.31	2.94	1.57
3-Jul	1.56	3.19	2.79	1.58
4-Jul	1.50	4.00	2.19	1.59
5-Jul	1.37	3.17	2.05	1.58

NIFTY VS INDIA VIX (Last 30 Days Trend)



Observation: Any rise in India Vix this week would lead to either side movement in the index. As per the above chart, India Vix has strong support at around 12.00 and resistance stands at 15.00.

Weekly Advance Decline Ratio (Nifty Stocks)

Advances	15
Declines	29
Unchanged	06

08-07-2019



ACMIII Retail Research Products

Informational Products	Recommendation Products
Morning Notes	Momentum calls
Equi-Tea	Smart Delivery trades
Market Watch	Positional technical calls
Investor First	Investment ideas
Preview	Master trades High & Medium Risk
Market Pulse	Techno Funda
RBI Monitory Policy	Equity SIP
Budget Report	Mutual fund model portfolios
Weekly Derivatives Synopsis	Portfolio Doctor
Rollover Snapshot	
Rollover Analysis (Monthly)	

For More Information on Retail Research Products please visit http://www.investmentz.com/research-report/



Retail Research Desk:

Akhil Rathi D: 91 22 2858 3210 Hrishikesh Yedve D: 91 22 2858 3207 Neeraj Sharma D: 91 22 2858 3208 Rohan Gawale D: 91 22 2858 3213 Vrinda Aditya D: 91 22 2858 3209 **Dhiral Shah** D: 91 22 2858 3211

Email: retailresearch@acm.co.in

Research Analyst Registration Number:

INH000002483

CIN: U65990MH1993PLC075388

An ISO 9001:2015 Certified Company

Follow us on:











Information pertaining to Asit C. Mehta Investment Interrmediates Limited (ACMIIL):

ACMIIL is a SEBI registered Stock Broker, Merchant Banker and Depository Participant. It is also an AMFI registered Mutual Fund Distributor. It does not have any disciplinary history. Its associate/group companies are Asit C. Mehta Commodity Services Limited, Asit C. Mehta Realty Services Pvt. Ltd, Asit C. Mehta Forex Pvt. Ltd, Nucleus IT Enabled Services, Asit C. Mehta Financial Services Limited (all providing services other than stock broking and Merchant banking).

ACMIIL/its associates and its Research analysts have no financial interest in the companies covered on the report. ACMIIL/its associates and Research analysts did not have actual/beneficial ownership of one per cent or more in the companies being covered at the end of month immediately preceding the date of publication of the research report. ACMIIL/its associates or Research analysts have no material conflict of interest, have not received any compensation/benefits for any reason (including investment banking/merchant banking or brokerage services) from either the companies

covered neither are/nor were a client during the 12 months preceding the date of the research concerned/third parties with respect to the companies covered in the past 12 months. ACMIIL/its associates and research analysts have neither managed or co-managed any public offering of securities of the companies covered nor engaged in market making activity for the companies being covered. Further, the companies report. Further, the research analyst/s covering the companies covered herein have not served as an officer/director or employee of the companies being covered

Disclaimer:

This report is based on information that we consider reliable, but we do not represent that it is accurate or complete and it should not be relied upon such. ACMIIL or any of its affiliates or employees shall not be in any way responsible for any loss or damage that may arise to any person from any inadvertent error in the information contained in the report. To enhance transparency we have incorporated a Disclosure of Interest Statement in this document. This Follow us on: should however not be treated as endorsement of the views expressed in the report.