06-Dec-21

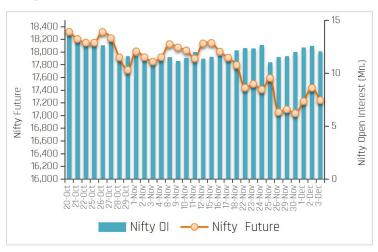


PARTICULARS	Last Closing	Previous Week	% Change
NIFTY SPOT	17197	17026	1.00
NIFTY FUTURES	17239	17052	1.10
BANKNIFTY SPOT	36197	36026	0.48
BANKNIFTY FUTURES	36350	36158	0.53
NIFTY PCR	0,91	0.73	24.66
NIFTY PCR-VOL	0.96	0.91	5.49
NIFTY OI(In Mn)	12.01	11.48	4.62
BANKNIFTY OI(In Mn)	2.62	2.82	-7.09
INDIA VIX	18.46	20.80	-11.25
NIFTY BASIS POINTS	42.30	25.70	64.59

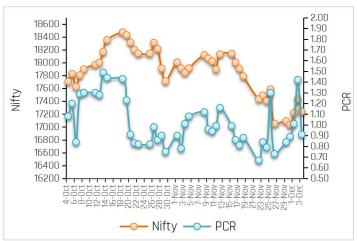
Index Outlook

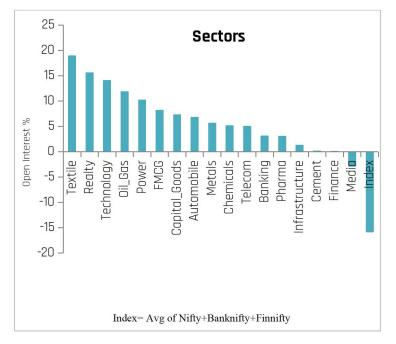
Last week, the domestic benchmark index ended with a decent gain due to positive domestic economic data boosted the sentiment. However, the fear of new Covid variant Omicron, capped gains. Finally, the Nifty Future settled above the psychological levels of 17,000, at 17239 up by 1.10% (WoW) with an addition in open interest of 4.62% (WoW) indicating neutral to positive bias for short term. During the week, India VIX down by 11.25% and closed at 18.46%, expecting volatility will remain high due to new Covid variant. Another derivatives indicator, Nifty Put-Call ratio currently stands at 0.91, up 24.66% (WoW). Technically, the index has formed a doji candlestick on daily scale, resulting in a pullback rally. On the back of that the index has tested the high of 17490. However, the index has failed to cross the hurdle of 50 DEMA which was placed close to 17602 levels. As long as the index remains below 17602, it could test the levels of 17000-16500. Close above 17602 will push the index up to 17900-18000 levels. Going forward, new Covid variant cases, progress of the vaccine drive, RBI policy, Macro economy data, Rupee movement against the Dollar, bond yields movement, Fii's flow, global cues, and crude oil price movement will dictate the trend on the bourses next week.

Nifty OI Trend



Nifty FutVsPcr





Sectoral Activity

- Last week, Textile, Realty, Technology, Oil&Gas and Power sectors saw open interest addition. Top names included SRF, PAGEIND, GODREJPROP, DELTACORP, MPHASIS, COFORGE, GSPL, IOC, NTPC, and TATAPOWER.
- Media sectors saw open interest unwinding on the back of short covering in the stocks.
- In the Banking space, RBLBANK, AXISBANK, PNB, IDFCFIRSTB, and INDUSINDBK saw long build up, while short covering seen in HDFCBANK, AUBANK and SBIN.
- This week, some buying can be seen in GSPL, BIOCON, IOC, OBEROIRLTY, IPCALAB, and SIEMENS while selling pressure can be seen in BAJAJ-AUTO, CUB and NAM-INDIA.
- From sector space, Technology, Realty, Banking, Automobile, Oil&Gas, Power, and Textile, stocks are likely to remain in focus in the forthcoming week.



Stocks to Watch Out (Weekly)



	Long	Unwinding	
	LUIIG	Unwinding	
Symbol	Price	OI Change	Price Change
GLENMARK	501.45	-8%	-6%
BATAINDIA	1,902.85	-7%	-1%
ULTRACEMCO	7,362.15	-3%	-1%
CIPLA	916.25	-3%	-5%

Short Build-up			
Symbol	Price	OI Change	Price Change
GODREJPROP	2,022.50	71%	-4%
MCX	1,623.05	43%	-3%
BERGEPAINT	731.60	29%	-4%
DABUR	582.35	21%	-4%

Short covering			
Symbol	Price	OI Change	Price Change
IBULHSGFIN	255.50	-24%	3%
POLYCAB	2,375.00	-23%	5%
INDHOTEL	192.25	-14%	5%
BEL	207.55	-12%	4%

Weekly Recommendation

BIOCON (368.70) - The stock has seen open interest addition of 31.97% along with positive price action indicating long buildup. The stock can be bought in the range of 364-366 with a stop loss of 355 on closing basis for a target of 375-385.

Target: 385 Stop Loss: 355

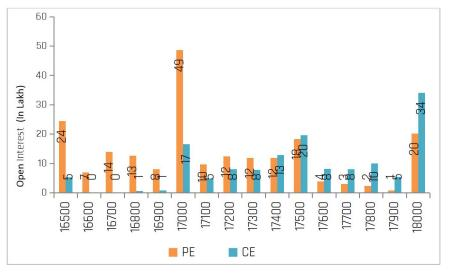
IOC (122.70) - The stock has seen open interest addition of 20.83% along with positive price action indicating long buildup. The stock can be bought in the range of 120-122 with a stop loss of 110 on closing basis for a target of 132-142.

Target: 142 Stop Loss: 110

CUB (144.60) -The stock has seen open interest addition of 9.82% along with negative price action indicating short build-up. The stock can be sold in the range of 146-147 with a stop loss of 151 on closing basis for a target of 140-138.

Target: 138 Stop Loss: 151

Nifty Options Snapshot



From the OI Concentration (30-December Series), Maximum addition of open interest on the call options front exists at the strike prices of 17500 and 18000 (with nearly 19.61 lacs, and 34.08 lacs shares outstanding respectively). This indicates that 17500 and 18000 levels would act as the resistance zone on the upside. On the Put options front, maximum addition of open interest is at the strike prices of 17000 and 16500 (with nearly 48.65 lacs, and 24.47 lacs shares outstanding respectively), indicating that 17000 levels would act as the stronger support zone on the downside.

06-Dec-21



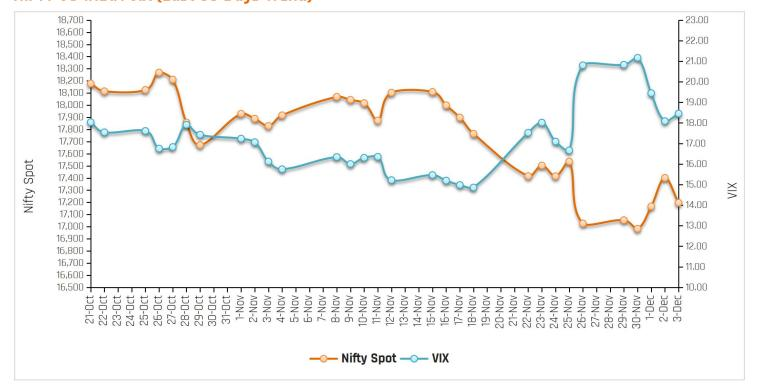
FII Stats (5 Days Trend)

(Rs. Cr.)	03-Dec	02-Dec	01-Dec	30-Nov	29-Nov
INDEX FUTURES	-2363.59	153.45	929.86	1589.48	2152.05
INDEX OPTIONS	517.44	2506.44	939.49	-335.66	-3999.1
STOCK FUTURES	1148.61	48.98	1926.1	3348.09	1342.46
STOCK OPTIONS	-79.81	154.00	82.11	83.23	65.42

FII Open Interest Activity (Long& Short Ratio)

Date	Index Fut: Long/Short	Index Option: Long /Short	Index put: long /Short	Stock Fut Long/Short
26-Nov	1.44	1,25	2.46	1.04
29-Nov	1.92	1.30	2.00	1.06
30-Nov	2.39	1.28	1.81	1.13
1-Dec	2.72	1.32	1.57	1.16
2-Dec	2.76	1.78	1.88	1.16
3-Dec	2.08	1.36	2.01	1.19

NIFTY VS INDIA VIX (Last 30 Days Trend)



Observation: Any rise in India Vix this week would lead to either side movement in the Index. As per the above chart, India Vix has strong support at around 16.00 and resistance stands at 21.00.

Weekly Advance Decline Ratio (Nifty Stocks)

Advances	30
Declines	14
Unchanged	06

06-Dec-21



ACMIIL Retail Research Products

Informational Products	Recommendation Products
Morning Notes	Momentum calls
Market Watch	Smart Delivery trades
nvestor First	Positional technical calls
Preview	Investment ideas
Market Pulse	Master trades High & Medium Risk
RBI Monetary Policy	Techno Funda
Budget Report	Stock Basket
Veekly Derivatives Synopsis	Mutual fund model portfolios
Rollover Snapshot	Portfolio Doctor
ollover Analysis (Monthly)	

For More Information on Retail Research Products please visit https://www.investmentz.com/research-services



Retail Research Desk:

Email: retailresearch@acm.co.in

Research Analyst Registration Number:

INH000002483

CIN: U65990MH1993PLC075388 An ISO 9001:2015 Certified Company

Download Investmentz app:



Follow us on:





 $Information\ pertaining\ to\ Asit\ C.\ Mehta\ Investment\ Interrmediates\ Limited\ (ACMIIL):$

ACMIIL is a SEBI registered Stock Broker, Merchant Banker, Portfolio Manager and Depository Participant. It is also a AMFI registered Mutual Fund Distributor. It does not have any disciplinary history. Its associate/group companies are Asit C. Mehta Commodity Services Limited, Asit C. Mehta Realty Services Pvt. Ltd, Asit C. Mehta Forex Pvt. Ltd, Nucleus IT Enabled Services ,Asit C. Mehta Financial Services Limited (all providing services other than stock broking,merchant banking and portfolio management services.).

Disclosures

ACMIIL/its associates and its Research analysts have no financial interest in the companies covered on the report. ACMIIL/its associates and Research analysts did not have actual/beneficial ownership of one per cent or more in the companies being covered at the end of month immediately preceding the date of publication of the research report. ACMIIL/its associates or Research analysts have no material conflict of interest, have not received any compensation/benefits for any reason (including investment banking/merchant banking or brokerage services) from either the companies concerned/third parties with respect to the companies covered in the past 12 months. ACMIIL/its associates and research analysts haveneither managed or co-managed any public offering of securities of the companies covered nor engaged in market making activity for the companies being covered. Further, the companies covered neither are/nor were a client during the 12 months preceding the date of the research report. Further, the Research analyst/s coveringthe companies covered herein have not served as an officer/director or employee of the companies being covered

Disclaimer:

This report is based on information that we consider reliable, but we do not represent that it is accurate or complete and it should not be relied upon such. ACMIIL or any of its affiliates or employees shall not be in any way responsible for any loss or damage that may arise to any person from any inadvertent error in the information contained in the report. To enhance transparency we have incorporated a Disclosure of Interest Statement in this document. This should however not be treated as endorsement of the views expressed in the report.

You are also requested to refer to the disclaimer (which is deemed to be part and parcel and is applicable to this research report as well): http://www.investmentz.com/disclaimer