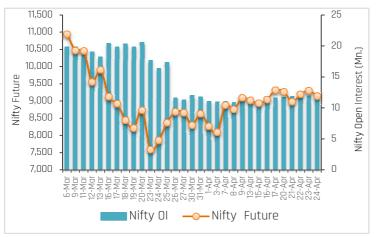
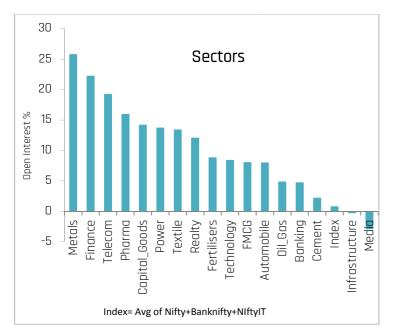
27-04-2020

PARTICULARS	Last Closing	Previous Week	% Change
NIFTY SPOT	9154	9267	-1,21
NIFTY FUTURES	9138	9311	-1.86
BANKNIFTY SPOT	19587	20681	-5.29
BANKNIFTY FUTURES	19517	20749	-5.94
NIFTY PCR	1.34	1.38	-2.90
NIFTY PCR-VOL	0.86	0.99	-13.13
NIFTY OI(In Mn)	11.7	11.5	1.74
BANKNIFTY OI(In Mn)	1.45	1.24	16.94
INDIA VIX	39.1	42.6	-8.15
Nifty Basis Points	-16.15	44.55	-60.70 Points

Nifty OI Trend



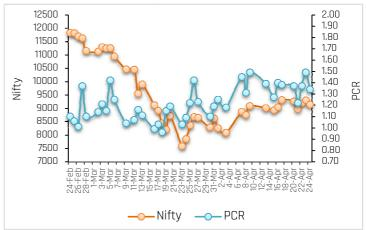


INVESTMENTZ S INVESTOR FIRST BY ASIT C. MEHTA INVESTMENT INTERRMEDIATES LTD

Index Outlook

Last week, Indian domestic market settled with modest loss due to rapidly rising number of COVID-19 infections, worries over economic growth owing to lockdown and weak global cues. Meanwhile, sentiment was also impacted after Franklin Templeton's move to shut down six funds, which created fresh worries in the financial sector. Finally, the Nifty futures closed on negative note at 9138, down 1.86% (WoW) with addition in open interest of 1.74% (WoW) indicating uncertainty for short term. The India VIX cool off by 8.15% and closed at 39.12% during the week, which indicating lower volatility going ahead. Nifty Put call ratio currently stands at 1.34, down 2.90% (WoW). Technically, the index on the daily scale is consolidating in the narrow band of 8900-9300. However, the index has managed to hold short term trendline support of 9000 as well as 20 DEMA (9085) indicating strength. On the higher side, 9300 will act as strong resistance. If the index manages to sustain above 9300 then up move till 9450-9500 can be possible. On the lower side, 9000 and 8900 will act as support points for the short term. Going forward, count of coronavirus, F&O expiry, Indian Rupee movement against the dollar, Fiis flow, Q4FY20 earnings, global cues, and crude oil price movement will dictate the trend on the bourses next week

Nifty FutVsPcr



Sectoral Activity

- Last week, Metals, Finance, Telecom, Pharma, Capital Goods, and Power, stocks saw Open Interest addition. Top names included SAIL, TATASTEEL, MFSL, UJJIVAN, IDEA, INFRATEL, CADILAHC, GLENMARK, BEL, VOLTAS, TORNTPOWER and CESC.
- 2. **Infrastructure, and Media** sectors saw Open Interest unwinding on the back of profit booking in the stocks.
- In the Banking space, RBLBANK, IDFCFIRSTB, INDUSINDBK, FEDERALBNK, BANKBARODA, and PNB saw short build-up while long unwinding seen in BANDHANBNK, CANBK, SBIN, and ICICIBANK.
- 4. This week, some buying can be seen in PETRONET, CADILAHC, BRITANNIA, TORNTPOWER, and PIDILITIND, while selling pressure can be seen in PVR, JUBLFOOD and INFRATEL.
- 5. From sector space, **Banking**, **Metals**, **Pharma**, **Finance**, **Infrastructure**, **and Media**, stocks are likely to remain in focus in the forthcoming week.







Long Unwinding			
Symbol	Price	OI Change	Price Change
OIL	84.05	-22%	-10%
CUMMINSIND	384.15	-17.2%	-5%
BANDHANBNK	198.55	-7%	-9%
CANBK	81.25	-6%	-7%

Short Build-up			
Symbol	Price	OI Change	Price Change
NAVILLU	163.05	87%	-14%
SAIL	25.75	62%	-9%
TATASTEEL	265.95	53%	-10%
L&TFH	55.50	36%	-14%

Short covering			
Symbol	Price	OI Change	Price Change
YESBANK	26.65	-11%	6%
ZEEL	145.30	-6%	3%
SUNPHARMA	485.15	-4%	6%
TORNTPHARM	2,436.10	-3%	8%

Weekly Recommendation

CADILAHC (337.95) -The stock has seen Open Interest addition of 48.00% along with positive price action indicating long build-up. The stock can be bought in the range of 330-333 with a stop loss of 315 on closing basis for a target of 355-360.

Target: 360 Stop Loss: 315

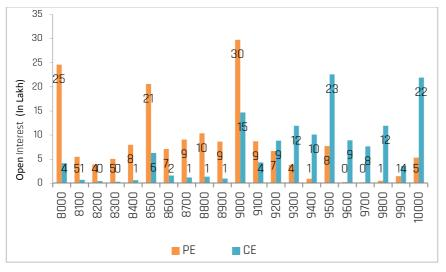
PETRONET (218.55)- The stock has seen Open Interest addition of 12.56% along with positive price action indicating long build-up. The stock can be bought in the range of 210-213 with a stop loss of 200 on closing basis for a target of 230-233.

Target: 233 Stop Loss: 200

PVR (952.70)— The stock has seen Open Interest addition of 9.04% along with negative price action indicating short build-up. The stock can be sold in the range of 970-980 with a stop loss of 1040 on closing basis for a target of 850.

Target: 850 Stop Loss: 1040

Nifty Options Snapshot



From the OI Concentration (30-April Series), addition of open interest on the call options front exists at the strike prices of 9500 and 10000 (with nearly 22.59 lacs and 21.94 lacs shares outstanding). This indicates that this level would act as the resistance zone on the upside. On the Put options front, addition of open interest is at the strike prices of 9000 and 8000 (with nearly 29.77 lacs and 24.61 lacs shares outstanding respectively), indicating 8000 stronger support zone on the downside.





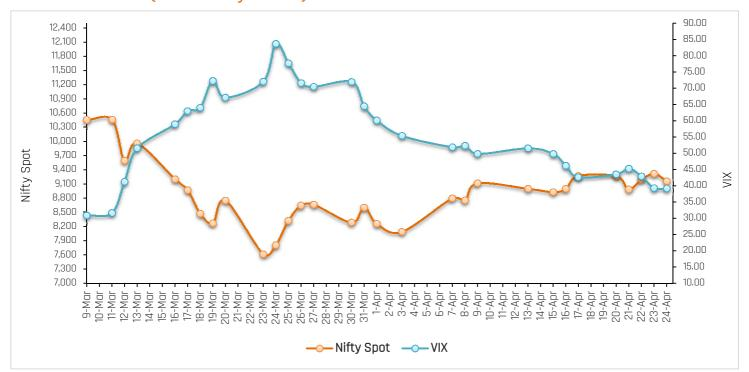
FII Stats (5 Days Trend)

(Rs. Cr.)	24-Apr	23-Apr	22-Apr	21-Apr	20-Apr
INDEX FUTURES	-456	139	417	-1071	245
INDEX OPTIONS	632	1212	-198	-110	-105
STOCK FUTURES	-105	-98	577	-684	-466
STOCK OPTIONS	15	-1	-46	0	-44

FII Open Interest Activity (Long & Short Ratio)

Date	Index Fut: Long/Short	Index Option: Long /Short	Index put: long /Short	Stock Fut Long/Short
17-Apr	1.00	1.32	1.62	2.29
20-Apr	1.06	1.29	1.64	2.23
21-Apr	0.84	1,26	1.60	2.16
22-Apr	0.91	1.32	1.47	2.17
23-Apr	0.90	1.33	1.58	2.14
24-Apr	0.83	1.33	1.62	2.12

NIFTY VS INDIA VIX (Last 30 Days Trend)



Observation: Any rise in India Vix this week would lead to either side movement in the Index. As per the above chart, India Vix has strong support at around 30.00 and resistance stands at 50.00.

Weekly Advance Decline Ratio (Nifty Stocks)

Advances	12
Declines	34
Unchanged	04

27-04-2020



ACMIL Retail Research Products

Informational Products	Recommendation Products
Morning Notes	Momentum calls
Equi-Tea	Smart Delivery trades
Market Watch	Positional technical calls
Investor First	Investment ideas
Preview	Master trades High & Medium Risk
Market Pulse	Techno Funda
RBI Monitory Policy	Equity SIP
Budget Report	Mutual fund model portfolios
Weekly Derivatives Synopsis	Portfolio Doctor
Rollover Snapshot	
Rollover Analysis (Monthly)	

For More Information on Retail Research Products please visit http://www.investmentz.com/research-report/

Retail Research Desk:

Email: retailresearch@acm.co.in

Research Analyst Registration Number:

INH000002483

CIN: U65990MH1993PLC075388 An ISO 9001:2015 Certified Company

Follow us on:











Information pertaining to Asit C. Mehta Investment Interrmediates Limited (ACMIIL):

ACMIIL is a SEBI registered Stock Broker, Merchant Banker and Depository Participant. It is also an AMFI registered Mutual Fund Distributor. It does not have any disciplinary history. Its associate/group companies are Asit C. Mehta Commodity Services Limited, Asit C. Mehta Realty Services Pvt. Ltd, Asit C. Mehta Forex Pvt. Ltd, Nucleus IT Enabled Services, Asit C. Mehta Financial Services Limited (all providing services other than stock broking and Merchant banking).

ACMIIL/its associates and its Research analysts have no financial interest in the companies covered on the report. ACMIIL/its associates and Research analysts did not have actual/beneficial ownership of one per cent or more in the companies being covered at the end of month immediately preceding the date of publication of the research report. ACMIIL/its associates or Research analysts have no material conflict of interest, have not received any compensation/benefits for any reason (including investment banking/merchant banking or brokerage services) from either the companies

covered neither are/nor were a client during the 12 months preceding the date of the research concerned/third parties with respect to the companies covered in the past 12 months. ACMIIL/its associates and research analysts have neither managed or co-managed any public offering of securities of the companies covered nor engaged in market making activity for the companies being covered. Further, the companies report. Further, the research analyst/s covering the companies covered herein have not served as an officer/director or employee of the companies being covered

Disclaimer:

This report is based on information that we consider reliable, but we do not represent that it is accurate or complete and it should not be relied upon such. ACMIIL or any of its affiliates or employees shall not be in any way responsible for any loss or damage that may arise to any person from any inadvertent error in the information contained in the report. To enhance transparency we have incorporated a Disclosure of Interest Statement in this document. This Follow us on: should however not be treated as endorsement of the views expressed in the report.