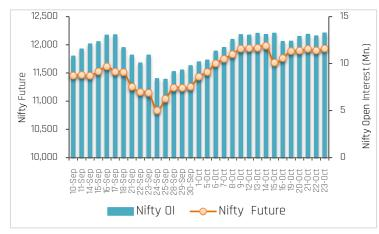
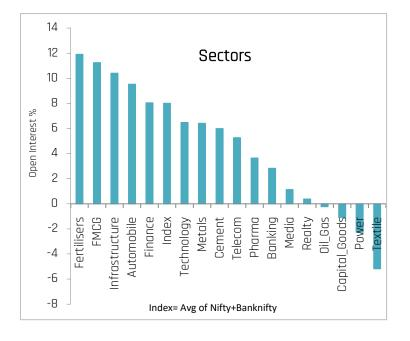


26-10-2020

PARTICULARS	Last Closing	Previous Week	% Change
NIFTY SPOT	11930	11762	1.43
NIFTY FUTURES	11934	11765	1.44
BANKNIFTY SPOT	24478	23533	4.02
BANKNIFTY FUTURES	24537	23584	4.04
NIFTY PCR	1.47	1.31	12.21
NIFTY PCR-VOL	0.92	0.96	-4.17
NIFTY OI(In Mn)	13.25	12.35	7.29
BANKNIFTY OI(In Mn)	1.81	1.66	9.04
INDIA VIX	21.83	21.65	0.83
NIFTY BASIS POINTS	4.00	2.70	48.15

Nifty OI Trend

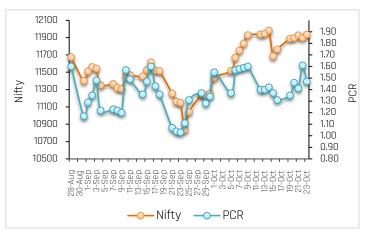




Index Outlook

Indian benchmark index ended the week on the positive note boosted by hopes of fresh stimulus package in the US before the presidential election, expectation of Covid-19 vaccine by year-end and decent Q2FY21 earnings released so far indicate economic recovery. Finally, the Nifty futures ended with modest gain at 11934, up 1.44% (WoW) with addition in open interest of 7.29% (WoW) indicating neutral to positive bias for short term. The India VIX marginally up by 0.83% and closed at 21.83% during the week, we expect market to remain volatile going ahead. The nifty put-call ratio currently stands at 1.47, higher 12.21% (WoW). Technically, the index has witnessed consolidation in the band of 11750-12000. However, the index on a daily scale has formed a bearish engulfing candlestick pattern close to the previous supply zone. As per this pattern, 12020-12030 will act as a strong resistance. On the downside, 11750 and 11500 will act as support points for the short term. Traders should remain careful on the higher side. Going forward, rise in corona-virus infections and development in the vaccine, F&O expiry, domestic economy data, Q2FY21 earnings, updates on US stimulus package, hope of more stimulus in India, Rupee movement against the Dollar, Fiis flow, global cues, and crude oil price movement will dictate the trend on the bourses next week.

Nifty Fut Vs Pcr



Sectoral Activity

- Last week, Fertilisers, FMCG, Infrastructure, Automobile, and Finance stocks saw Open Interest addition. Top names included UPL, BRITANNIA, COLPAL, GMRINFRA, AMARAJABAT, ESCORTS, M&MFIN, SBILIFE, and L&TFH.
- 2. **Textile, Power,** and **Capital Goods** sectors saw Open Interest unwinding on the back of short covering and profit booking in the stocks.
- 3. In the **Banking** space, **RBLBANK**, **SBIN**, **BANKBARODA**, **KOTAKBANK**, **FEDERALBNK**, and **IDFCFIRSTB** saw long buildup while short covering seen in **CANBK**, **ICICIBANK**, and **HDFCBANK**.
- This week, some buying can be seen in COLPAL, EXIDEIND, HDFCLIFE, CONCOR, and VOLTAS, while selling pressure can be seen in TVSMOTOR, and AMBUJACEM.
- 5. From sector space, **Banking, FMCG, Automobile, Fertilisers, Textile, and Finance,** stocks are likely to remain in focus in the forthcoming week.

26-10-2020

Stocks to Watch Out (Weekly)

Long Build-up				
Symbol	Price	OI Change	Price Change	
M&MFIN	135.15	48%	7%	
AMARAJABAT	763.35	32%	5%	
APOLLOTYRE	149.90	23%	17%	
TATASTEEL	424.40	19%	7%	

Short Build-up				
Symbol	Price	OI Change	Price Change	
BRITANNIA	3,474.80	84%	-8%	
UPL	452.20	31%	-3%	
HEROMOTOCO	3,111.75	24%	-7%	
CIPLA	759.40	21%	-3%	

Long Unwinding				
Symbol	Price	OI Change	Price Change	
SRF	4,428.40	-10%	-1%	
PNB	27.50	-8%	-1%	
AUROPHARMA	782.60	-3%	-3%	
GLENMARK	485.30	-2%	-1%	

Short covering				
Symbol	Price	OI Change	Price Change	
TORNTPOWER	320.45	-24%	6%	
IGL	392.10	-15%	4%	
COALINDIA	117.90	-10%	5%	
ZEEL	185.75	-10%	5%	

Weekly Recommendation

HDFCLIFE (565.55) -The stock has seen Open Interest addition of 11.61% along with positive price action indicating long build up. The stock can be bought in the range of 564-565 with a stop loss of 554 on closing basis for a target of 585.

Target: 585 Stop Loss: 554

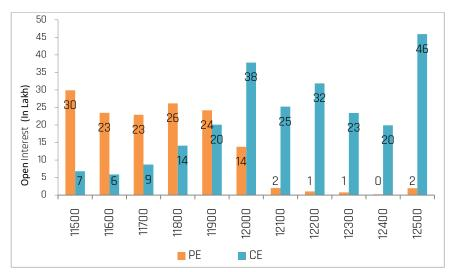
EXIDEIND (162.40) - The stock has seen Open Interest addition of 20.67% along with positive price action indicating long build up. The stock can be bought in the range of 160-161 with a stop loss of 156.5 on closing basis for a target of 170.

Target: 170 Stop Loss: 156.50

TVSMOTOR (445.85)- The stock has seen Open Interest addition of 11.88% along with negative price action indicating short buildup. The stock can be sold in the range of 450-452 with a stop loss of 464 on closing basis for a target of 435-430.

Target: 432 Stop Loss: 464

Nifty Options Snapshot



From the OI Concentration (29-Oct Series), addition of open interest on the call options front exists at the strike prices of 12000 and 12500 (with nearly 37.83 lacs and 45.92 lacs shares outstanding). This indicates that these levels would act as the resistance zone on the upside. On the Put options front, addition of open interest is at the strike prices of 11800 and 11500 (with nearly 26.16 lacs and 29.91 lacs shares outstanding respectively), indicating 11500 stronger support zone on the downside.





26-10-2020

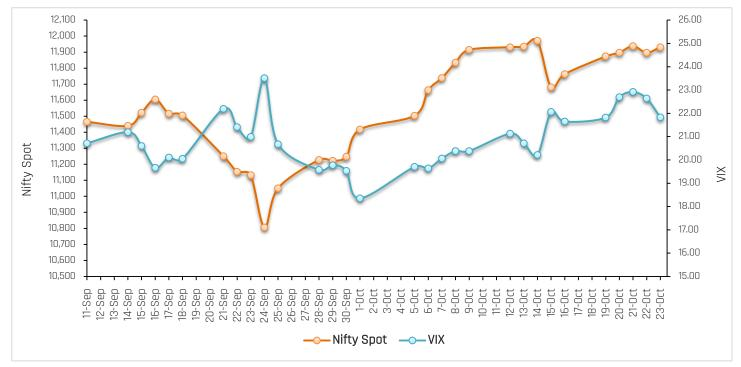
FII Stats (5 Days Trend)

(Rs. Cr.)	23-0ct	22-0ct	21-0ct	20-0ct	19-Oct
INDEX FUTURES	-601	-319	151	-285	141
INDEX OPTIONS	36	-770	824	-1067	-35
STOCK FUTURES	315	-30	137	-401	-645
STOCK OPTIONS	29	78	2	42	-41

FII Open Interest Activity (Long & Short Ratio)

Date	Index Fut: Long/Short	Index Option: Long /Short	Index put: long /Short	Stock Fut Long/Short
16-0ct	1.95	1.57	1.70	1.31
19-0ct	1.99	1.50	1.67	1.29
20-0ct	1.83	1.45	1.61	1.28
21-0ct	1.89	1.64	1.54	1.29
22-0ct	1.79	1.76	1.73	1.29
23-0ct	1.60	1.50	1.76	1.30

NIFTY VS INDIA VIX (Last 30 Days Trend)



Observation: Any rise in India Vix this week would lead to either side movement in the Index. As per the above chart, India Vix has strong support at around 19.00 and resistance stands at 24.00.

Weekly Advance Decline Ratio (Nifty Stocks)

Advances	32
Declines	13
Unchanged	05

26-10-2020



ACMIIL Retail Research Products

Informational Products	Recommendation Products	
Morning Notes	Momentum calls	
Equi-Tea	Smart Delivery trades	
Market Watch	Positional technical calls	
Investor First	Investment ideas	
Preview	Master trades High & Medium Risk	
Market Pulse	Techno Funda	
RBI Monetary Policy	Stock Basket	
Budget Report	Mutual fund model portfolios	
Weekly Derivatives Synopsis	Portfolio Doctor	
Rollover Snapshot		
Rollover Analysis (Monthly)		
For More Information on Retail Research Products please visit		
http://www.investmentz.com/research-report/		



Retail Research Desk:

Email: retailresearch@acm.co.in Research Analyst Registration Number: INH000002483 CIN: U65990MH1993PLC075388 An ISO 9001:2015 Certified Company

Follow us on:





Information pertaining to Asit C. Mehta Investment Interrmediates Limited (ACMIIL):

ACMIIL is a SEBI registered Stock Broker, Merchant Banker, Portfolio Manager and Depository Participant. It is also a AMFI registered Mutual Fund Distributor. It does not have any disciplinary history. Its associate/group companies are Asit C. Mehta Commodity Services Limited, Asit C. Mehta Realty Services Pvt. Ltd, Asit C. Mehta Forex Pvt. Ltd, Nucleus IT Enabled Services , Asit C. Mehta Financial Services Limited (all providing services other than stock broking,merchant banking and portfolio management services.).

ACMIIL/its associates and its Research analysts have no financial interest in the companies covered on the report. ACMIIL/its associates and Research analysts did not have actual/beneficial ownership of one per cent or more in the companies being covered at the end of month immediately preceding the date of publication of the research report. ACMIIL/its associates or Research analysts have no material conflict of interest, have not received any compensation/benefits for any reason (including investment banking/ merchant banking or brokerage services) from either the companies concerned/third parties with respect to the companies covered in the past 12 months. ACMIIL/its associates and research analysts have neither managed or co-managed any public offering of securities of the companies covered nor engaged in market making activity for the companies being covered. Further, the companies covered neither are/nor were a client during the 12 months preceding the date of the research report. Further, the Research analyst/s covering the companies covered herein have not served as an officer/director or employee of the companies being covered

Disclaimer:

Disclosures

This report is based on information that we consider reliable, but we do not represent that it is accurate or complete and it should not be relied upon such. ACMIIL or any of its affiliates or employees shall not be in any way responsible for any loss or damage that may arise to any person from any inadvertent error in the information contained in the report. To enhance transparency we have incorporated a Disclosure of Interest Statement in this document. This should however not be treated as endorsement of the views expressed in the report.

You are also requested to refer to the disclaimer (which is deemed to be part and parcel and is applicable to this research report as well) : http://www.investmentz.com/disclaimer