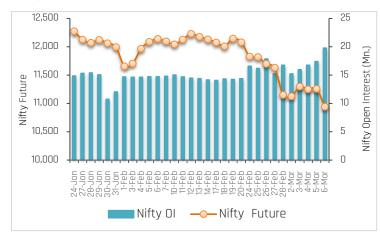
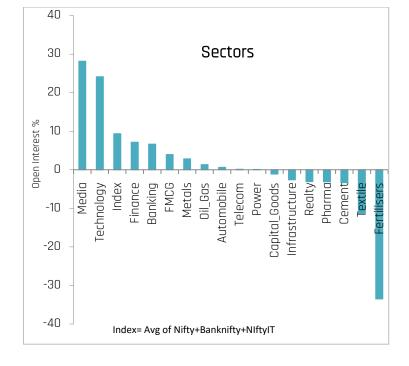


09-03-2020

PARTICULARS	Last Closing	Previous Week	% Change
NIFTY SPOT	10989	11202	-1.90
NIFTY FUTURES	10940	11149	-1.88
BANKNIFTY SPOT	27801	29147	-4.62
BANKNIFTY FUTURES	27783	29054	-4.37
NIFTY PCR	1.25	1.10	13.64
NIFTY PCR-VOL	0.75	0.84	-10.71
NIFTY OI(In Mn)	19.7	16.7	17.96
BANKNIFTY OI(In Mn)	1.35	1.30	3.85
INDIA VIX	25.64	23.23	10.37
NIFTY HV	27.20	26.52	2.56
Nifty Basis Points	-49.55	-52.60	-5.80

Nifty OI Trend

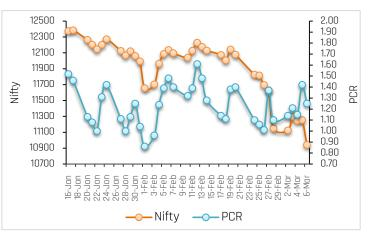




Index Outlook

Last week, bears remain tightened their grip on the Dalal Street with huge volatility due to fast-spreading of corona virus continued to panic global markets. However, sharp foreign fund outflow in the past few sessions and Reserve Bank of India placed Yes Bank under a moratorium, which also spoiled the market sentiment. Finally, the Nifty Futures settled below 11000 marks at 10940, down 1.88% (WoW) with addition in OI of 17.96% (WoW) indicating weakness for the short term. The India VIX shotup sharply by 10.37% and closed at 25.64% during the week, indicating markets to remain volatile. Nifty Put call ratio currently stands at 1.25, up 13.64% (WoW). Technically, the index on the weekly scale has broken the support of it 100 WEMA indicating weakness. However, the index is currently placed close to the trendline support. If the index holds the support of 10950, then bounce until 11200-11500 could be possible. Any close below 10950 could lead to further weakness. On the downside, 10600-10650 will act as a demand zone. Goina forward, fears over Corona virus outbreak, developments in the YES Bank issue, the movement of Rupee against the Dollar macroeconomic data, FIIs flow, global cues, and crude oil price movement will dictate the trend in the truncated week ahead.

Nifty Fut. vs. Pcr



Sectoral Activity

- Last week, Media, Technology, Finance, FMCG, and Metals, stocks saw Open Interest addition. Top names included PVR, NAUKRI, TCS, MINDTREE, HDFCLIFE, MFSL, MARICO, TITAN, DABUR, JINDALSTEL, and VEDL.
- Fertilisers and Cement sectors saw Open Interest unwinding on the back of profit-booking in the stocks.
- 3. In the **Banking** space, **RBLBANK**, **HDFCBANK**, **IDFCFIRSTB**, **INDUSINDBK**, and **AXISBANK** saw short build-up while long unwinding was seen in **YESBANK**, **BANKBARODA**, **ICICIBANK**, **PNB**, and **FEDERALBNK**.
- This week, some buying can be seen in NAUKRI, MINDTREE, COLPAL, M&M, CIPLA, and MARUTI while selling pressure can be seen in INDIGO and JUBLFOOD.
- 5. From the sector space, **Banking, Technology, FMCG, Fertilisers, Finance,** and **Cement** stocks are likely to remain in focus in the forthcoming week.

09-03-2020

Stocks to Watch Out (Weekly)

	Long Unwinding			
Price Change	Symbol	Price	OI Change	Price Change
2%	UJJIVAN	319.00	-21%	-6%

1,109.30

135.40

9.65

BY ASIT C, MEHTA INVESTMENT INTERRMEDIATES LTD

-7%

-3%

-67%

Symbol	Price	OI Change	Price Change	
NAUKRI	2,656.35	153%	2%	
BANDHANBNK	405.25	66%	6%	
POWERGRID	181.55	26%	5%	
TCS 2,076.45 22% 5%				
Short Build-up				

Long Build-up

δησις Βαιια-αρ				
Symbol	Price	OI Change	Price Change	
PVR	1,625.20	88%	-12%	
MFSL	522.15	37%	-9%	
MOTHERSUMI	96.45	34%	-6%	
PETRONET	235.95	32%	-3%	

Short covering				
Symbol	Price	OI Change	Price Change	
EICHERMOT	17,674.15	-26%	7%	
HINDPETRO	199.95	-22%	2%	
MARUTI	6,434.90	-15%	3%	
TORNTPOWER	315.30	-14%	5%	

-19%

-16%

-12%

Weekly Recommendation

COLPAL(1317.95) - The stock has seen Open Interest unwinding of 6% along with positive price action indicating short covering. The stock can be bought in the range of 1280-1285 with a stop loss of 1260 on closing basis for a target of 1330.

SRTRANSFIN

APOLLOTYRE

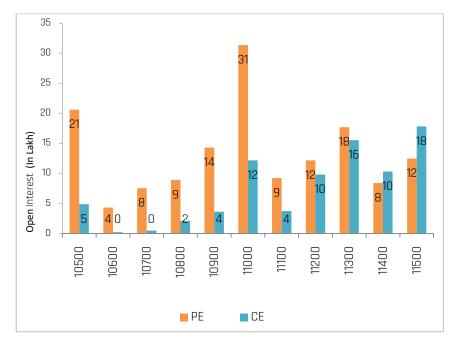
YESBANK

Target: 1330 Stop Loss: 1260

JUBLFOOD (1683.05) – The stock has seen Open Interest addition of 22.48% along with negative price action indicating short build up. The stock can be sold in the range of 1690-1695 with a stop loss of 1740 on closing basis for a target of 1630-1620.

Target: 1620 Stop Loss:1740

Nifty Options Snapshot



From the OI Concentration (26-March Series), addition of open interest on the call options front exists at the strike prices of 11300 and 11500 (with nearly 15.52 lacs and 17.81 lacs shares outstanding). This indicates that this level would act as the resistance zone on the upside. On the Put options front, addition of Open Interest is at the strike prices of 10900 and 10500 (with nearly 14.31 lacs and 20.61 lacs shares outstanding respectively), indicating 10500 stronger support zone on the downside.

09-03-2020



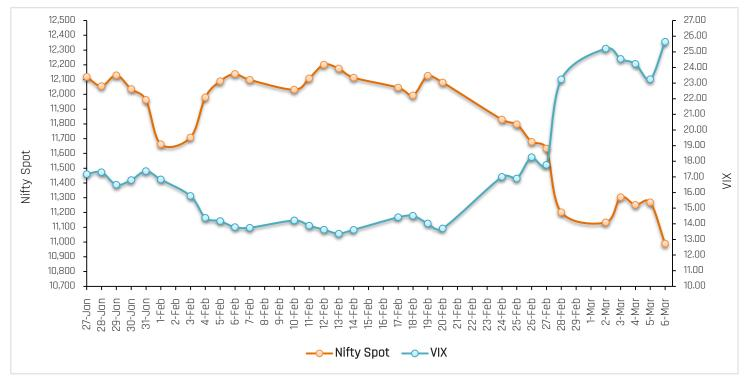
FII Stats (5 Days Trend)

(Rs. Cr.)	06-Mar	05-Mar	04-Mar	03-Mar	02-Mar
INDEX FUTURES	-2982	-342	-1554	241	3159
INDEX OPTIONS	1190	2627	916	881	4217
STOCK FUTURES	763	1038	583	2040	820
STOCK OPTIONS	-112	95	75	54	32

FII Open Interest Activity (Long & Short Ratio)

Date	Index Fut: Long/Short	Index Option: Long /Short	Index put: long /Short	Stock Fut Long/Short
28-Feb	0.14	1.55	3.03	1.53
2-Mar	0.24	1.85	2.85	1.56
3-Mar	0.27	1.78	2.70	1.64
4-Mar	0.22	1.87	2.62	1.65
5-Mar	0.21	1.68	2.71	1.69
6-Mar	0.17	1.47	2.66	1.71

NIFTY VS INDIA VIX (Last 30 Days Trend)



Observation: Any rise in India Vix this week would lead to either side movement in the index. As per the above chart, India Vix has strong support at around 18.00 and resistance stands at 27.00.

Weekly Advance Decline Ratio (Nifty Stocks)

Advances	21
Declines	29
Unchanged	00

09-03-2020



ACMIIL Retail Research Products

Informational Products	Recommendation Products	
Morning Notes	Momentum calls	
Equi-Tea	Smart Delivery trades	
Market Watch	Positional technical calls	
Investor First	Investment ideas	
Preview	Master trades High & Medium Risk	
Market Pulse	Techno Funda	
RBI Monitory Policy	Equity SIP	
Budget Report	Mutual fund model portfolios	
Weekly Derivatives Synopsis	Portfolio Doctor	
Rollover Snapshot		
Rollover Analysis (Monthly)		
For More Information on Retail Research Products please visit		
http://www.investmentz.com/research-report/		

Email: retailresearch@acm.co.in

Research Analyst Registration Number: INH000002483 CIN: U65990MH1993PLC075388 An ISO 9001:2015 Certified Company

Follow us on:





Information pertaining to Asit C. Mehta Investment Interrmediates Limited (ACMIIL):

ACMIIL is a SEBI registered Stock Broker, Merchant Banker and Depository Participant. It is also an AMFI registered Mutual Fund Distributor. It does not have any disciplinary history. Its associate/group companies are Asit C. Mehta Commodity Services Limited, Asit C. Mehta Realty Services Pvt. Ltd, Asit C. Mehta Forex Pvt. Ltd, Nucleus IT Enabled Services, Asit C. Mehta Financial Services Limited (all providing services other than stock broking and Merchant banking).

Disclosures

ACMIIL/its associates and its Research analysts have no financial interest in the companies covered on the report. ACMIIL/its associates and Research analysts did not have actual/beneficial ownership of one per cent or more in the companies being covered at the end of month immediately preceding the date of publication of the research report. ACMIIL/its associates or Research analysts have no material conflict of interest, have not received any compensation/benefits for any reason (including investment banking/merchant banking or brokerage services) from either the companies

covered neither are/nor were a client during the 12 months preceding the date of the research concerned/third parties with respect to the companies covered in the past 12 months. ACMIIL/its associates and research analysts have neither managed or co-managed any public offering of securities of the companies covered nor engaged in market making activity for the companies being covered. Further, the companies report. Further, the research analyst/s covering the companies covered herein have not served as an officer/director or employee of the companies being covered

Disclaimer:

This report is based on information that we consider reliable, but we do not represent that it is accurate or complete and it should not be relied upon such. ACMIIL or any of its affiliates or employees shall not be in any way responsible for any loss or damage that may arise to any person from any inadvertent error in the information contained in the report. To enhance transparency we have incorporated a Disclosure of Interest Statement in this document. This Follow us on: should however not be treated as endorsement of the views expressed in the report.