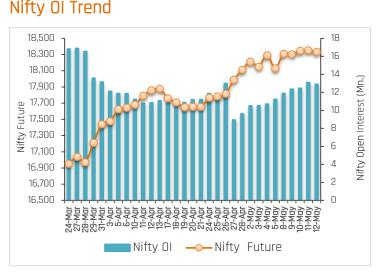
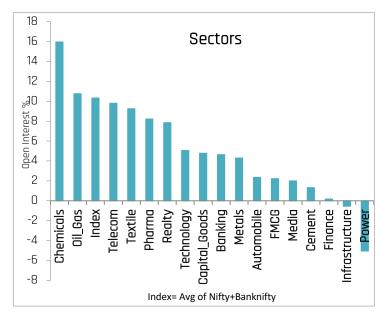
15-May-23

INVESTMENTZ §
——— INVESTOR FIRST———
BY ASIT C. MEHTA INVESTMENT INTERRMEDIATES LTD

13-141ay-23			
PARTICULARS	Last Closing	Previous Week	% Change
NIFTY SPOT	18315	18069	1.36
NIFTY FUTURES	18333	18130	1.12
BANKNIFTY SPOT	43794	42661	2.65
BANKNIFTY FUTURES	43757	42712	2.45
NIFTY PCR	1.24	0.85	45.88
NIFTY PCR-VOL	0.95	0.98	-3.06
NIFTY OI(In Mn)	12.92	11.25	14.84
BANKNIFTY OI(In Mn)	2.77	2.62	5.73
INDIA VIX	12.85	12.30	4.47
NIFTY BASIS POINTS	18.60	60.70	-69.36
NUC OLT I			

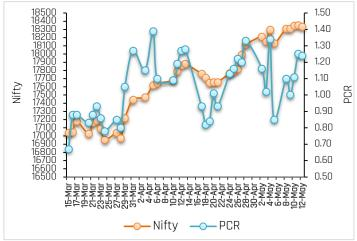




Index Outlook

Domestic equity benchmark indices closed with modest gains during the week due to decent Q4 numbers, positive global cues and supportive buying by foreign institutional investors (FIIs). Finally, Nifty Future settled the week on positive note at 18333 up by 1.12% (WoW) with addition in open interest of 14.84% (WoW) indicating neutral to positive bias for short term. The volatility index, India VIX rose by 4.47% and closed at 12.92 levels. We expect volatility will remain high due to global cues, economic data and Q4FY23 earnings. Another derivatives indicator, Nifty Put-Call ratio currently stands at 1.24 (WoW). Technically, the index is on a verge of completing the target of an inverted head and shoulder pattern which comes around 18500-18600 levels. However, the index on a daily scale is forming rising wedge pattern. As per this pattern, as long as index holds the support of 18190, it could attempt to test the 18500-18600 levels. On a flip side, if the index sustains below 18190, then it could test 18000-17800 levels in short term. For the short term, 18000 and 17750 will act as support points, whereas 18500 and 18600 will act as resistance points. Going forward, the Rupee movement against the Dollar, bond yields movement, macroeconomic data, Q4FY23 earnings, Fii's flow, geopolitical worries, and crude oil price movement will dictate the trend on the bourses next week.

Nifty FutVsPcr



Sectoral Activity

- Last week, Chemicals, Oil&Gas, Telecom, Textile, and Pharma sectors saw open interest addition. Top names included, NAVINFLUOR, AARTIIND, IGL, MGL, TATACOMM, INDUSTOWER, ABFRL, PAGEIND, DRREDDY and ABBOTINDIA.
- Power and Infrastructure sectors witnessed open interest unwinding due to short covering in stocks.
- In the Banking space, AXISBANK, HDFCBANK, CUB, BANDHANBNK and INDUSINDBK witnessed short covering, whereas short build up seen in PNB, CANBK, BANKBARODA and FEDERALBNK.
- This week, some buying can be seen in IGL, COLPAL, SBIN, CONCOR, MARUTI, GUJGASLTD and TATACOMM while selling pressure can be seen in PVRINOX, INFY, IPCALAB, and INDUSTOWER.
- From sector space, Chemicals, FMCG, Banking, Oil&Gas, Automobile, Telecom, Textile, and Power stocks are likely to remain in focus in the forthcoming week.







Long Build-up					
Symbol Price		OI Change	Price Change		
DELTACORP	ELTACORP 218.55		3%		
LALPATHLAB	PATHLAB 2,035.25		5%		
MGL	3L 1,052.75		7%		
SIEMENS	3,895.75	19%	7%		

Long Unwinding					
Symbol Price		OI Change	Price Change		
PIIND	3,413.95	-4%	-1%		
LAURUSLABS	311.15	-4%	-2%		
MRF 97,095.70		-3%	-2%		
M&MFIN 282.95		-2%	-1%		

Short Build-up					
Symbol	Price	OI Change	Price Change		
AARTIIND	504.45	60%	-8%		
LT	2,230.20	56%	-7%		
DRREDDY	REDDY 4,483.60		-10%		
ABFRL	199.70	38%	-7%		

Short Covering					
Symbol	Price	OI Change	Price Change		
PIDILITIND 2,589.20		-16%	5%		
MANAPPURAM 110.20		-16%	5%		
AXISBANK 911.55		-13%	5%		
ASTRAL	1,579.10	-9%	4%		

Weekly Recommendation

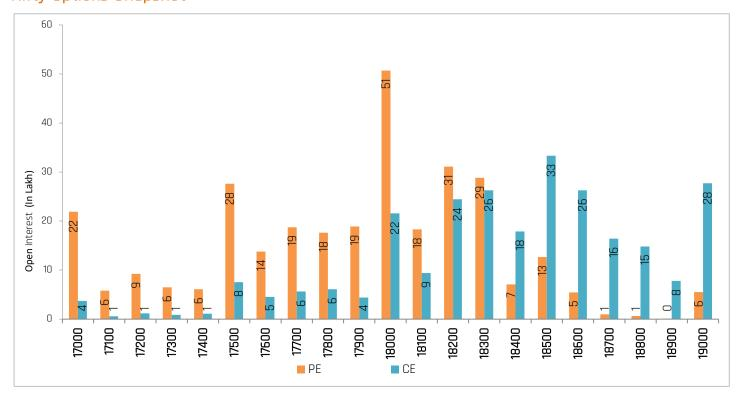
COLPAL (1608.35) - The stock has seen open interest addition of 18.04% along with positive price action indicating long buildup. The stock can be bought in the range of 1595-1600 with a stop loss of 1565 on closing basis for a target of 1640-1670.

Target: 1670 Stop Loss: 1565

PVRINOX (1447.60) -The stock has seen open interest addition of 2.55% along with negative price action indicating short build-up. The stock can be sold in the range of 1465-1475 with a stop loss of 1510 on closing basis for a target of 1430-1400.

Target: 1400 Stop Loss: 1510

Nifty Options Snapshot







FII Stats (5 Days Trend)

(Rs. Cr.)	12-May	11-May	10-May	09-May	08-May
INDEX FUTURES	-245	-669	321	-516	1307
INDEX OPTIONS	-255	-4113	2612	-10573	-21092
STOCK FUTURES	5	749	123	60	2884
STOCK OPTIONS	13	-108	203	-246	-216

FII Open Interest Activity (Long& Short Ratio)

Date	Index Fut: Long/Short	Index Option: Long /Short	Index put: long /Short	Stock Fut Long/Short
5-May	0.82	1.36	1.79	1.10
8-May	0.97	1.30	1.38	1.14
9-May	0.92	1.27	1.46	1.14
10-May	0.96	1.39	1.38	1.14
11-May	0.89	1.87	1.71	1.14
12-May	0.86	1.60	1.40	1.13

NIFTY VS INDIA VIX (Last 30 Days Trend)



her side movement in the Index. As per the above chart, India Vix has strong support at around 10.00 and resistance stands at 16.00.

Weekly Advance Decline Ratio (Nifty Stocks)

Advances	29
Declines	12
Unchanged	09

15-May-23



Technical View

Nifty 12-May, Daily Chart



- The index started the week on a positive note, and witnessed consolidation in the narrow band of 18200-18400 range. On the back of that, the index has settled the week on a positive note at 18315.
- ➤ Technically, the index is on a verge of completing the target of an inverted head and shoulder pattern which comes around 18500-18600 levels. However, the index on a daily scale is forming rising wedge pattern. As per this pattern, as long as index holds the support of 18190, it could attempt to test the 18500-18600 levels. On a flip side, if the index sustains below 18190, then it could test 18000-17800 levels in short term.
- The neckline of inverted head and shoulder pattern is currently placed near 17750 and 100-DSMA is placed close to 17770. Thus, 17770-17750 will act as strong support base for the index.
- The momentum indicator RSI on the daily scale is placed close to overbought zone and it is on the verge of forming a negative divergence. Thus, the index could witness some consolidation or profit booking in short term due to overbought zone but trend remains up.
- For the short term, 18000 and 17750 will act as support points, whereas 18500 and 18600 will act as resistance points.

BankNifty, 12-May, Daily Chart



- The index began the week on a positive note and continued bullish momentum throughout. Finally, the index has settled the week on a strong positive note at 43794.
- ➤ Technically, the index on a daily scale has cross the short-term resistance. Thus, if index managed to hold above 43800, then it could test the levels of 44100-44500.
- After the strong run up, the index could face resistance around 44100 level, where the major supply zone is placed.
- On the downside, trend line support is placed close to 43100, which will provide short term support for the index followed by 42600, where recent low is placed.
- > The momentum indicator RSI on the daily scale is placed above centre point but placed near overbought zone and it is on the verge of forming a negative divergence. Thus, the index could witness some consolidation or profit booking in short term due to overbought zone but trend remains up.
- For the short term, 43100 and 42600 will act as support points, whereas 44100 and 44500 will act as resistance points.

15-May-23



ACMIL Retail Research Products

Informational Products	Recommendation Products
Morning Notes	Momentum calls
Market Watch	Smart Delivery trades
Investor First	Positional technical calls
Preview	Investment ideas
Market Pulse	Master trades High & Medium Risk
RBI Monetary Policy	Techno Funda
Budget Report	Stock Basket
Weekly Derivatives Synopsis	Mutual fund model portfolios
Rollover Snapshot	Portfolio Doctor
Rollover Analysis (Monthly)	

For More Information on Retail Research Products please visit https://www.investmentz.com/research-services



Retail Research Desk:

Email: retailresearch@acm.co.in

Research Analyst Registration Number:

INH000002483

CIN: U65990MH1993PLC075388

Download Investmentz app:



Follow us on:





Information pertaining to Asit C. Mehta Investment Interrmediates Limited (ACMIIL):

ACMIIL is a SEBI registered Stock Broker, Merchant Banker, Portfolio Manager, Research Analyst and Depository Participant. It is also a AMFI registered Mutual Fund Distributor. Its associate/group companies are Asit C. Mehta Commodity Services Limited, Nucleus IT Enabled Services, and Asit C. Mehta Financial Services Limited (all providing services other than stock broking, merchant banking and portfolio management services.).

Disclosures

ACMIIL/its associates and its Research analysts have no financial interest in the companies covered on the report. ACMIIL/its associates and Research analysts did not have actual/beneficial ownership of one per cent or more in the companies being covered at the end of month immediately preceding the date of publication of the research report. ACMIIL/its associates or Research analysts have no material conflict of interest, have not received any compensation/benefits for any reason (including investment banking/ merchant banking or brokerage services) from either the companies concerned/third parties with respect to the companies covered in the past 12 months. ACMIIL/its associates and research analysts have neither

managed or co-managed any public offering of securities of the companies covered nor engaged in market making activity for the companies being covered. Further, the companies covered neither are/nor were a client during the 12 months preceding the date of the research report. Further, the Research analyst/s covering

the companies covered herein have not served as an officer/director or employee of the companies being covered

Disclaimer:

This report is based on information that we consider reliable, but we do not represent that it is accurate or complete and it should not be relied upon such. ACMIIL or any of its affiliates or employees shall not be in any way responsible for any loss or damage that may arise to any person from any inadvertent error in the information contained in the report. To enhance transparency we have incorporated a Disclosure of Interest Statement in this document. This should however not be treated as endorsement of the views expressed in the report.