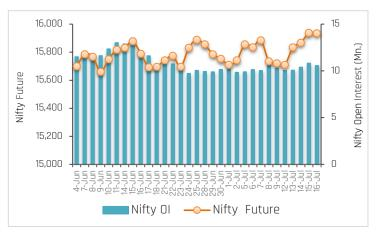
19 July 2021

13 July 2021			
PARTICULARS	Last Closing	Previous Week	% Change
NIFTY SPOT	15923	15690	1.49
NIFTY FUTURES	15936	15722	1.36
BANKNIFTY SPOT	35752	35072	1.94
BANKNIFTY FUTURES	35857	35270	1.66
NIFTY PCR	1.24	0.94	31.91
NIFTY PCR-VOL	1.03	0.88	17.05
NIFTY OI(In Mn)	10.57	10.27	2.92
BANKNIFTY OI(In Mn)	2.24	2.25	-0.44
INDIA VIX	11.71	12.94	-9.51
NIFTY BASIS POINTS	12.60	32.65	-61.41

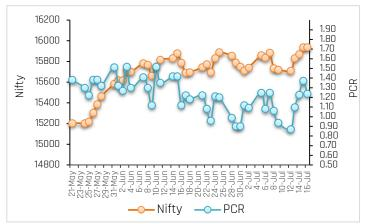
Index Outlook

Last week, Domestic equity benchmark indices scaled a fresh record high of 15962, led by decent start of Q1FY22 earning numbers, positive global cues, supportive macroeconomic data, falling new COVID cases, and increasing vaccination rates. Finally, the Nifty Future settled on positive note, at 15936 up by 1.36% (WoW) with an addition in open interest of 2.92% (WoW) indicating neutral to positive bias for short term. During the week, India VIX cool off by 9.51% and closed at 11.71%. The lower volatility suggests a positive market bias, but a slight increase in VIX might cause the market to become more volatile. Technically, the index is facing resistance near the psychological barrier of the 16000 marks. Once the index managed to close above that up move could extend till 16200-16500 levels. On the downside, 21 DEMA is currently placed close to 15767 levels which will act as the first support point and 50 DSMA is placed close to 15537 levels which will act as the next major support for the index. Going forward, a new variant of Covid-19 cases, progress of the vaccine drive, progress of monsoon, macroeconomic data, Rupee movement against the Dollar, bond yields movement, ECB Interest rate decisions, Fii's flow, Q1FY22 earnings, global cues, and crude oil price movement will dictate the trend on the bourses next week.

Nifty OI Trend



Nifty Fut Vs Pcr



20 Sectors 15 10 Jpen Interest 5 Π Realty FMCG Oil_Gas Automobile Capital_Goods -inance relecom Banking Power **Sement** Chemical Infrastruct**ure** -5 -10 -15 Index= Avg of Nifty+Banknifty+Finnifty

Sectoral Activity

- Last week, Cement, Technology, Textile, Realty and Telecom sectors saw Open Interest addition. Top names included ACC, AMBUJACEM, MINDTREE, LTTS, ABFRL, SRF, DLF, GODREJPROP, INDUSTOWER and BHARTIARTL.
- 2. **Infrastructure and Metals** sectors saw Open Interest unwinding on the back of short covering in the stocks.
- 3. In the **Banking** space, **RBLBANK**, **BANDHANBNK**, and **BANKBARODA** saw short build up, while short covering seen in **AUBANK**, **KOTAKBANK**, **ICICIBANK**, **HDFCBANK** and **SBIN**.
- This week, some buying can be seen in SIEMENS, ALKEM, MCDOWELL-N, GRANULES, HCLTECH, BATAINDIA, and COLPAL while selling pressure can be seen in BANDHANBNK, and BAJAJ-AUTO.
- From sector space, Cement, Technology, Metals, Banking, Telecom, Textile and Pharma stocks are likely to remain in focus in the forthcoming week.



Stocks to Watch Out (Weekly)



Long Unwinding			
Symbol	Price	OI Change	Price Change
LALPATHLAB	3,422.20	-13%	-1%
PFIZER	5,673.60	-13%	-1%
MGL	1,154.60	-7%	-2%
ADANIENT	1,399.85	-4%	-3%

Short Build-up			
Symbol	Price	OI Change	Price Change
COROMANDEL	866.80	76%	-3%
ICICIGI	1,528.20	26%	-3%
TRENT	883.15	20%	-3%
BANDHANBNK	308.60	16%	-3%

Short covering			
Symbol	Price	OI Change	Price Change
GRANULES	382.80	-21%	4%
NMDC	179.40	-18%	5%
PFC	127.95	-15%	5%
AUBANK	1,232.00	-14%	3%

Weekly Recommendation

SIEMENS (2019.45) - The stock has seen open Interest addition of 17.77% along with positive price action indicating long build-up. The stock can be bought in the range of 2018-2020 with a stop loss of 1980 on closing basis for a target of 2120.

Target: 2120 Stop Loss: 1980

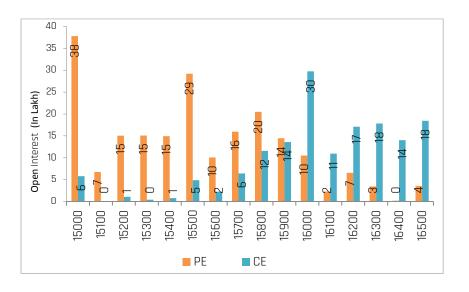
COLPAL (1748.65) - The stock has seen open Interest unwinding of 4.31% along with positive price action indicating short covering. The stock can be bought in the range of 1730-1735 with a stop loss of 1695 on closing basis for a target of 1800.

Target: 1800 Stop Loss: 1695

BAJAJ-AUTO (3944.35) - The stock has seen open Interest additions of 14.53% along with negative price action indicating short build up. The stock can be sold in the range of 3980-4000 with a stop loss of 4150 on closing basis for a target of 3800.

Target: 3800 Stop Loss: 4150

Nifty Options Snapshot



From the OI Concentration (29-July Series), Maximum addition of open interest on the call options front exists at the strike prices of 16000, and 16500 (with nearly 29.73 lacs and 18.44 lacs, shares outstanding respectively). This indicates that these levels would act as the resistance zone on the upside. On the Put options front, maximum addition of open interest is at the strike prices of 15500 and 15000 (with nearly 29.20 lacs, and 37.80 lacs shares outstanding respectively), indicating that these levels would act as the stronger support zone on the downside.



19 July 2021

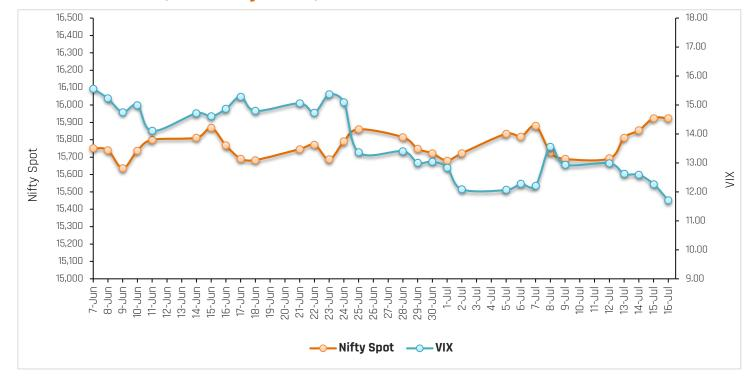
FII Stats (5 Days Trend)

(Rs. Cr.)	16-July	15-July	14-July	13-July	12-July
INDEX FUTURES	-1109.17	705.52	277.78	2572.74	719.04
INDEX OPTIONS	922.49	2515.87	100.17	-6323.46	-2757.01
STOCK FUTURES	500.89	153.98	44.80	794.13	-33.21
STOCK OPTIONS	-79.99	-10.93	-221.54	3.57	-161.69

FII Open Interest Activity (Long & Short Ratio)

Date	Index Fut: Long/Short	Index Option: Long /Short	Index put: long /Short	Stock Fut Long/Short
9-Jul	1.22	1.46	2.28	0.97
12-Jul	1.39	1.37	2.14	0.97
13-Jul	2.35	1.48	1.64	0.99
14-Jul	2.42	1.49	1.60	0.99
15-Jul	2.73	1.99	1.91	0.99
16-Jul	2.18	1.55	1.84	1.00

NIFTY VS INDIA VIX (Last 30 Days Trend)



Observation: Any rise in India Vix this week would lead to either side movement in the Index. As per the above chart, India Vix has strong support at around 11.00 and resistance stands at 15.00.

Weekly Advance Decline Ratio (Nifty Stocks)

Advances	29
Declines	16
Unchanged	05

19 July 2021



ACMIIL Retail Research Products

Informational Products	Recommendation Products
Morning Notes	Momentum calls
Equi-Tea	Smart Delivery trades
Market Watch	Positional technical calls
Investor First	Investment ideas
Preview	Master trades High & Medium Risk
Market Pulse	Techno Funda
RBI Monetary Policy	Stock Basket
Budget Report	Mutual fund model portfolios
Weekly Derivatives Synopsis	Portfolio Doctor
Rollover Snapshot	
Rollover Analysis (Monthly)	

For More Information on Retail Research Products please visit

https://www.investmentz.com/research-services



Retail Research Desk:

Email: retailresearch@acm.co.in

Research Analyst Registration Number:

INH000002483

CIN: U65990MH1993PLC075388

An ISO 9001:2015 Certified Company

Download Investmentz app:



Follow us on:





Information pertaining to Asit C. Mehta Investment Interrmediates Limited (ACMIIL):

ACMIIL is a SEBI registered Stock Broker, Merchant Banker, Portfolio Manager and Depository Participant. It is also a AMFI registered Mutual Fund Distributor. It does not have any disciplinary history. Its associate/group companies are Asit C. Mehta Commodity Services Limited, Asit C. Mehta Realty Services Pvt. Ltd, Asit C. Mehta Forex Pvt. Ltd, Nucleus IT Enabled Services, Asit C. Mehta Financial Services Limited (all providing services other than stock broking, merchant banking and portfolio management services.).

Disclosures

ACMIIL/its associates and its Research analysts have no financial interest in the companies covered on the report. ACMIIL/its associates and Research analysts did not have actual/beneficial ownership of one per cent or more in the companies being covered at the end of month immediately preceding the date of publication of the research report. ACMIIL/its associates or Research analysts have no material conflict of interest, have not received any compensation/benefits for any reason (including investment banking/ merchant banking or brokerage services) from either the companies concerned/third parties with respect to the companies covered in the past 12 months. ACMIIL/its associates and research analysts have neither managed or co-managed any public offering of securities of the companies covered nor engaged in market making activity for the companies being covered. Further, the companies covered neither are/nor were a client during the 12 months preceding the date of the research report. Further, the Research analyst/s covering the companies covered herein have not served as an officer/director or employee of the companies being covered

Disclaimer:

This report is based on information that we consider reliable, but we do not represent that it is accurate or complete and it should not be relied upon such. ACMIIL or any of its affiliates or employees shall not be in any way responsible for any loss or damage that may arise to any person from any inadvertent error in the information contained in the report. To enhance transparency we have incorporated a Disclosure of Interest Statement in this document. This should however not be treated as endorsement of the views expressed in the report.

You are also requested to refer to the disclaimer (which is deemed to be part and parcel and is applicable to this research report as well): http://www.investmentz.com/disclaimer