### 20 September 2021

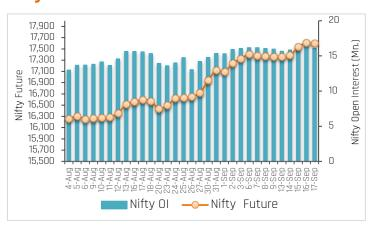
20 September	2021		
PARTICULARS	Last Closing	Previous Week	% Change
NIFTY SPOT	17585	17369	1.24
NIFTY FUTURES	17603	17364	1.38
BANKNIFTY SPOT	37812	36683	3.08
BANKNIFTY FUTURES	37850	36773	2.93
NIFTY PCR	1.15	1.45	-20.69
NIFTY PCR-VOL	0.95	0.96	-1.04
NIFTY OI(In Mn)	16.08	15.97	0.69
BANKNIFTY OI(In Mn)	1.99	1.91	4.19
INDIA VIX	15.23	13.94	9.25
NIFTY BASIS POINTS	18.00	-4.95	463.64

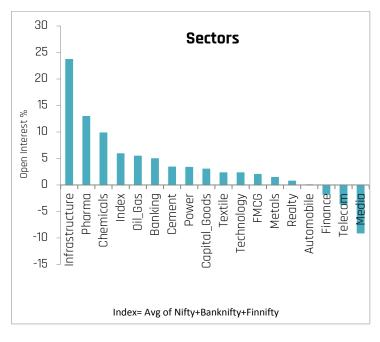
# INVESTMENTZ INVESTOR FIRST BY ASIT C, MEHTA INVESTMENT INTERRMEDIATES LTD

### **Index Outlook**

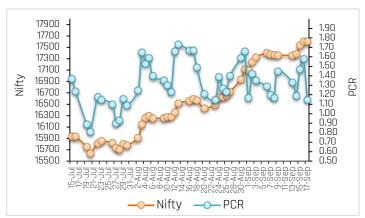
Last week, the domestic benchmark index scaled a record high of 17792, supported by favorable economic data and government reforms in telecommunications and banking, as well as a production-linked incentive (PLI) for the automobile sector. Finally, the Nifty Future managed to close above the 17,500 mark at 17603 up by 1.38% (WoW) with an addition in open interest of 0.69% (WoW) indicating neutral bias for the short term. During the week, India VIX shoots up by 9.23% and closed at 15.23%, indicating volatile swings in the market ahead. Another derivatives indicator, Nifty Put-Call ratio currently stands at 1.45, up 7.41% (WoW). Technically, the index has created a bearish dark cover cloud candlestick pattern on daily scale, which is a bearish pattern. As per this pattern, a daily close below 17537 will trigger profit booking. On the downside, 17200 and 17000 will act as support points. On the higher side, 17800 and 18000 will act as strong resistance points for the index. Going forward, a new variant of Covid-19 cases, progress of the vaccine drive, US Fed meet, progress of monsoon, Rupee movement against the Dollar, bond yields movement, Fii's flow, global cues, and crude oil price movement will dictate the trend on the bourses next week.

### **Nifty OI Trend**





### **Nifty Fut Vs Pcr**



### **Sectoral Activity**

- Last week, Infrastructure, Pharma, Chemicals, Oil&Gas and Cement sectors saw Open Interest addition. Top names included IRCTC, ADANIENT, IPCALAB, SYNGENE, NAVINFLUOR, PIIND, GUJGASLTD, MGL, RAMCOCEM and SHREECEM.
- 2. **Media and Telecom** sector saw Open Interest unwinding on the back of short covering in the stocks.
- In the Banking space, HDFCBANK, PNB, RBLBANK, INDUSINDBK, BANKBARODA and BANDHANBNK saw long build up, while short covering seen in KOTAKBANK, and CANBK.
- This week, some buying can be seen in SYNGENE, HDFCBANK, AMARAJABAT, HDFCLIFE, TVSMOTOR, ITC and VOLTAS while selling pressure can be seen in LUPIN, SAIL, and INDHOTEL.
- From sector space, Telecom, Finance, Banking, Media, Automobile, Power and Cement stocks are likely to remain in focus in the forthcoming week.



## Stocks to Watch Out (Weekly)



Long Unwinding			
Symbol	Price	OI Change	Price Change
NATIONALUM	93.20	-15%	-4%
CUMMINSIND	1,009.20	-15%	-3%
ACC	2,394.20	-4%	-3%
TRENT	983.95	-4%	-4%

Short Build-up			
Symbol	Price	OI Change	Price Change
NAVINFLUOR	3,875.00	54%	-2%
ADANIENT	1,486.35	52%	-4%
LALPATHLAB	3,994.90	37%	-3%
GUJGASLTD	663.65	32%	-3%

Short covering			
Symbol	Price	OI Change	Price Change
ZEEL	256.70	-29%	40%
KOTAKBANK	2,002.70	-24%	10%
BOSCHLTD	15,070.30	-18%	5%
HEROMOTOCO	2,931.70	-15%	5%

### **Weekly Recommendation**

**ITC (231.55) -** The stock has seen open Interest addition of 7.97% along with positive price action indicating long build-up. The stock can be bought in the range of 229–230 with a stop loss of 224 on closing basis for a target of 242.

#### Target: 242 Stop Loss: 224

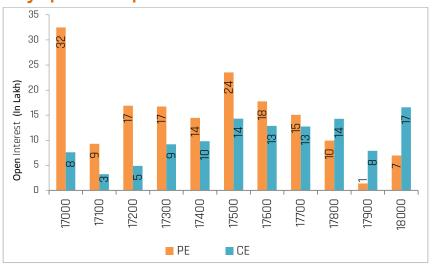
**HDFCBANK (1579.15)** - The stock has seen open Interest addition of 15.32% along with positive price action indicating long build-up. The stock can be bought in the range of 1560-1565 with a stop loss of 1510 on closing basis for a target of 1620-1650.

#### Target: 1650 Stop Loss: 1510

**SAIL (113.15) -** The stock has seen open Interest addition of 5.16% along with negative price action indicating short build-up. The stock can be sold in the range of 115-116 with a stop loss of 120 on closing basis for a target of 105.

Target: 105 Stop Loss: 120

#### **Nifty Options Snapshot**



From the OI Concentration (30-Sep Series), Maximum addition of open interest on the call options front exists at the strike prices of 17800 and 18000 (with nearly 14.28 lacs, and 16.58 lacs shares outstanding respectively). This indicates that 18000 level would act as the resistance zone on the upside. On the Put options front, maximum addition of open interest is at the strike prices of 17500, and 17000 (with nearly 23.51 lacs, and 32.48 lacs shares outstanding respectively), indicating that these levels would act as the stronger support zone on the downside.



# 20 September 2021

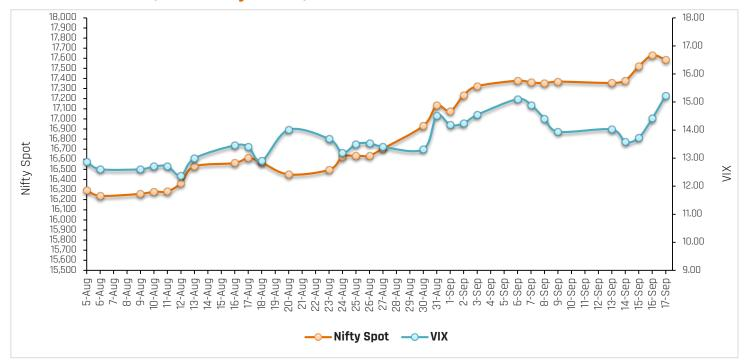
### FII Stats (5 Days Trend)

(Rs. Cr.)	17-Sep	16-Sep	15-Sep	14-Sep	13-Sep
INDEX FUTURES	2067.06	234.75	170.66	-197.00	-646.57
INDEX OPTIONS	2800.93	1032.27	1300.34	-1314.74	-556.76
STOCK FUTURES	-575.66	-1877.95	-254.90	-196.16	-1159.82
STOCK OPTIONS	-628.00	-214.96	130.85	-102.29	-27.72

### FII Open Interest Activity (Long & Short Ratio)

Date	Index Fut: Long/Short	Index Option: Long /Short	Index put: long /Short	Stock Fut Long/Short
9-Sep	1.73	2.33	1.85	1.53
13-Sep	1.55	1.82	1.74	1.50
14-Sep	1.51	1.60	1.72	1.50
15-Sep	1.53	1.68	1.56	1.49
16-Sep	1.59	2.32	1.73	1.45
17-Sep	2.10	1.82	1.64	1.44

### NIFTY VS INDIA VIX (Last 30 Days Trend)



Observation: Any rise in India Vix this week would lead to either side movement in the Index. As per the above chart, India Vix has strong support at around 13.00 and resistance stands at 16.00.

### Weekly Advance Decline Ratio (Nifty Stocks)

Advances	30
Declines	12
Unchanged	08

### 20 September 2021



#### **ACMIL Retail Research Products**

Informational Products	Recommendation Products
Morning Notes	Momentum calls
Market Watch	Smart Delivery trades
Investor First	Positional technical calls
Preview	Investment ideas
Market Pulse	Master trades High & Medium Risk
RBI Monetary Policy	Techno Funda
Budget Report	Stock Basket
Weekly Derivatives Synopsis	Mutual fund model portfolios
Rollover Snapshot	Portfolio Doctor
Rollover Analysis (Monthly)	

For More Information on Retail Research Products please visit

https://www.investmentz.com/research-services



#### **Retail Research Desk:**

Email: retailresearch@acm.co.in

Research Analyst Registration Number: INH000002483

CIN: U65990MH1993PLC075388

An ISO 9001:2015 Certified Company

#### **Download Investmentz app:**



#### Follow us on:





 $Information\ pertaining\ to\ Asit\ C.\ Mehta\ Investment\ Interrmediates\ Limited\ (ACMIIL):$ 

ACMIIL is a SEBI registered Stock Broker, Merchant Banker, Portfolio Manager and Depository Participant. It is also a AMFI registered Mutual Fund Distributor. It does not have any disciplinary history. Its associate/group companies are Asit C. Mehta Commodity Services Limited, Asit C. Mehta Realty Services Pvt. Ltd, Asit C. Mehta Forex Pvt. Ltd, Nucleus IT Enabled Services , Asit C. Mehta Financial Services Limited (all providing services other than stock broking, merchant banking and portfolio management services.).

#### Disclosures

ACMIIL/its associates and its Research analysts have no financial interest in the companies covered on the report. ACMIIL/its associates and Research analysts did not have actual/beneficial ownership of one per cent or more in the companies being covered at the end of month immediately preceding the date of publication of the research report. ACMIIL/its associates or Research analysts have no material conflict of interest, have not received any compensation/benefits for any reason (including investment banking/ merchant banking or brokerage services) from either the companies concerned/third parties with respect to the companies covered in the past 12 months. ACMIIL/its associates and research analysts have neither managed or co-managed any public offering of securities of the companies covered nor engaged in market making activity for the companies being covered. Further, the companies covered neither are/nor were a client during the 12 months preceding the date of the research report. Further, the Research analyst/s covering the companies covered herein have not served as an officer/director or employee of the companies being covered

#### Disclaimer

This report is based on information that we consider reliable, but we do not represent that it is accurate or complete and it should not be relied upon such. ACMIIL or any of its affiliates or employees shall not be in any way responsible for any loss or damage that may arise to any person from any inadvertent error in the information contained in the report. To enhance transparency we have incorporated a Disclosure of Interest Statement in this document. This should however not be treated as endorsement of the views expressed in the report.

You are also requested to refer to the disclaimer (which is deemed to be part and parcel and is applicable to this research report as well): http://www.investmentz.com/disclaimer