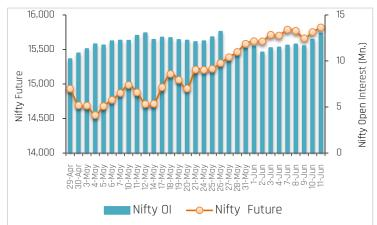
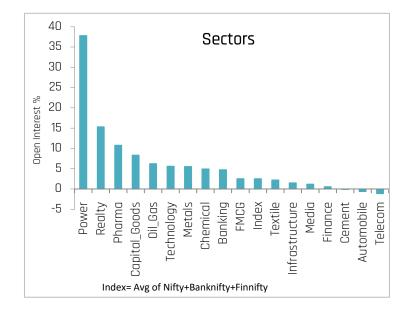


14 June 2021

PARTICULARS	Last Closing	Previous Week	% Change
NIFTY SPOT	15799	15670	0.82
NIFTY FUTURES	15817	15701	0.74
BANKNIFTY SPOT	35047	35292	-0.69
BANKNIFTY FUTURES	35169	35509	-0,96
NIFTY PCR	1.35	1.30	3.85
NIFTY PCR-VOL	0.98	0.95	3.16
NIFTY OI(In Mn)	13.01	11.50	13.13
BANKNIFTY OI(In Mn)	1.85	1.91	-3,40
INDIA VIX	14.10	15.94	-11.53
NIFTY BASIS POINTS	17.95	30.60	-41.34

Nifty OI Trend



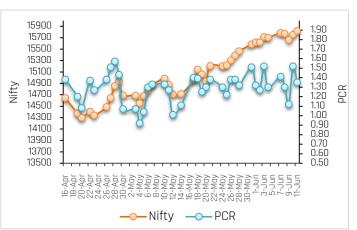




Index Outlook

Last week, the Indian equity indices continue their bull run for the fourth consecutive week and Nifty registered a record all-time high of 15835, on the back of positive global cues, ease of lockdown in several parts of India, in line with corporate earnings for March quarter, progress in coronavirus vaccine along with consistent improvement in COVID-19 cases boosted the investor sentiment. Finally, the Nifty Future settled above 15,800 marks, at 15817 up by 0.74% (WoW) with an addition in open interest of 13.13% (WoW) indicating neutral to positive bias for the short term. The India VIX cooled off by 11.53% and closed at 14.10% during the week. Technically, the index has crossed its previous all-time high of 15431 and sustains above it suggesting strength. Thus, as long as the index holds above 15400 levels, the index could test the levels of 16000-16200. Any dip around 15500-15400 levels should be used for creating long positions. On the daily scale, the index has formed a doji candlestick pattern, which indicates uncertainty in the near term. On the lower side, 15400 will act as strong support for the index whereas 16000 and 16200 will act as strong resistance points for the index in the short term. Going forward, a new variant of Covid-19 cases, the impact of relaxation of lockdown in several states, progress of the vaccine drive, progress of monsoon, Rupee movement against the Dollar, bond yields movement, Fii's flow, Q4FY21 earnings, global cues, and crude oil price movement will dictate the trend on the bourses next week.

Nifty Fut Vs Pcr



Sectoral Activity

- Last week, Power, Realty, Pharma, Capital goods, and Oil&Gas sectors saw Open Interest addition. Top names included TORNTPOWER, RECTLD, DLF, GODREJPROP, PFIZER, AUROPHARMA, HAVELLS, VOLTAS, PETRONET, and MGL.
- TELECOM sector saw Open Interest unwinding on the back of short covering in the stocks.
- 3. In the **Banking** space, **CUB** and **BANDHANBNK** saw long build up, **FEDERALBNK** and **HDFCBANK** saw short build up, while short covering seen in **BANKBARODA**, and **RBLBANK**.
- 4. This week, some buying can be seen in **IRCTC, RECLTD, MGL, PIDILITIND, COALINDIA, POWERGRID, UBL** and **TECHM** while selling pressure can be seen in **PETRONET, LT and FEDERALBNK.**
- 5. From sector space, **Technology**, **Power**, **Pharma**, **Chemical**, **Realty**, **Banking**, **and FMCG** stocks are likely to remain in focus in the forthcoming week.

14 June 2021

Stocks to Watch Out (Weekly)

Long Build-up				
Symbol	Price	OI Change	Price Change	Sym
TORNTPOWER	461.30	129%	8%	BAJ
PFIZER	5,562.75	118%	7%	СНО
IRCTC	2,100.50	75%	9%	BAJ
BATAINDIA	1,638.25	40%	5%	ONG

Short Build-up				
Symbol	Price	OI Change	Price Change	
PETRONET	232.80	43%	-5%	
HAVELLS	1,018.35	35%	-4%	
NMDC	184.80	32%	-5%	
VOLTAS	1,050.90	27%	-5%	

Long Unwinding				
Symbol	Price	OI Change	Price Change	
BAJAJFINSV	11,930.35	-10%	-2%	
CHOLAFIN	564.95	-9%	-2%	
BAJAJ-AUTO	4,182.25	-6%	-2%	
ONGC	123.70	-5%	-2%	

BY ASIT C, MEHTA INVESTMENT INTERRMEDIATES LTD

Short covering				
Symbol	Price	OI Change	Price Change	
COFORGE	3,987.60	-18%	8%	
IBULHSGFIN	287.55	-17%	9%	
BIOCON	416.80	-14%	8%	
APOLLOTYRE	238.85	-14%	3%	

Weekly Recommendation

RECLTD (162.20) - The stock has seen Open Interest addition of 30.35% along with positive price action indicating long build up. The stock can be bought in the range of 160-161 with a stop loss of 155 on closing basis for a target of 170-172.

Target: 172 Stop Loss: 155

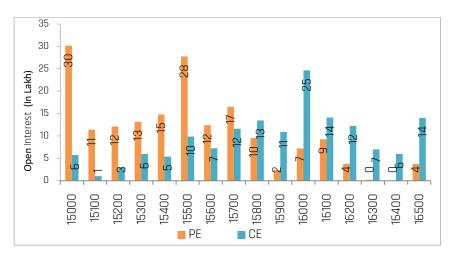
COALINDIA (163.30) - The stock has seen Open Interest addition of 21.34% along with positive price action indicating long build up. The stock can be bought in the range of 160-162 with a stop loss of 155 on closing basis for a target of 170-175.

Target: 175 Stop Loss: 155

PETRONET (232.80) - The stock has seen Open Interest addition of 42.98% along with negative price action indicating short build up. The stock can be sold in the range of 234.5-236.5 with a stop loss of 240.5 on closing basis for a target of 228-225.

Target: 225 Stop Loss: 240.5

Nifty Options Snapshot



From the OI Concentration (24-June Series), Maximum addition of open interest on the call options front exists at the strike prices of 16000, and 16100 (with nearly 24.64 lacs and 14.11 lacs, shares outstanding respectively). This indicates that these levels would act as the resistance zone on the upside. On the Put options front, maximum addition of open interest is at the strike prices of 15500 and 15000 (with nearly 27.78 lacs, and 30.16 lacs shares outstanding respectively), indicating that these levels would act as the stronger support zone on the downside.

INVESTOR FIRST

14 June 2021

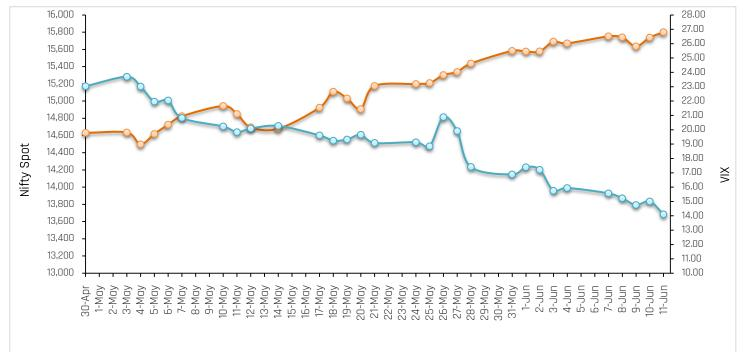
FII Stats (5 Days Trend)

(Rs, Cr.)	11-June	10-June	09-June	08-June	07-June
INDEX FUTURES	-121.70	-944.27	536.55	-67.38	515.00
INDEX OPTIONS	-655.61	-984.81	-7821.49	857.95	2563.78
STOCK FUTURES	183.95	1461.54	-69.6	-523.92	-753.93
STOCK OPTIONS	-72.47	41.17	-340.62	-221.02	0.31

FII Open Interest Activity (Long & Short Ratio)

Date	Index Fut: Long/Short	Index Option: Long /Short	Index put: long /Short	Stock Fut Long/Short
4-Jun	4.56	1.55	1.86	1.00
7-Jun	5.43	1.59	1.82	0.99
8-Jun	5.21	1.48	1.89	0.98
9-Jun	6.00	1.31	1.66	0.99
10-Jun	4.70	2.13	1.93	1.01
11-Jun	4.85	1.55	1.80	1.02

NIFTY VS INDIA VIX (Last 30 Days Trend)



Observation: Any rise in India Vix this week would lead to either side movement in the Index. As per the above chart, India Vix has strong support at around 12.00 and resistance stands at 21.00.

Weekly Advance Decline Ratio (Nifty Stocks)

Advances	28
Declines	12
Unchanged	10

14 June 2021



ACMIIL Retail Research Products

Informational Products	Recommendation Products	
Morning Notes	Momentum calls	
Equi-Tea	Smart Delivery trades	
Market Watch	Positional technical calls	
Investor First	Investment ideas	
Preview	Master trades High & Medium Risk	
Market Pulse	Techno Funda	
RBI Monetary Policy	Stock Basket	
Budget Report	Mutual fund model portfolios	
Weekly Derivatives Synopsis	Portfolio Doctor	
Rollover Snapshot		
Rollover Analysis (Monthly)		
For More Information on Retail Research Products please visit		
http://www.investmentz.com/research-report/		

Asit C. Mehta INVESTMENT INTERRMEDIATES LTD.

Retail Research Desk:

Email: retailresearch@acm.co.in Research Analyst Registration Number: INH000002483 CIN: U65990MH1993PLC075388 An ISO 9001:2015 Certified Company

Follow us on:





Information pertaining to Asit C. Mehta Investment Interrmediates Limited (ACMIIL):

ACMIIL is a SEBI registered Stock Broker, Merchant Banker, Portfolio Manager and Depository Participant. It is also a AMFI registered Mutual Fund Distributor. It does not have any disciplinary history. Its associate/group companies are Asit C. Mehta Commodity Services Limited, Asit C. Mehta Realty Services Pvt. Ltd, Asit C. Mehta Forex Pvt. Ltd, Nucleus IT Enabled Services , Asit C. Mehta Financial Services Limited (all providing services other than stock broking,merchant banking and portfolio management services.).

ACMIIL/its associates and its Research analysts have no financial interest in the companies covered on the report. ACMIIL/its associates and Research analysts did not have actual/beneficial ownership of one per cent or more in the companies being covered at the end of month immediately preceding the date of publication of the research report. ACMIIL/its associates or Research analysts have no material conflict of interest, have not received any compensation/benefits for any reason (including investment banking/ merchant banking or brokerage services) from either the companies concerned/third parties with respect to the companies covered in the past 12 months. ACMIIL/its associates and research analysts have neither managed or co-managed any public offering of securities of the companies covered nor engaged in market making activity for the companies being covered. Further, the companies covered neither are/nor were a client during the 12 months preceding the date of the research report. Further, the Research analyst/s covering the companies covered herein have not served as an officer/director or employee of the companies being covered

Disclaimer:

Disclosures

This report is based on information that we consider reliable, but we do not represent that it is accurate or complete and it should not be relied upon such. ACMIIL or any of its affiliates or employees shall not be in any way responsible for any loss or damage that may arise to any person from any inadvertent error in the information contained in the report. To enhance transparency we have incorporated a Disclosure of Interest Statement in this document. This should however not be treated as endorsement of the views expressed in the report.

You are also requested to refer to the disclaimer (which is deemed to be part and parcel and is applicable to this research report as well) : http://www.investmentz.com/disclaimer