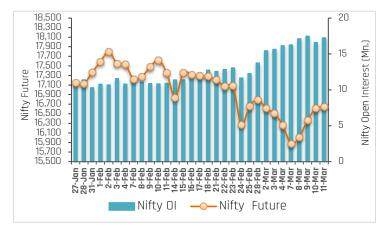
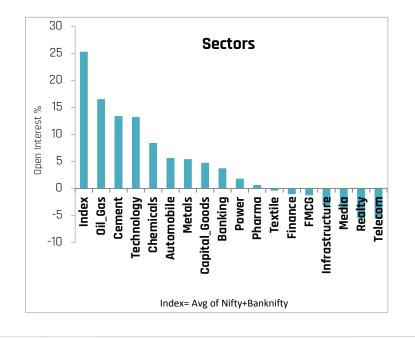


## 14-Mar-22

PARTICULARS	Last Closing	Previous Week	% Change
NIFTY SPOT	16,630	16,245	2.37
NIFTY FUTURES	16,648	16,259	2.39
BANKNIFTY SPOT	34,546	34,408	0.40
BANKNIFTY FUTURES	34,596	34,455	0.41
NIFTY PCR	1.03	0.85	21.18
NIFTY PCR-VOL	0.91	0.76	19.74
NIFTY OI(In Mn)	17.25	16.17	6.68
BANKNIFTY OI(In Mn)	6.25	4.35	43.68
INDIA VIX	25.35	27.96	-9.33
NIFTY BASIS POINTS	17.30	13.60	27.21

## **Nifty OI Trend**

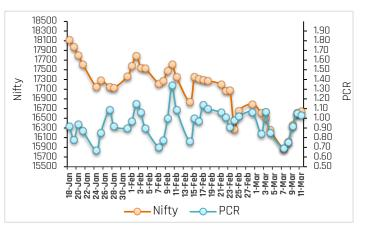




## Index Outlook

Last week, the domestic equity benchmark indices recovered quickly after a severe drop amid global volatility. Hopes for a deescalation between Russia and Ukraine, dropping crude prices, and the BJP's stunning victory in four states election boosted sentiment. Finally, Nifty Future closed on positive note at 16648 up by 2.39% (WoW) with an addition in open interest of 6.68% (WoW) indicating neutral to positive bias for short term. During the week, India VIX cool off by 9.33% and closed at 25.35%, expecting volatility will remain high due to the geopolitical tension. Another derivatives indicator, Nifty Put-Call ratio currently stands at 1.03, up by 21.18% (WoW). Technically, the index has formed a bullish engulfing candlestick pattern on a weekly chart. However, the index failed to cross the bearish gap zone (16705-17027) formed on February 24. Furthermore, the 34 DEMA is close to 16923, and the 200 DSMA is placed close to 16967. Thus, 16950–17050 will act as a critical resistance zone for the short term, whereas, 16000 and 15700 will be act as support points for short term. Going forward, Covid-19 cases, geopolitical tensions between Russia and Ukraine, Rupee movement against the Dollar, bond yields movement, economic data, Federal Reserve rate decision, Fii's flow, global cues, and crude oil price movement will dictate the trend on the bourses next week.

### Nifty FutVsPcr



## **Sectoral Activity**

- Last week, Oil&Gas, Cement, Technology, Automobile, and Chemicals sectors saw open interest addition. Top names included GSPL, ONGC, SHREECEM, JKCEMENT, COFORGE, MCX, MOTHERSUMI, BAJAJ-AUTO, CHAMBLFERT and GNFC.
- Telecom, Realty and Media sector saw open interest unwinding on the back of short covering in stocks.
- In the Banking space, HDFCBANK, BANKBARODA, IDFCFIRSTB, RBLBANK, SBIN and CANBK saw long build up, while short covering seen in FEDERALBNK, AUBANK, and CUB..
- This week, some buying can be seen in BEL, HDFCBANK, AARTIIND, SRF, MPHASIS and HDFCAMC while selling pressure can be seen in MOTHERSUMI, MFSL, and GUJGASLTD.
- From sector space, Chemicals, Metals, Technology, Cement, Banking, Telecom, and Oil&Gas stocks are likely to remain in focus in the forthcoming week.

## 14-Mar-22

## Stocks to Watch Out (Weekly)

Long Build-up				
Symbol	Price	OI Change	Price Change	
ONGC	175.20	65%	8%	
CHAMBLFERT	425.00	38%	10%	
GNFC	708.85	33%	18%	
ATUL	9,555.15	30%	12%	

Short Build-up				
Symbol	Price	OI Change	Price Change	
COFORGE	4,312.85	249%	-7%	
JKCEMENT	2,306.35	76%	-12%	
WHIRLPOOL	1,579.85	47%	-3%	
MOTHERSUMI	131.85	45%	-4%	

Long Unwinding				
Symbol	Price	OI Change	Price Change	
ABB	2,129.10	-35%	-2%	
BRITANNIA	3,213.55	-1%	-5%	

Short covering				
Symbol	Price	OI Change	Price Change	
CUB	123.80	-23%	5%	
ALKEM	3,394.30	-20%	7%	
LTTS	4,962.75	-19%	7%	
NAVINFLUOR	3,867.20	-18%	8%	

### Weekly Recommendation

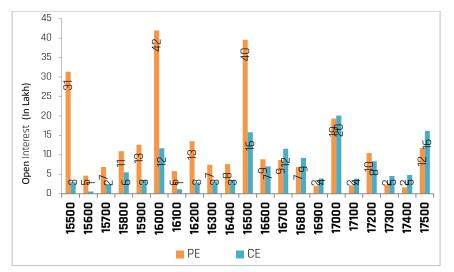
**SRF (2261.65)** -The stock has seen open interest addition of 8.58% along with positive price action indicating long build-up. The stock can be bought in the range of 2260-2264 with a stop loss of 2228 on closing basis for a target of 2300-2340.

Target: 2340 Stop Loss: 2228

**MOTHERSUMI (131.85)** - The stock has seen open interest addition of 44.73% along with negative price action indicating short buildup. The stock can be sold in the range of 133-135 with a stop loss of 139 on closing basis for a target of 127-124.

#### Target: 124 Stop Loss: 139

## Nifty Options Snapshot



From the OI Concentration (31-Mar Series), Maximum addition of open interest on the call options front exists at the strike prices of 16500, 17000 and 17500 (with nearly 15.79 lacs, 20.07 lacs, and 15.14 lacs shares outstanding respectively). This indicates that 17000 and 17500 levels would act as the resistance zone on the upside. On the Put options front, maximum addition of open interest is at the strike prices of 16500, 16000 and 15500 (with nearly 39.60 lacs, 41.97 lacs and 31.35 lacs shares outstanding respectively), indicating that 16000 and 15500 levels would act as the stronger support zone on the downside.





## 14-Mar-22

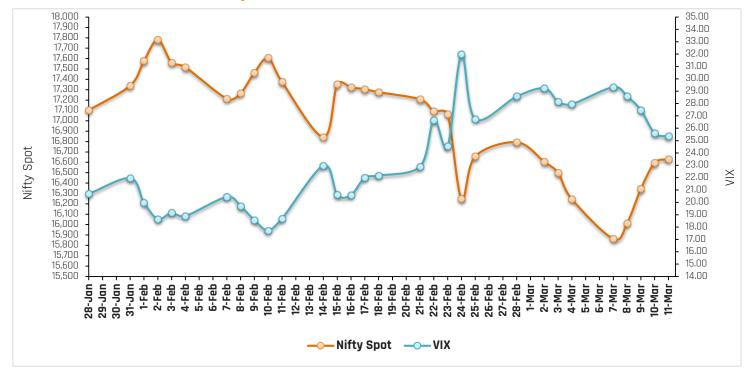
## FII Stats (5 Days Trend)

(Rs. Cr.)	11-Mar	10-Mar	09-Mar	08-Mar	07-Mar
INDEX FUTURES	427.82	1570.27	677.85	-1008.34	-1762.15
INDEX OPTIONS	-108.54	839.52	1358.96	5515.04	2797.10
STOCK FUTURES	847.98	728.87	-178.80	-986.93	-720.11
STOCK OPTIONS	88.6	-154.80	-151.07	1.58	-122,45

## FII Open Interest Activity (Long& Short Ratio)

Date	Index Fut: Long/Short	Index Option: Long /Short	Index put: long /Short	Stock Fut Long/Short
4-Mar	0.77	1.44	1.98	1.46
7-Mar	0.65	1.31	2.03	1.44
8-Mar	0.61	1.35	2.01	1.42
9-Mar	0.65	1.48	1.93	1.43
10-Mar	0.74	1.57	2.01	1.44
11-Mar	0.76	1.54	1.85	1.47

## NIFTY VS INDIA VIX (Last 30 Days Trend)



Observation: Any rise in India Vix this week would lead to either side movement in the Index. As per the above chart, India Vix has strong support at around 21.00 and resistance stands at 32.00.

## Weekly Advance Decline Ratio (Nifty Stocks)

Advances	35
Declines	07
Unchanged	08





ACMIIL Retail Research Products

Informational Products	Recommendation Products
Morning Notes	Momentum calls
Market Watch	Smart Delivery trades
Investor First	Positional technical calls
Preview	Investment ideas
Market Pulse	Master trades High & Medium Risk
RBI Monetary Policy	Techno Funda
Budget Report	Stock Basket
Weekly Derivatives Synopsis	Mutual fund model portfolios
Rollover Snapshot	Portfolio Doctor
Rollover Analysis (Monthly)	

For More Information on Retail Research Products please visit

https://www.investmentz.com/research-services



### **Retail Research Desk:**

#### Email: retailresearch@acm.co.in

Research Analyst Registration Number: INH000002483 CIN: U65990MH1993PLC075388

**Download Investmentz app:** 



Follow us on:





#### Information pertaining to Asit C. Mehta Investment Interrmediates Limited (ACMIIL):

ACMIIL is a SEBI registered Stock Broker, Merchant Banker, Portfolio Manager and Depository Participant. It is also a AMFI registered Mutual Fund Distributor. It does not have any disciplinary history. Its associate/group companies are Asit C. Mehta Commodity Services Limited, Asit C. Mehta Realty Services Pvt. Ltd, Asit C. Mehta Forex Pvt. Ltd, Nucleus IT Enabled Services ,Asit C. Mehta Financial Services Limited (all providing services other than stock broking,merchant banking and portfolio management services.). **Disclosures** 

ACMIIL/its associates and its Research analysts have no financial interest in the companies covered on the report. ACMIIL/its associates and Research analysts did not have actual/beneficial ownership of one per cent or more in the companies being covered at the end of month immediately preceding the date of publication of the research report. ACMIIL/its associates or Research analysts have no material conflict of interest, have not received any compensation/benefits for any reason (including investment banking/ merchant banking or brokerage services) from either the companies concerned/third parties with respect to the companies covered in the past 12 months. ACMIIL/its associates and research analysts haveneither managed or co-managed any public offering of securities of the companies covered nor engaged in market making activity for the companies being covered. Further, the companies covered neither are/nor were a client during the 12 months preceding the date of the research report. Further, the Research analysts covering the companies covered herein have not served as an officer/director or employee of the companies covered

#### Disclaimer:

This report is based on information that we consider reliable, but we do not represent that it is accurate or complete and it should not be relied upon such. ACMIIL or any of its affiliates or employees shall not be in any way responsible for any loss or damage that may arise to any person from any inadvertent error in the information contained in the report. To enhance transparency we have incorporated a Disclosure of Interest Statement in this document. This should however not be treated as endorsement of the views expressed in the report.