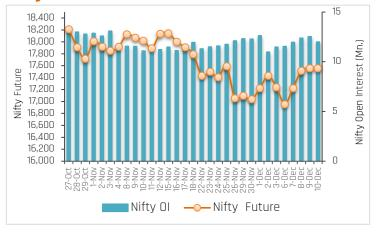
13-Dec-21

PARTICULARS	Last Closing	Previous Week	% Change
NIFTY SPOT	17511	17197	1.83
NIFTY FUTURES	17559	17239	1.86
BANKNIFTY SPOT	37106	36197	2.51
BANKNIFTY FUTURES	37246	36350	2.46
NIFTY PCR	1.28	0.91	40,66
NIFTY PCR-VOL	0.92	0.96	-4.17
NIFTY OI(In Mn)	12.21	12.01	1.67
BANKNIFTY OI(In Mn)	2.41	2.62	-8.02
INDIA VIX	16.06	18.46	-13.00
NIFTY BASIS POINTS	48.05	42.30	13,59

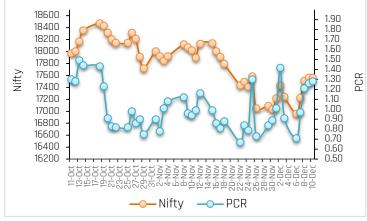
Index Outlook

Despite the volatility, the benchmark index Nifty maintained its winning streak in the second week of December. The market began the week on a negative note due to weak global cues and concerns over a new Covid strain Omicron, but it manages to recovered in the following two sessions as fears of a new virus faded. Moreover, the investors sentiments were boosted as RBI keeps key rates unchanged and maintained an accommodative stance. Finally, the Nifty Future settled above the psychological levels of 17,500, at 17559 up by 1.86% (WoW) with an addition in open interest of 1.67% (WoW) indicating neutral to positive bias for short term. During the week, India VIX down by 13.0% and closed at 16.06%, expecting volatility will remain high due to new Covid variant. Another derivatives indicator, Nifty Put-Call ratio currently stands at 1.28, up 40.66% (WoW). Technically, the index on a daily scale has sustained above its 21 WEMA, which is placed close to 17168. As long as index holds 17168, up move will continue. However, the index will face resistance around 17534 (34 DEMA) and 17770(50 DSMA).Going forward, new Covid variant cases, progress of the vaccine drive, U.S. Fed policy, Rupee movement against the Dollar, bond yields movement, Fii's flow, global cues, and crude oil price movement will dictate the trend on the bourses next week.

Nifty OI Trend



Nifty FutVsPcr



30 Sectors 25 20 Open Interest % 15 10 5 0 Finance Media Dil_Gas Metals Capital_Goods Telecom Realty nfrastructure Chemicals Banking echnology -²harma Automobile Sement -5 -10 Index= Avg of Nifty+Banknifty+Finnifty

Sectoral Activity

- Last week, Capital Goods, Technology, Telecom. Finance and Pharma sectors saw open interest addition. Top names included WHIRLPOOL, SBICARD, STAR, FSL, LTI, ICICIPRULI, NAM-INDIA, CUMMINSIND, DIVISLAB, INDUSTOWER, LAURUSLABS and POLYCAB.
- 2. **Textile and Power** sectors saw open interest unwinding on the back of short covering in the stocks.
- 3. In the **Banking** space, **CANBK**, **BANKBARODA**, **PNB**, and **HDFCBANK** saw long build up, while short covering seen in **AXISBANK**, **ICICIBANK**, **IDFCFIRSTB**, **RBLBANK** and **SBIN**.
- This week, some buying can be seen in ICICIBANK, ASTRAL, BANKBARODA, SAIL, GRANULES, and SIEMENS while selling pressure can be seen in WHIRLPOOL, DIVISLAB, and SBICARDS.
- 5. From sector space, **Capital Goods**, **Technology**, **Banking**, **Finance**, **Pharma and Telecom** sector stocks are likely to remain in focus in the forthcoming week.





Stocks to Watch Out (Weekly)

Long Build-up				
Symbol	Price	OI Change	Price Change	
FSL	175.65	40%	2%	
DALBHARAT	1,896.45	24%	1%	
NAM-INDIA	372.75	24%	2%	
CUMMINSIND	978.85	23%	6%	

Long Unwinding			
Symbol	Price	OI Change	Price Change
POWERGRID	202.75	-8%	-1%

Short Build-up				
Symbol	Price	OI Change	Price Change	
WHIRLPOOL	1,926.50	204%	-5%	
SBICARD	926.75	97%	-7%	
STAR	463.50	47%	-6%	
LTI	6,642.10	34%	-3%	

Short covering				
Symbol	Price	OI Change	Price Change	
IEX	295.30	-23%	16%	
IBULHSGFIN	259.70	-16%	2%	
HINDALCO	457.00	-16%	7%	
ICICIBANK	759.55	-14%	6%	

Weekly Recommendation

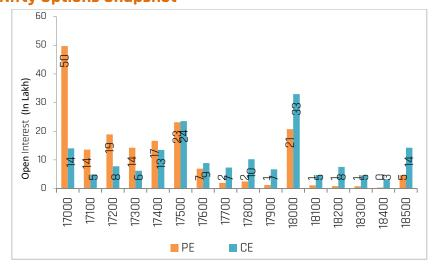
BANKBARODA (94.75) -The stock has seen open interest addition of 8.06% along with positive price action indicating long buildup. The stock can be bought in the range of 92-93 with a stop loss of 89 on closing basis for a target of 98-100.

Target: 100 Stop Loss: 89

ASTRAL (2288.90) -The stock has seen open interest addition of 13.65% along with positive price action indicating long buildup. The stock can be bought in the range of 2245-2255 with a stop loss of 2195 on closing basis for a target of 2340-2350.

Target: 2350 Stop Loss: 2195

Nifty Options Snapshot



From the OI Concentration (30-Dec Series), Maximum addition of open interest on the call options front exists at the strike prices of 18000 and 18500 (with nearly 32.95 lacs, and 14.26 lacs shares outstanding respectively). This indicates that 18000 and 18500 levels would act as the resistance zone on the upside. On the Put options front, maximum addition of open interest is at the strike prices of 17500 and 17000 (with nearly 23.11 lacs, and 49.69 lacs shares outstanding respectively), indicating that 17000 levels would act as the stronger support zone on the downside.



13-Dec-21

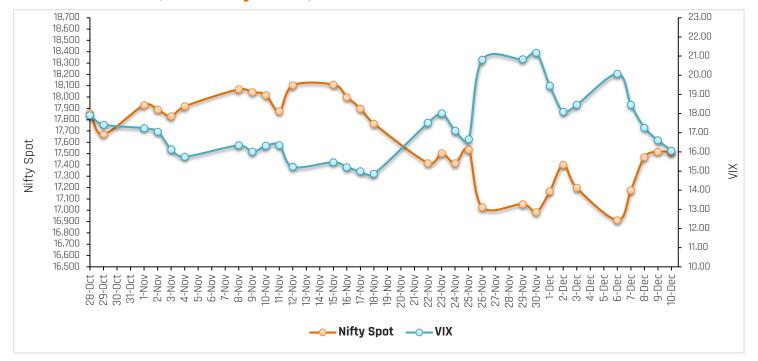
FII Stats (5 Days Trend)

(Rs. Cr.)	10- Dec	09- Dec	08-Dec	07-Dec	06-Dec
INDEX FUTURES	-1323.34	-748.61	594.19	2299.52	-1155.40
INDEX OPTIONS	-795.40	6914.14	-7824.27	2510.72	3510.47
STOCK FUTURES	-507.97	-422.31	65.82	1566.56	-790.26
STOCK OPTIONS	-116.64	48.55	-6.21	416.04	-243.45

FII Open Interest Activity (Long& Short Ratio)

Date	Index Fut: Long/Short	Index Option: Long /Short	Index put: long /Short	Stock Fut Long/Short
3-Dec	2.08	1.36	2.01	1.19
6-Dec	1.73	1.26	2.15	1.17
7-Dec	2.42	1.47	1.86	1.20
8-Dec	2.67	1.31	1.65	1,21
9-Dec	2.32	1.65	2.14	1.20
10-Dec	2.04	1.51	2.00	1.20

NIFTY VS INDIA VIX (Last 30 Days Trend)



Observation: Any rise in India Vix this week would lead to either side movement in the Index. As per the above chart, India Vix has strong support at around 14.00and resistance stands at 21.00.

Weekly Advance Decline Ratio (Nifty Stocks)

Advances	32
Declines	13
Unchanged	05

13-Dec-21



ACMIL Retail Research Products

Informational Products	Recommendation Products
Morning Notes	Momentum calls
Market Watch	Smart Delivery trades
Investor First	Positional technical calls
Preview	Investment ideas
Market Pulse	Master trades High & Medium Risk
RBI Monetary Policy	Techno Funda
Budget Report	Stock Basket
Weekly Derivatives Synopsis	Mutual fund model portfolios
Rollover Snapshot	Portfolio Doctor
Rollover Analysis (Monthly)	

For More Information on Retail Research Products please visit

https://www.investmentz.com/research-services



Retail Research Desk:

Email: retailresearch@acm.co.in

Research Analyst Registration Number:

INH000002483

CIN: U65990MH1993PLC075388

An ISO 9001:2015 Certified Company

Download Investmentz app:



Follow us on:





Information pertaining to Asit C. Mehta Investment Interrmediates Limited (ACMIIL):

ACMIIL is a SEBI registered Stock Broker, Merchant Banker, Portfolio Manager and Depository Participant. It is also a AMFI registered Mutual Fund Distributor. It does not have any disciplinary history. Its associate/group companies are Asit C. Mehta Commodity Services Limited, Asit C. Mehta Realty Services Pvt. Ltd, Asit C. Mehta Forex Pvt. Ltd, Nucleus IT Enabled Services ,Asit C. Mehta Financial Services Limited (all providing services other than stock broking,merchant banking and portfolio management services.).

Disclosures

ACMIIL/its associates and its Research analysts have no financial interest in the companies covered on the report. ACMIIL/its associates and Research analysts did not have actual/beneficial ownership of one per cent or more in the companies being covered at the end of month immediately preceding the date of publication of the research report. ACMIIL/its associates or Research analysts have no material conflict of interest, have not received any compensation/benefits for any reason (including investment banking/ merchant banking or brokerage services) from either the companies concerned/third parties with respect to the companies covered in the past 12 months. ACMIIL/its associates and research analysts have neither managed or co-managed any public offering of securities of the companies covered nor engaged in market making activity for the companies being covered. Further, the companies covered neither are/nor were a client during the 12 months preceding the date of the research report. Further, the Research analyst/s covering the companies covered herein have not served as an officer/director or employee of the companies being covered

Disclaimer:

This report is based on information that we consider reliable, but we do not represent that it is accurate or complete and it should not be relied upon such. ACMIIL or any of its affiliates or employees shall not be in any way responsible for any loss or damage that may arise to any person from any inadvertent error in the information contained in the report. To enhance transparency we have incorporated a Disclosure of Interest Statement in this document. This should however not be treated as endorsement of the views expressed in the report.

You are also requested to refer to the disclaimer (which is deemed to be part and parcel and is applicable to this research report as well): http://www.investmentz.com/disclaimer