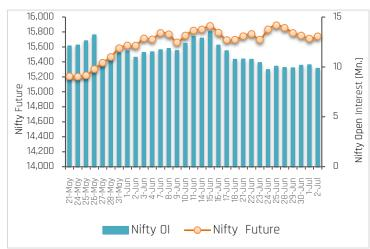
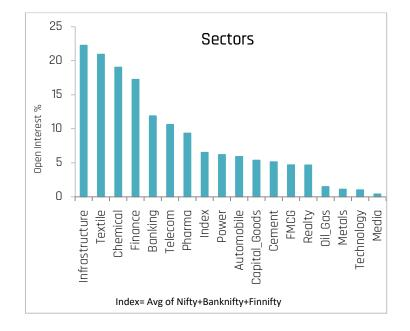


## 05 July 2021

PARTICULARS	Last Closing	Previous Week	% Change
NIFTY SPOT	15722	15860	-0.87
NIFTY FUTURES	15742	15888	-0.92
BANKNIFTY SPOT	34810	35365	-1.57
BANKNIFTY FUTURES	34952	35489	-1.51
NIFTY PCR	1.09	1.20	-9.17
NIFTY PCR-VOL	0.91	0.89	2.25
NIFTY OI(In Mn)	9.84	10.05	-2.09
BANKNIFTY OI(In Mn)	2.17	2.00	8.50
INDIA VIX	12.09	13.37	-9.57
NIFTY BASIS POINTS	19.35	17.95	7.80

## Nifty OI Trend

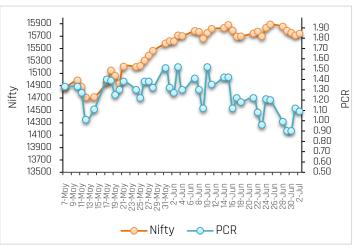




## Index Outlook

Last week, Domestic equity indices registered a new all-time high of 15916 but unable to sustain above 15900 levels and ended with modest losses. Higher crude oil prices and concerns over the rapid spread of the new COVID-19 delta variant have dented sentiment. Finally, the Nifty Future settled on negative note, at 15742 down by 0.92% (WoW) with an unwinding in open interest of 2.09% (WoW) indicating profit booking on higher levels. The India VIX cool off by 9.57% and closed at 12.09% during the week, expect volatility to remain high. Technically, the index has formed a bearish engulfing candlestick pattern on a daily scale around 15900 levels resulting in profit booking. On the back of that, the index has retraced back towards its 21 DEMA and trend line support. As long as the index holds the support of 15600, bullish momentum is likely to continue. On the higher side, 15900 and 16000 will act as resistance for next week. Going forward, a new variant of Covid-19 cases, progress of the vaccine drive, progress of monsoon, Rupee movement against the Dollar, bond yields movement, Fii's flow, PMI data, Q1FY22 earnings, global cues, and crude oil price movement will dictate the trend on the bourses next week.

## Nifty Fut Vs Pcr



## Sectoral Activity

- 1. Last week, Infrastructure, Textile, chemical, Finance and Telecom sectors saw Open Interest addition. Top names included GMRINFRA, INDHOTEL, ABFRL, SRF, NAVINFLUOR, TATACHEM, HDFCLIFE, CHOLAFIN, INDUSTOWER and IDEA.
- 2. In the **Banking** space, **IDFCFIRSTB, BANDHANBNK, KOTAKBANK, HDFCBANK, CUB,** and **ICICIBANK** saw short build up, while long build-up seen in **BANKBARODA, AUBANK** and **FEDERALBNK**.
- 3. This week, some buying can be seen in AARTIIND, HINDUNILVR LUPIN, ESCORTS, TECHM, COLPAL, and AUROPHARMA while selling pressure can be seen in MFSL, M&MFIN, and INDUSTOWER.
- 4. From sector space, **Chemical, Finance, Banking, Media, Telecom, Textile and Pharma** stocks are likely to remain in focus in the forthcoming week.

## 05 July 2021

## Stocks to Watch Out (Weekly)

Long Build-up				
Symbol	Price	OI Change	Price Change	
NAVINFLUOR	3,800.95	33%	4%	
TATACHEM	770.95	31%	7%	
SRF	7,516.05	18%	6%	
LALPATHLAB	3,318.15	17%	5%	

Short Build-up				
Symbol	Price	OI Change	Price Change	
HDFCLIFE	689.90	122%	-5%	
CHOLAFIN	512.15	54%	-4%	
IDFCFIRSTB	54.25	42%	-7%	
BANDHANBNK	321.40	32%	-4%	

Long Unwinding				
Symbol	Price	OI Change	Price Change	
ONGC	119.05	-8%	-2%	
AMBUJACEM	340.40	-4%	-3%	
PVR	1,357.80	-3%	-2%	
RAMCOCEM	1,012.10	-2%	-3%	

Short covering				
Symbol	Price	OI Change	Price Change	
UBL	1,447.00	-29%	4%	
NMDC	183.35	-22%	3%	
BHARATFORG	771.80	-11%	4%	
MPHASIS	2,107.30	-10%	4%	

### Weekly Recommendation

COLPAL (1695.40) - The stock has seen Open Interest unwinding of 5.36% along with positive price action indicating short covering. The stock can be bought in the range of 1690-1695 with a stop loss of 1655 on closing basis for a target of 1750-1760.

#### Target: 1760 Stop Loss: 1655

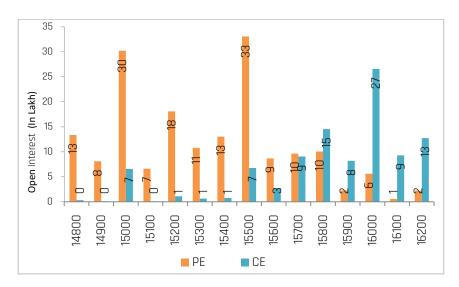
LUPIN (1159.15) - The stock has seen Open Interest addition of 11.56% along with positive price action indicating long build-up. The stock can be bought in the range of 1150-1155 with a stop loss of 1135 on closing basis for a target of 1180-1185.

#### Target: 1185 Stop Loss: 1135

M&MFIN (157.30) - The stock has seen Open Interest addition of 2.81% along with negative price action indicating short build up. The stock can be sold in the range of 160-162 with a stop loss of 167 on closing basis for a target of 150.

#### Target: 150 Stop Loss: 167

## Nifty Options Snapshot



From the OI Concentration (29-July Series), Maximum addition of open interest on the call options front exists at the strike prices of 15800, and 16000 (with nearly 14.53 lacs and 26.57 lacs, shares outstanding respectively). This indicates that these levels would act as the resistance zone on the upside. On the Put options front, maximum addition of open interest is at the strike prices of 15500 and 15000 (with nearly 33.06 lacs, and 30.21 lacs shares outstanding respectively), indicating that these levels would act as the stronger support zone on the downside.



## 05 July 2021



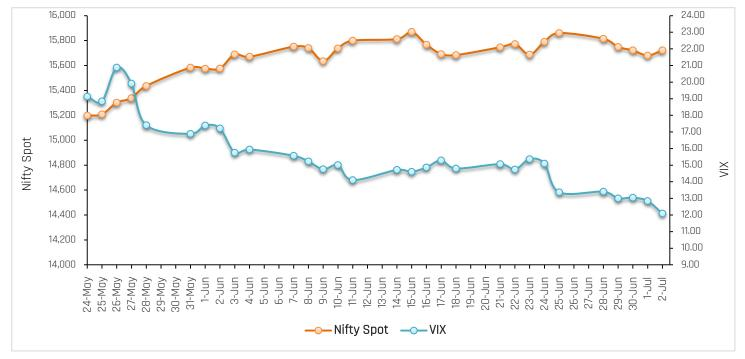
## FII Stats (5 Days Trend)

(Rs. Cr.)	02-July	01-July	30-June	29-June	28-Jun
INDEX FUTURES	98.59	-294.1	446.68	-1300.82	-728.76
INDEX OPTIONS	-5295.22	-1119.72	404.97	4676.94	1420.63
STOCK FUTURES	234.79	-408.96	-545.68	-1176.75	-1058.66
STOCK OPTIONS	-192.59	-105	-149.62	-238.27	153.73

## FII Open Interest Activity (Long & Short Ratio)

Date	Index Fut: Long/Short	Index Option: Long /Short	Index put: long /Short	Stock Fut Long/Short
25-Jun	3.99	1.87	1.74	1.00
28-Jun	3.51	1.57	1.76	0.98
29-Jun	2.80	1.45	1.95	0.95
30-Jun	2.98	1.48	1.96	0.94
1-Jul	2.57	1.85	2.36	0.93
2-Jul	2.96	1.56	1.96	0.94

### NIFTY VS INDIA VIX (Last 30 Days Trend)



Observation: Any rise in India Vix this week would lead to either side movement in the Index. As per the above chart, India Vix has strong support at around 11.00 and resistance stands at 15.00.

## Weekly Advance Decline Ratio (Nifty Stocks)

Advances	08
Declines	35
Unchanged	07

05 July 2021



### ACMIIL Retail Research Products

Informational Products	Recommendation Products	
Morning Notes	Momentum calls	
Equi-Tea	Smart Delivery trades	
Market Watch	Positional technical calls	
Investor First	Investment ideas	
Preview	Master trades High & Medium Risk	
Market Pulse	Techno Funda	
RBI Monetary Policy	Stock Basket	
Budget Report	Mutual fund model portfolios	
Weekly Derivatives Synopsis	Portfolio Doctor	
Rollover Snapshot		
Rollover Analysis (Monthly)		
For More Information on Retail Research Products please visit		
http://www.investmentz.com/research-report/		

## Asit C. Mehta INVESTMENT INTERRMEDIATES LTD.

#### **Retail Research Desk:**

Email: retailresearch@acm.co.in Research Analyst Registration Number: INH000002483 CIN: U65990MH1993PLC075388 An ISO 9001:2015 Certified Company

Follow us on:





#### Information pertaining to Asit C. Mehta Investment Interrmediates Limited (ACMIIL):

ACMIIL is a SEBI registered Stock Broker, Merchant Banker, Portfolio Manager and Depository Participant. It is also a AMFI registered Mutual Fund Distributor. It does not have any disciplinary history. Its associate/group companies are Asit C. Mehta Commodity Services Limited, Asit C. Mehta Realty Services Pvt. Ltd, Asit C. Mehta Forex Pvt. Ltd, Nucleus IT Enabled Services , Asit C. Mehta Financial Services Limited (all providing services other than stock broking,merchant banking and portfolio management services.).

ACMIIL/its associates and its Research analysts have no financial interest in the companies covered on the report. ACMIIL/its associates and Research analysts did not have actual/beneficial ownership of one per cent or more in the companies being covered at the end of month immediately preceding the date of publication of the research report. ACMIIL/its associates or Research analysts have no material conflict of interest, have not received any compensation/benefits for any reason (including investment banking/ merchant banking or brokerage services) from either the companies concerned/third parties with respect to the companies covered in the past 12 months. ACMIIL/its associates and research analysts have neither managed or co-managed any public offering of securities of the companies covered nor engaged in market making activity for the companies being covered. Further, the companies covered neither are/nor were a client during the 12 months preceding the date of the research report. Further, the Research analyst/s covering the companies covered herein have not served as an officer/director or employee of the companies being covered

#### Disclaimer:

Disclosures

This report is based on information that we consider reliable, but we do not represent that it is accurate or complete and it should not be relied upon such. ACMIIL or any of its affiliates or employees shall not be in any way responsible for any loss or damage that may arise to any person from any inadvertent error in the information contained in the report. To enhance transparency we have incorporated a Disclosure of Interest Statement in this document. This should however not be treated as endorsement of the views expressed in the report.

You are also requested to refer to the disclaimer (which is deemed to be part and parcel and is applicable to this research report as well) : http://www.investmentz.com/disclaimer