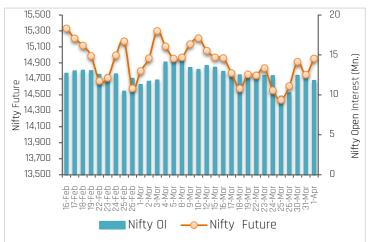
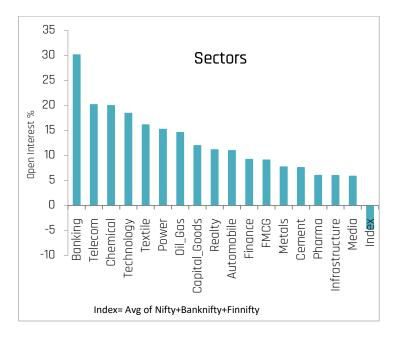
# 05 April 2021

PARTICULARS	Last Closing	Previous Week	% Change
NIFTY SPOT	14867	14507	2.48
NIFTY FUTURES	14953	14609	2.36
BANKNIFTY SPOT	33858	33318	1.62
BANKNIFTY FUTURES	34155	33585	1.70
NIFTY PCR	1.36	1.14	19.30
NIFTY PCR-VOL	0.98	0.93	5.38
NIFTY OI(In Mn)	11.80	10.25	15.12
BANKNIFTY OI(In Mn)	2.39	3.00	-20.33
INDIA VIX	19.99	20.65	-3.20
NIFTY BASIS POINTS	86.00	101.20	-15.02

# Nifty OI Trend



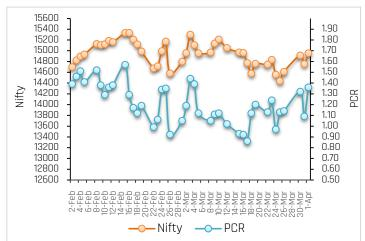


# INVESTMENTZ S INVESTOR FIRST BY ASIT C MEHTA INVESTMENT INTERIMEDIATES LTD

## Index Outlook

Domestic benchmark index registered more than 2 percent gains in a truncated week driven by positive global cues and \$2.3-tillion infrastructure package announced by US President Joe Biden. Moreover, strong buying across sectors supported the market, but the rising corona virus infections and higher bond yield will limit the upside. Finally, the Nifty Future settled at 14953 up by 2.36% (WoW) with addition in open interest of 15.12% (WoW) indicating neutral to positive bias for the short term. The India VIX cool off by 3.20% and closed at 19.99% during the week, expecting volatility will remain high going ahead. Technically, the index has witnessed a strong recovery after filling the bullish gap. On the back of that, the index has crossed the hurdle of 20 DSMA, which is placed close to 14836. As long as the index holds above 14800 up move till 15000-15100 can be possible. On the higher side, trend line resistance is currently placed close to 15000 levels, which will act as short-term hurdle. Going forward, Covid-19 cases and Vaccination, Rupee movement against the Dollar, bond yields movement, Fii's flow, RBI Monetary Policy, Q4FY21 earnings, global cues, and crude oil price movement will dictate the trend on the bourses next week.

## Nifty Fut Vs Pcr



#### Sectoral Activity

- Last week, Telecom, Chemical, Technology, Textile, and Power sectors saw Open Interest addition. Top names included IDEA, INDUSTOWER, DEEPAKNTR, NAVINFLUOR, MPHASIS, MINDTREE, SRF, PAGEIND, POWERGRID and RECLTD.
- In the Banking space, AUBANK, AXISBANK, KOTAKBANK, BANKBARODA, RBLBANK, FEDERALBNK, and SBIN saw long build-up, while short build-up seen in IDFCFIRSTB.
- This week, some buying can be seen in HINDUNILVR, EXIDEIND, KOTAKBANK, CUMMINSIND, and ESCORTS while selling pressure can be seen in M&MFIN, and IDFCFIRSTB.
- From sector space, Technology, Banking, Automobile, Telecom, Chemical and Pharma stocks are likely to remain in focus in the forthcoming week.



## Stocks to Watch Out (Weekly)

Long Build-up			
Symbol	Price	OI Change	Price Change
AUBANK	1,272.30	259%	7%
GAIL	140.90	92%	6%
IDEA	10.15	47%	10%
LALPATHLAB	2,722.90	40%	5%

Short covering			
Symbol	Price	OI Change	Price Change
ALKEM	2,784.25	-10%	5%
VEDL	231.70	-8%	2%
HINDPETRO	238.80	-3%	3%
BALKRISIND	1,690.10	-2%	2%

Short Build-up			
Symbol	Price	OI Change	Price Change
NAUKRI	4,292.75	50%	-5%
TRENT	757.20	39%	-1%
PEL	1,795.30	37%	-1%
IDFCFIRSTB	56.90	29%	-1%

## Weekly Recommendation

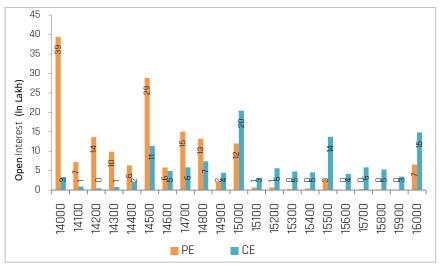
**EXIDEIND (187.35)** - The stock has seen Open Interest addition of 6.04% along with positive price action indicating long build up. The stock can be bought in the range of 185-186 with a stop loss of 178 on closing basis for a target of 200.

Target: 200 Stop Loss: 178

**KOTAKBANK (1817.00)** - The stock has seen Open Interest addition of 14.44% along with positive price action indicating long build up. The stock can be bought in the range of 1805-1810 with a stop loss of 1750 on closing basis for a target of 1900.

Target: 1900 Stop Loss: 1750

# Nifty Options Snapshot



From the OI Concentration (29-April Series), Maximum addition of open interest on the call options front exists at the strike prices of 15000, 15500, and 16000 (with nearly 20.42 lacs, 13.74 lacs and 14.82 lacs, shares outstanding respectively). This indicates that these levels would act as the resistance zone on the upside. On the Put options front, maximum addition of open interest is at the strike prices of 14500 and 14000 (with nearly 28.85 lacs, and 39.40 lacs shares outstanding respectively), indicating that these levels would act as the stronger support zone on the downside.

# 05 April 2021



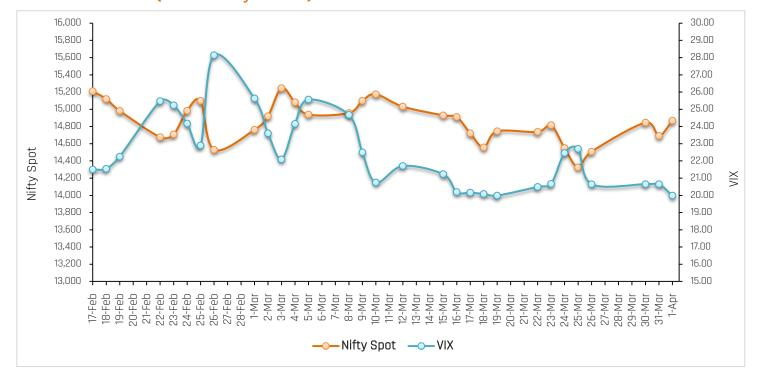
# FII Stats (5 Days Trend)

(Rs. Cr.)	01-Apr	31-Mar	26-Mar	25-Mar	24-Mar
INDEX FUTURES	445.07	-2448.8	1879.79	960.34	-1676.91
INDEX OPTIONS	4562.71	2522.84	-559.06	3940.64	3017.43
STOCK FUTURES	-278.29	-635.77	718.17	1313.12	-726.61
STOCK OPTIONS	-49.73	-31.20	-357.42	1121.52	73.97

# FII Open Interest Activity (Long & Short Ratio)

Date	Index Fut: Long/Short	Index Option: Long /Short	Index put: long /Short	Stock Fut Long/Short
23-Mar	1.86	1.35	1.84	1.23
24-Mar	1.37	1.33	1.99	1.21
25-Mar	1.66	1.50	2.21	1.29
26-Mar	2.41	1.43	1.79	1.29
31-Mar	1.48	1.21	1.85	1.27
1-Apr	1.63	1.54	2.10	1.26

# NIFTY VS INDIA VIX (Last 30 Days Trend)



Observation: Any rise in India Vix this week would lead to either side movement in the Index. As per the above chart, India Vix has strong support at around 19.00 and resistance stands at 25.00.

# Weekly Advance Decline Ratio (Nifty Stocks)

Advances	46
Declines	00
Unchanged	04

05 April 2021



#### **ACMIII** Retail Research Products

Recommendation Products
Momentum calls
Smart Delivery trades
Positional technical calls
Investment ideas
Master trades High & Medium Risk
Techno Funda
Stock Basket
Mutual fund model portfolios
Portfolio Doctor

http://www.investmentz.com/research-report/



#### **Retail Research Desk:**

Email: retailresearch@acm.co.in

**Research Analyst Registration Number:** 

INH000002483

CIN: U65990MH1993PLC075388 An ISO 9001:2015 Certified Company

Follow us on:













Information pertaining to Asit C. Mehta Investment Interrmediates Limited (ACMIIL):

ACMIIL is a SEBI registered Stock Broker, Merchant Banker, Portfolio Manager and Depository Participant. It is also a AMFI registered Mutual Fund Distributor. It does not have any disciplinary history. Its associate/group companies are Asit C. Mehta Commodity Services Limited, Asit C. Mehta Realty Services Pvt. Ltd, Asit C. Mehta Forex Pvt. Ltd, Nucleus  $IT\ Enabled\ Services\ , As it\ C.\ Mehta\ Financial\ Services\ Limited\ (all\ providing\ services\ other\ than\ stock\ broking, merchant$ banking and portfolio management services.).

#### Disclosures

ACMIIL/its associates and its Research analysts have no financial interest in the companies covered on the report. ACMIIL/its associates and Research analysts did not have actual/beneficial ownership of one per cent or more in the companies being covered at the end of month immediately preceding the date of publication of the research report. ACMIIL/its associates or Research analysts have no material conflict of interest, have not received any compensation/benefits for any reason (including investment banking/ merchant banking or brokerage services) from either the companies concerned/third parties with respect to the companies covered in the past 12 months. ACMIIL/its associates and research analysts have neither managed or co-managed any public offering of securities of the companies covered nor engaged in market making activity for the companies being covered. Further, the companies covered neither are/nor were a client during the 12 months preceding the date of the research report. Further, the Research analyst/s covering the companies covered herein have not served as an officer/director or employee of the companies being covered

#### Disclaimer:

This report is based on information that we consider reliable, but we do not represent that it is accurate or complete and it should not be relied upon such. ACMIIL or any of its affiliates or employees shall not be in any way responsible for any loss or damage that may arise to any person from any inadvertent error in the information contained in the report. To enhance transparency we have incorporated a Disclosure of Interest Statement in this document. This should however not be treated as endorsement of the views expressed in the report.

You are also requested to refer to the disclaimer (which is deemed to be part and parcel and is applicable to this research report as well): http://www.investmentz.com/disclaimer