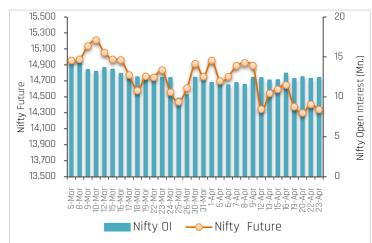
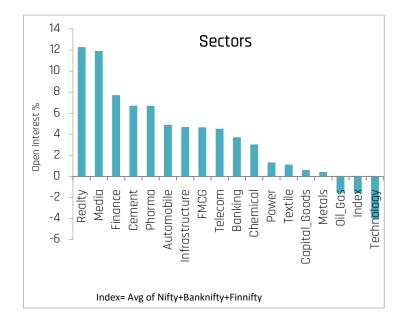


26 April 2021

PARTICULARS	Last Closing	Previous Week	% Change
NIFTY SPOT	14341	14618	-1.89
NIFTY FUTURES	14339	14646	-2.10
BANKNIFTY SPOT	31722	31977	-0.80
BANKNIFTY FUTURES	31710	32076	-1.14
NIFTY PCR	1.27	1.38	-7.97
NIFTY PCR-VOL	0.89	0.94	-5.32
NIFTY OI(In Mn)	12.42	12.95	-4.09
BANKNIFTY OI(In Mn)	1.93	1.97	-2.03
INDIA VIX	22.69	20.40	11.23
NIFTY BASIS POINTS	-2.75	27.85	-109.87

Nifty OI Trend

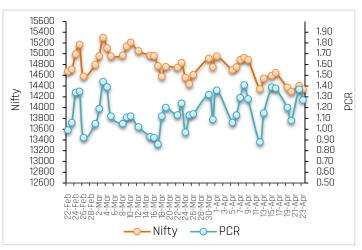




Index Outlook

Last week, the Domestic benchmark index corrected for the third consecutive week with volatile swings. Investors were worried about economic recovery amid the spike in domestic covid-19 cases and lockdown announced by various state governments' impacted sentiment. Finally, the Nifty Future settled on a negative note at 14339 down by 2.10% (WoW) with an unwinding in open interest of 4.09% (WoW) indicating neutral to negative bias for the short term. The India VIX shoot-up by 11.23% and closed at 22.69% during the week, expecting volatility will remain high going ahead. Technically, the index has taken support close to 21 WEMA and managed to close above 14300 levels. 21 WEMA is currently placed close to 14186. Thus, if the index sustains below 14180, then weakness till 14000-13800 could be possible. On the higher side, 20 DSMA is placed close to 14593 and 50 DSMA is placed close to 14825. Thus, 14600 and 14800 will act as strong resistance points for the index in the short term. Going forward, rising Covid-19 cases and lockdown, Rupee movement against the Dollar, bond yields movement, Fii's flow, F&O expiry, Q4FY21 earnings, global cues, and crude oil price movement will dictate the trend on the bourses next week.

Nifty Fut Vs Pcr



Sectoral Activity

- Last week, Realty, Media, Finance, Cement, and Pharma sectors saw Open Interest addition. Top names included GODREJPROP, DLF, PVR, ZEEL, BAJAJFINSV, HDFCLIFE, ULTRACEMCO, ACC, PFIZER and CADILAHC.
- Technology sector saw Open Interest unwinding on the back of profit booking in the stocks.
- 3. In the **Banking** space, **BANKBARODA**, **RBLBANK**, **FEDERALBNK**, **BANDHANBNK**, **IDFCFIRSTB** and **PNB** saw short buildup, while long unwinding seen in **HDFCBANK** and **INDUSINDBK**.
- 4. This week, some buying can be seen in LUPIN, SBILIFE, CUMMINSIND, BPCL, and BALKRISIND while selling pressure can be seen in RBLBANK, and ZEEL.
- 5. From sector space, **Technology, Banking, Automobile, Media, Pharma and Realty** stocks are likely to remain in focus in the forthcoming week.

26 April 2021

Stocks to Watch Out (Weekly)

Long Build-up				
Symbol	Price	OI Change	Price Change	
PVR	1,118.40	29%	7%	
ICICIPRULI	512.15	22%	13%	
CADILAHC	572.30	21%	8%	
LUPIN	1,078.30	16%	2%	

Short Build-up					
Symbol	Price	OI Change	Price Change		
ULTRACEMCO	6,077.30	34%	-10%		
ESCORTS	1,138.00	30%	-9%		
NAM-INDIA	326.40	27%	-4%		
TVSMOTOR	534.60	16%	-3%		

Long Unwinding				
Symbol	Price	OI Change	Price Change	
GLENMARK	560.50	-19%	-2%	
ASHOKLEY	111.40	-11%	-2%	
TORNTPOWER	393.65	-7%	-4%	
TATACHEM	725.65	-6%	-4%	

BY ASIT C. MEHTA INVESTMENT INTERIMEDIATES LTI

Short covering				
Symbol	Price	OI Change	Price Change	
CUB	165.35	-14%	2%	
IRCTC	1,709.45	-13%	5%	
IBULHSGFIN	176.75	-9%	7%	
PETRONET	235.05	-4%	6%	

Weekly Recommendation

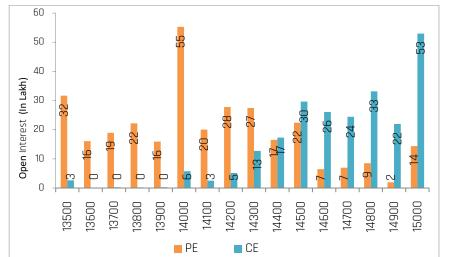
LUPIN (1078.30) - The stock has seen Open Interest addition of 15.83% along with positive price action indicating long build up. The stock can be bought in the range of 1060-1065 with a stop loss of 1035 on closing basis for a target of 1130.

Target:1130 Stop Loss: 1035

RBLBANK (178.25) - The stock has seen Open Interest addition of 15.74% along with negative price action indicating short build up. The stock can be sold in the range of 182-184 with a stop loss of 188 on closing basis for a target of 170.

Target: 170 Stop Loss: 188

Nifty Options Snapshot



From the OI Concentration (29-April Series), Maximum addition of open interest on the call options front exists at the strike prices of 14800, and 15000 (with nearly 33.15 lacs and 52.98 lacs, shares outstanding respectively). This indicates that these levels would act as the resistance zone on the upside. On the Put options front, maximum addition of open interest is at the strike prices of 14000 and 13500 (with nearly 55.28 lacs, and 31.65 lacs shares outstanding respectively), indicating that these levels would act as the stronger support zone on the downside.

26 April 2021



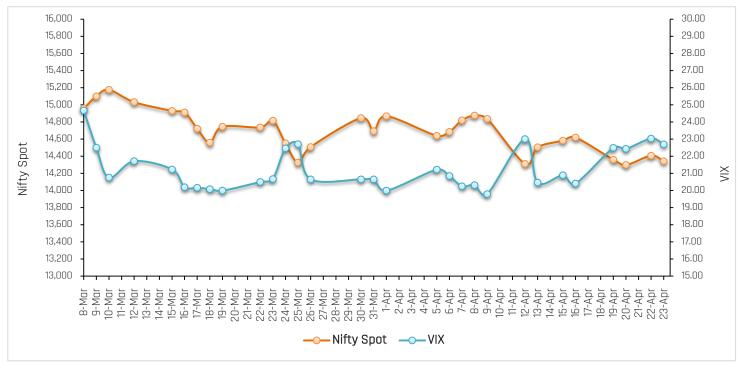
FII Stats (5 Days Trend)

(Rs. Cr.)	23-Apr	22-Apr	20- Apr	19-Apr	16-Apr
INDEX FUTURES	-232.76	437.62	307.22	-310.49	54.70
INDEX OPTIONS	310.01	7930.67	-2477.34	-525.49	3127.90
STOCK FUTURES	1296.59	1075.25	-442.01	345.56	1049.12
STOCK OPTIONS	150.18	113.38	18.50	72.48	-203.92

FII Open Interest Activity (Long & Short Ratio)

Date	Index Fut: Long/Short	Index Option: Long /Short	Index put: long /Short	Stock Fut Long/Short
15-Apr	1.70	1.61	1.88	1.21
16-Apr	1.55	1.66	1.75	1.22
19-Apr	1.50	1.52	1.62	1.23
20-Apr	1.65	1.34	1.64	1.22
22-Apr	1.96	1.91	1.79	1.24
23-Apr	1.78	1.80	1.66	1.28





Observation: Any rise in India Vix this week would lead to either side movement in the Index. As per the above chart, India Vix has strong support at around 19.00 and resistance stands at 25.00.

Weekly Advance Decline Ratio (Nifty Stocks)

Advances	09
Declines	36
Unchanged	05

26 April 2021



ACMIIL Retail Research Products

Informational Products	Recommendation Products	
Morning Notes	Momentum calls	
Equi-Tea	Smart Delivery trades	
Market Watch	Positional technical calls	
Investor First	Investment ideas	
Preview	Master trades High & Medium Risk	
Market Pulse	Techno Funda	
RBI Monetary Policy	Stock Basket	
Budget Report	Mutual fund model portfolios	
Weekly Derivatives Synopsis	Portfolio Doctor	
Rollover Snapshot		
Rollover Analysis (Monthly)		
For More Information on Retail Research Products please visit		
http://www.investmentz.com/research-report/		

Asit C. Mehta INVESTMENT INTERRMEDIATES LTD.

Retail Research Desk:

Email: retailresearch@acm.co.in Research Analyst Registration Number: INH000002483 CIN: U65990MH1993PLC075388 An ISO 9001:2015 Certified Company

Follow us on:





Information pertaining to Asit C. Mehta Investment Interrmediates Limited (ACMIIL):

ACMIIL is a SEBI registered Stock Broker, Merchant Banker, Portfolio Manager and Depository Participant. It is also a AMFI registered Mutual Fund Distributor. It does not have any disciplinary history. Its associate/group companies are Asit C. Mehta Commodity Services Limited, Asit C. Mehta Realty Services Pvt. Ltd, Asit C. Mehta Forex Pvt. Ltd, Nucleus IT Enabled Services , Asit C. Mehta Financial Services Limited (all providing services other than stock broking,merchant banking and portfolio management services.).

ACMIIL/its associates and its Research analysts have no financial interest in the companies covered on the report. ACMIIL/its associates and Research analysts did not have actual/beneficial ownership of one per cent or more in the companies being covered at the end of month immediately preceding the date of publication of the research report. ACMIIL/its associates or Research analysts have no material conflict of interest, have not received any compensation/benefits for any reason (including investment banking/ merchant banking or brokerage services) from either the companies concerned/third parties with respect to the companies covered in the past 12 months. ACMIIL/its associates and research analysts have neither managed or co-managed any public offering of securities of the companies covered nor engaged in market making activity for the companies being covered. Further, the companies covered neither are/nor were a client during the 12 months preceding the date of the research report. Further, the Research analyst/s covering the companies covered herein have not served as an officer/director or employee of the companies being covered

Disclaimer:

Disclosures

This report is based on information that we consider reliable, but we do not represent that it is accurate or complete and it should not be relied upon such. ACMIIL or any of its affiliates or employees shall not be in any way responsible for any loss or damage that may arise to any person from any inadvertent error in the information contained in the report. To enhance transparency we have incorporated a Disclosure of Interest Statement in this document. This should however not be treated as endorsement of the views expressed in the report.

You are also requested to refer to the disclaimer (which is deemed to be part and parcel and is applicable to this research report as well) : http://www.investmentz.com/disclaimer