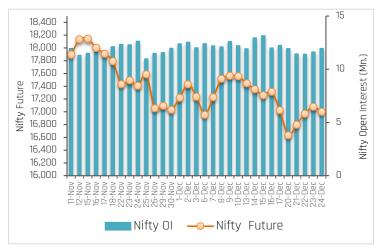
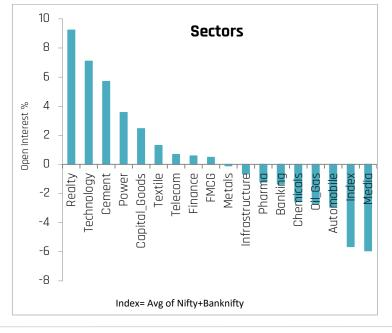


27-Dec-21

PARTICULARS	Last Closing	Previous Week	% Change
NIFTY SPOT	17004	16985	0.11
NIFTY FUTURES	17004	17024	-0.12
BANKNIFTY SPOT	34857	35619	-2.14
BANKNIFTY FUTURES	34875	35750	-2,45
NIFTY PCR	1.00	0.80	25.00
NIFTY PCR-VOL	0.96	0.90	6.67
NIFTY OI(In Mn)	11.95	12.24	-2.37
BANKNIFTY OI(In Mn)	2.61	2.87	-9,19
INDIA VIX	16.15	16.34	-1.16
NIFTY BASIS POINTS	0.05	38.30	-99.87

Nifty OI Trend

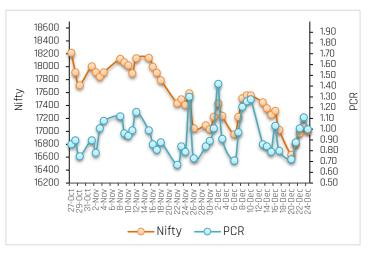




Index Outlook

Last week, the Indian equity market remained volatile due to surging Covid-19 cases, especially the Omicron variant, across the world. Finally, the Nifty Future settled above the psychological levels of 17,000, at 17004 down by 0.12% (WoW) with an addition in open interest of 2.37% (WoW) indicating neutral bias for short term. During the week, India VIX down by 1.16% and closed at 18.46%, expecting volatility will remain high due to new Covid variant. Another derivatives indicator, Nifty Put-Call ratio currently stands at 1.00, up 25.00% (WoW). Technically, the index has managed to hold onto its 34WEMA and witnessed a relief rally. However, the index is still making a lower top lower bottom formation, indicating a short-term downtrend. The 100 DSMA is placed close to 17373 and the short-term trend line resistance is placed close to 17400. Thus, the index will find stiff resistance in the range of 17350-17400. If the index sustains above that, then the next key resistance is placed close to 17628, where the 50 DSMA is placed. Going forward, new Covid variant cases, progress of the vaccine drive, F&O expiry, Macro economy data, Covid-19 restrictions, Rupee movement against the Dollar, bond yields movement, Fii's flow, global cues, and crude oil price movement will dictate the trend on the bourses next week.

Nifty FutVsPcr



Sectoral Activity

- Last week, Realty, Technology, Cement, Power and Capital Goods sectors saw open interest addition. Top names included INDHOTEL, GODREJPROP, FSL, BSOFT, ACC, JKCEMENT, POWERGRID, NTPC, VOLTAS, and DIXON.
- 2. **Media and Automobile** sectors saw open interest unwinding on the back of long unwinding in the stocks.
- In the Banking space, RBLBANK, FEDERALBNK, BANDHANBNK, AUBANK, and CANBK saw short build up, while long unwinding seen in AXISBANK, PNB, KOTAKBANK, INDUSINDBK, IDFCFIRSTB and SBIN.
- This week, some buying can be seen in POWERGRID, DIXON, UBL, SRF, SUNPHARMA, and COLPAL while selling pressure can be seen in RBLBANK, APOLLOTYRE and M&MFIN.
- From sector space, Technology, Realty, Banking, Automobile, Chemical, Power, and Media, stocks are likely to remain in focus in the forthcoming week.

27-Dec-21

Stocks to Watch Out (Weekly)

Long Build-up				
Symbol	Price	OI Change	Price Change	
FSL	184.00	41%	10%	
BSOFT	530.95	23%	6%	
ATUL	8,712.40	12%	2%	
NATIONALUM	101.00	10%	2%	

Short Build-up				
Symbol	Price	OI Change	Price Change	
INDHOTEL	176.85	26%	-7%	
SRTRANSFIN	1,177.40	17%	-8%	
HDFC	2,535.95	13%	-3%	
JUBLFOOD	3,438.10	13%	-3%	

Long Unwinding				
Symbol	Price	OI Change	Price Change	
ZEEL	332.45	-16%	-3%	
IBULHSGFIN	219.95	-14%	-6%	
ASTRAL	2,122.90	-12%	-5%	
AXISBANK	669.10	-7%	-3%	

Short covering				
Symbol	Price	OI Change	Price Change	
PEL	2,576.00	-14%	2%	
COROMANDEL	744.45	-13%	2%	
SUNPHARMA	784.95	-13%	2%	
CIPLA	907.00	-12%	5%	

Weekly Recommendation

DIXON (5423.10) - The stock has seen open interest addition of 12.25% along with positive price action indicating long buildup. The stock can be bought in the range of 5400-5410 with a stop loss of 5250 on closing basis for a target of 5600-5700.

Target: 5700 Stop Loss: 5250

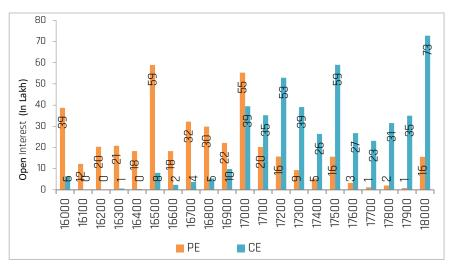
POWERGRID (205.20) - The stock has seen open interest addition of 30.21% along with positive price action indicating long buildup. The stock can be bought in the range of 202-204 with a stop loss of 197 on closing basis for a target of 212-215.

Target: 215 Stop Loss: 197

APOLLOTYRE (206.55) -The stock has seen open interest addition of 7.29% along with negative price action indicating short buildup. The stock can be sold in the range of 208-210 with a stop loss of 215 on closing basis for a target of 200-198.

Target: 198 Stop Loss: 215

Nifty Options Snapshot



From the OI Concentration (30-Dec Series), Maximum addition of open interest on the call options front exists at the strike prices of 17200, 17500 and 18000 (with nearly 52.91 lacs, 59.01 lacs and 72.76 lacs shares outstanding respectively). This indicates that 17500 and 18000 levels would act as the resistance zone on the upside. On the Put options front, maximum addition of open interest is at the strike prices of 17000, 16500 and 16000 (with nearly 55.30 lacs, 58.98 lacs and 38.71 lacs shares outstanding respectively), indicating that 16500 levels would act as the stronger support zone on the downside.



27-Dec-21

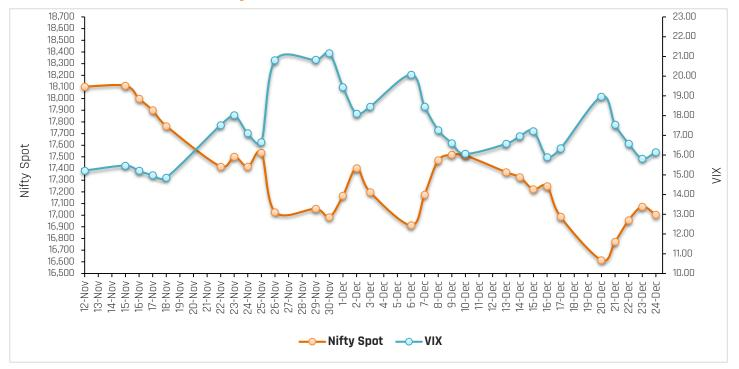
FII Stats (5 Days Trend)

(Rs. Cr.)	24-Dec	23-Dec	22-Dec	21-Dec	20-Dec
INDEX FUTURES	70.07	989.38	-809.61	3068.48	-1163.44
INDEX OPTIONS	-5700.53	14196.53	-2485.47	2118.47	-871.02
STOCK FUTURES	394.76	1769.95	2130.45	2164.74	738.52
STOCK OPTIONS	410.41	-43.04	42.19	35.93	-553.96

FII Open Interest Activity (Long& Short Ratio)

Date	Index Fut: Long/Short	Index Option: Long /Short	Index put: long /Short	Stock Fut Long/Short
17-Dec	1.34	1.19	1.90	1.08
20-Dec	1.15	1,17	1.78	1.10
21-Dec	1.93	1.27	1.84	1.14
22-Dec	1.69	1.28	1.73	1.18
23-Dec	1,91	1.63	2.42	1.22
24-Dec	1.95	1.49	2.13	1.23

NIFTY VS INDIA VIX (Last 30 Days Trend)



Observation: Any rise in India Vix this week would lead to either side movement in the Index. As per the above chart, India Vix has strong support at around 15.00 and resistance stands at 21.00.

Weekly Advance Decline Ratio (Nifty Stocks)

Advances	17
Declines	25
Unchanged	08





ACMIIL Retail Research Products

Informational Products	Recommendation Products
Morning Notes	Momentum calls
Market Watch	Smart Delivery trades
Investor First	Positional technical calls
Preview	Investment ideas
Market Pulse	Master trades High & Medium Risk
RBI Monetary Policy	Techno Funda
Budget Report	Stock Basket
Weekly Derivatives Synopsis	Mutual fund model portfolios
Rollover Snapshot	Portfolio Doctor
Rollover Analysis (Monthly)	

For More Information on Retail Research Products please visit

https://www.investmentz.com/research-services



Retail Research Desk:

Email: retailresearch@acm.co.in

Research Analyst Registration Number: INH000002483 CIN: U65990MH1993PLC075388

Download Investmentz app:



Follow us on:





Information pertaining to Asit C. Mehta Investment Interrmediates Limited (ACMIIL):

ACMIIL is a SEBI registered Stock Broker, Merchant Banker, Portfolio Manager and Depository Participant. It is also a AMFI registered Mutual Fund Distributor. It does not have any disciplinary history. Its associate/group companies are Asit C. Mehta Commodity Services Limited, Asit C. Mehta Realty Services Pvt. Ltd, Asit C. Mehta Forex Pvt. Ltd, Nucleus IT Enabled Services ,Asit C. Mehta Financial Services Limited (all providing services other than stock broking,merchant banking and portfolio management services.).

Disclosures

ACMIIL/its associates and its Research analysts have no financial interest in the companies covered on the report. ACMIIL/its associates and Research analysts did not have actual/beneficial ownership of one per cent or more in the companies being covered at the end of month immediately preceding the date of publication of the research report. ACMIIL/its associates or Research analysts have no material conflict of interest, have not received any compensation/benefits for any reason (including investment banking/ merchant banking or brokerage services) from either the companies concerned/third parties with respect to the companies covered in the past 12 months. ACMIIL/its associates and research analysts haveneither managed or co-managed any public offering of securities of the companies covered nor engaged in market making activity for the companies being covered. Further, the companies covered neither are/nor were a client during the 12 months preceding the date of the research report. Further, the Research analyst/s coveringthe companies covered herein have not served as an officer/director or employee of the companies being covered

Disclaimer:

This report is based on information that we consider reliable, but we do not represent that it is accurate or complete and it should not be relied upon such. ACMIIL or any of its affiliates or employees shall not be in any way responsible for any loss or damage that may arise to any person from any inadvertent error in the information contained in the report. To enhance transparency we have incorporated a Disclosure of Interest Statement in this document. This should however not be treated as endorsement of the views expressed in the report.

You are also requested to refer to the disclaimer (which is deemed to be part and parcel and is applicable to this research report as well) : http://www.investmentz.com/disclaimer