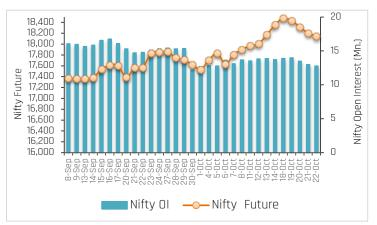
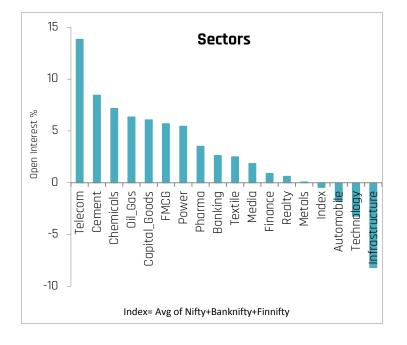
24 October 2021

24 October 2021			
PARTICULARS	Last Closing	Previous Week	% Change
NIFTY SPOT	18115	18339	-1.22
NIFTY FUTURES	18145	18355	-1.15
BANKNIFTY SPOT	40324	39341	2.50
BANKNIFTY FUTURES	40396	39402	2.52
NIFTY PCR	0.82	1.44	-43.06
NIFTY PCR-VOL	0.91	0.98	-7.14
NIFTY OI(In Mn)	12.78	13.73	-6.92
BANKNIFTY OI(In Mn)	1.84	1.82	1.10
INDIA VIX	17.55	15.77	11.29
NIFTY BASIS POINTS	29.65	16.45	80.24

Nifty OI Trend



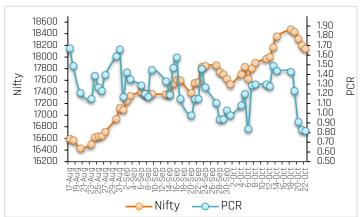


INVESTMENTZ S INVESTOR FIRST BY ASIT C. MEHTA INVESTMENT INTERRMEDIATES LTD

Index Outlook

Last week, the domestic benchmark index saw profit taking after scaling new lifetime highs due to rising global crude oil prices and US bond yield. Meanwhile, FIIs & DIIs both turned net sellers for the week. Finally, the Nifty Future settled on negative note at 18145 down by 1.15% (WoW) with an unwinding in open interest of 6.92% (WoW) indicating profit booking on higher levels. During the week, India VIX shoot up by 11.29% and closed at 17.55%, indicating higher volatility ahead. Another derivatives indicator, Nifty Put-Call ratio currently stands at 0.82, down 43.06% (WoW). Technically, On a daily basis, the index is placed close to the trend line support, which is currently located around 18000 levels. Furthermore, 21 DEMA is located near 17950 levels. As a result, the index will find strong support in the 17950-18000 range. As long as the index maintains its support level of 17950, it may test the levels of 18400-18500. On the other hand, a weekly close below 17950 will indicate weakness. In that case, the index could test levels of 17600-17500. Going forward, Covid-19 cases, progress of the vaccine drive, Q2FY22 earnings, F&O Expiry Week, Rupee movement against the Dollar, bond yields movement, Fii's flow, global cues, and crude oil price movement will dictate the trend on the bourses next week.

Nifty Fut Vs Pcr



Sectoral Activity

- Last week, Telecom, Cement, Chemical, Oil Gas and Capital Goods sectors saw Open Interest addition. Top names included INDUSTOWER, BHARTIARTL, DALBHARAT, AMBUJACEM, DEEPAKNTR, NAVINFLUOR, GAIL, IGL, VOLTAS, and HAL.
- Infrastructure, Technology and Automobile sector saw Open Interest unwinding on the back of profit booking in the stocks.
- In the Banking space, FEDERALBNK, RBLBANK, IDFCFIRSTB, BANKBARODA, AXISBANK and AUBANK saw long build up, while short covering seen in ICICIBANK, CANBK, SBIN, and KOTAKBANK.
- This week, some buying can be seen in BHARTIARTL, AXISBANK, HDFC, LT and METROPOLIS while selling pressure can be seen in INDUSTOWER, and ZEEL.
- From sector space, Telecom, Cement, Banking, Automobile, and Infrastructure, stocks are likely to remain in focus in the forthcoming week.



Stocks to Watch Out (Weekly)



Long Unwinding			
Symbol	Price	OI Change	Price Change
IRCTC	4,639.75	-37%	-15%
M&M	890.55	-17%	-5%
TORNTPOWER	496.60	-15%	-4%
INDIAMART	7,827.90	-15%	-17%

Short Build-up				
Symbol	Price	OI Change	Price Change	
IEX	765.35	59%	-4%	
DALBHARAT	1,921.75	46%	-7%	
VOLTAS	1,175.25	46%	-11%	
HINDUNILVR	2,448.00	34%	-8%	

Short covering				
Symbol	Price	OI Change	Price Change	
ICICIBANK	759.75	-14%	4%	
SBIN	502.70	-12%	2%	
HDFC	2,905.55	-11%	3%	
LTI	6,522.75	-9%	7%	

Weekly Recommendation

HDFC (2905.55) - The stock has seen open Interest unwinding of 10.93% along with positive price action indicating short covering. The stock can be bought in the range of 2900-2905 with a stop loss of 2850 on closing basis for a target of 3000.

Target: 3000 Stop Loss: 2850

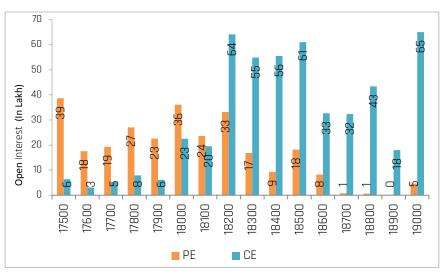
AXISBANK (819.65) - The stock has seen open Interest addition of 5.25% along with positive price action indicating long build-up. The stock can be bought in the range of 810-815 with a stop loss of 795 on closing basis for a target of 840-850.

Target: 850 Stop Loss: 795

INDUSTOWER (302.85) - The stock has seen open Interest addition of 45.64% along with negative price action indicating short build-up. The stock can be sold in the range of 306-310 with a stop loss of 318 on closing basis for a target of 292

Target: 292 Stop Loss: 318

Nifty Options Snapshot



From the OI Concentration (28-Oct Series), Maximum addition of open interest on the call options front exists at the strike prices of 18200, 18500 and 19000 (with nearly 64.15 lacs, 61.05 lacs and 65.07 lacs shares outstanding respectively). This indicates that 18500 and 19000 levels would act as the resistance zone on the upside. On the Put options front, maximum addition of open interest is at the strike prices of 18000, and 17500 (with nearly 36.13 lacs, and 38.65 lacs shares outstanding respectively), indicating that these levels would act as the stronger support zone on the downside.



24 October 2021

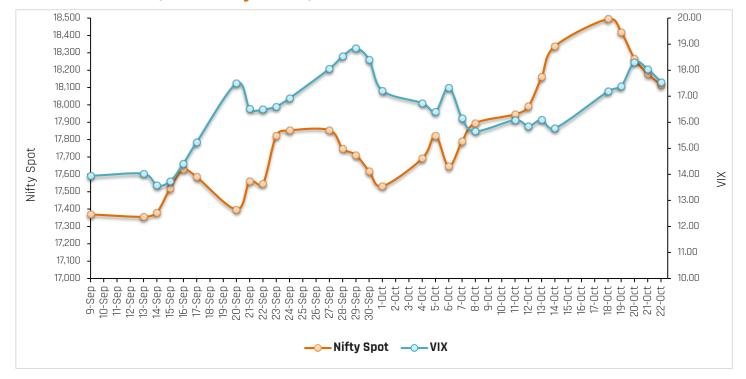
FII Stats (5 Days Trend)

(Rs. Cr.)	22-0ct	21-Oct	20-0ct	19-0ct	18-Oct
INDEX FUTURES	-610.4	-1538.93	-298.15	1770.74	-506.06
INDEX OPTIONS	-917.94	6336.37	-1492.2	772.36	-1401.97
STOCK FUTURES	-1087.8	-1938.45	-2198.47	-2147.44	-1321.5
STOCK OPTIONS	-216.17	-329.12	-99.29	180.89	153.88

FII Open Interest Activity (Long & Short Ratio)

Date	Index Fut: Long/Short	Index Option: Long /Short	Index put: long /Short	Stock Fut Long/Short
14-0ct	2.07	1.94	1.59	1.12
18-Oct	1.94	1.59	1.51	1.10
19-0ct	2.24	1.40	1.57	1.06
20-0ct	2.13	1,28	1.63	1.03
21-Oct	1.73	1.46	1,99	1.00
22-Oct	1.62	1.23	1.86	0.99

NIFTY VS INDIA VIX (Last 30 Days Trend)



Observation: Any rise in India Vix this week would lead to either side movement in the Index. As per the above chart, India Vix has strong support at around 15.00 and resistance stands at 19.00.

Weekly Advance Decline Ratio (Nifty Stocks)

Advances	09
Declines	39
Unchanged	02

24 October 2021



ACMIL Retail Research Products

Informational Products	Recommendation Products
Morning Notes	Momentum calls
Market Watch	Smart Delivery trades
Investor First	Positional technical calls
Preview	Investment ideas
Market Pulse	Master trades High & Medium Risk
RBI Monetary Policy	Techno Funda
Budget Report	Stock Basket
Weekly Derivatives Synopsis	Mutual fund model portfolios
Rollover Snapshot	Portfolio Doctor
Rollover Analysis (Monthly)	

For More Information on Retail Research Products please visit

https://www.investmentz.com/research-services



Retail Research Desk:

Email: retailresearch@acm.co.in

Research Analyst Registration Number: INH000002483

CIN: U65990MH1993PLC075388An ISO 9001:2015 Certified Company

Download Investmentz app:



Follow us on:





 $Information\ pertaining\ to\ Asit\ C.\ Mehta\ Investment\ Interrmediates\ Limited\ (ACMIIL):$

ACMIIL is a SEBI registered Stock Broker, Merchant Banker, Portfolio Manager and Depository Participant. It is also a AMFI registered Mutual Fund Distributor. It does not have any disciplinary history. Its associate/group companies are Asit C. Mehta Commodity Services Limited, Asit C. Mehta Realty Services Pvt. Ltd, Asit C. Mehta Forex Pvt. Ltd, Nucleus IT Enabled Services , Asit C. Mehta Financial Services Limited (all providing services other than stock broking, merchant banking and portfolio management services.).

Disclosures

ACMIIL/its associates and its Research analysts have no financial interest in the companies covered on the report. ACMIIL/its associates and Research analysts did not have actual/beneficial ownership of one per cent or more in the companies being covered at the end of month immediately preceding the date of publication of the research report. ACMIIL/its associates or Research analysts have no material conflict of interest, have not received any compensation/benefits for any reason (including investment banking/ merchant banking or brokerage services) from either the companies concerned/third parties with respect to the companies covered in the past 12 months. ACMIIL/its associates and research analysts have neither managed or co-managed any public offering of securities of the companies covered nor engaged in market making activity for the companies being covered. Further, the companies covered neither are/nor were a client during the 12 months preceding the date of the research report. Further, the Research analyst/s covering the companies covered herein have not served as an officer/director or employee of the companies being covered

Disclaimer

This report is based on information that we consider reliable, but we do not represent that it is accurate or complete and it should not be relied upon such. ACMIIL or any of its affiliates or employees shall not be in any way responsible for any loss or damage that may arise to any person from any inadvertent error in the information contained in the report. To enhance transparency we have incorporated a Disclosure of Interest Statement in this document. This should however not be treated as endorsement of the views expressed in the report.

You are also requested to refer to the disclaimer (which is deemed to be part and parcel and is applicable to this research report as well): http://www.investmentz.com/disclaimer