22 March 2021

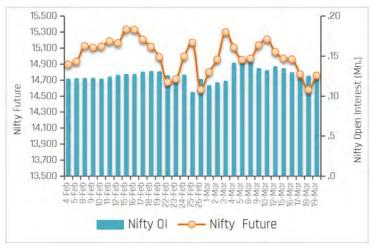
	_		
PARTICULARS	Last Closing	Previous Week	% Change
NIFTY SPOT	14744	15031	-1.91
NIFTY FUTURES	14756	15051	-1.96
BANKNIFTY SPOT	34162	35497	-3.76
BANKNIFTY FUTURES	34206	35522	-3.71
NIFTY PCR	1.20	1.02	17.65
NIFTY PCR-VOL	0.92	1.00	-8.00
NIFTY OI(In Mn)	12.24	13.65	-10.33
BANKNIFTY OI(In Mn)	3.33	3.19	4.39
INDIA VIX	19.99	21.71	-7.92
NIFTY BASIS POINTS	12.45	20.45	-39.12

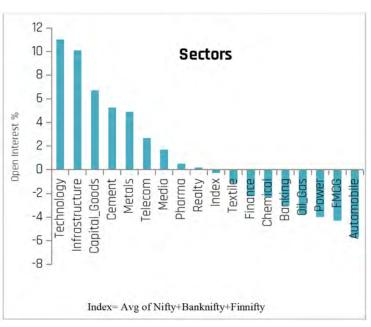
INVESTMENTZ INVESTOR FIRST BY ASIT C, MEHTA INVESTMENT INTERRMEDIATES LTD

Index Outlook

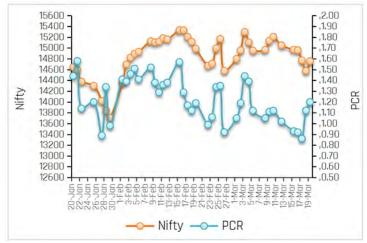
Last week, Domestic benchmark index has witnessed heavy selling pressure and the index has registered a low of 14350 levels, due to rising bond yields and the rising fear of the second wave of COVID-19 cases in India. Finally, the Nifty Future settled below the psychological support of 15000 at 14756 down by 1.96% (WoW) with an unwinding in open interest of 10.33% (WoW) indicating neutral bias for the short term. The India VIX cool off by 7.92% and closed at 19.99% during the week. Technically, the index has broken the trend line support which was placed around 14800 levels. However, on Friday the index has tested bullish gap support in the first half and witnessed a sharp recovery in the second half. On the back of that, the index formed a Piercing line candlestick pattern on the daily scale which needs confirmation. Thus, if the index closes above 14800 levels then the relief rally could extend til 15000 levels. As long as the index remains below 15000, the sell-on-bounce strategy needs to be adopted. For the short term, 14500 and 14300 will act as support whereas 14800 and 15000 will act as resistance points. Going forward, Covid-19 cases and Vaccination, Rupee movement against the Dollar, bond yields movement, Fii's flow, F&O expiry, global cues, and crude oil price movement will dictate the trend on the bourses next week.

Nifty OI Trend





Nifty Fut Vs Pcr



Sectoral Activity

- Last week, Technology, Infrastructure, Capital Goods, and Cement sectors saw Open Interest addition. Top names included MPHASIS, COFORGE, GMRINFRA, VOLTAS, CUMMINSIND, RAMCOCEM, and GRASIM.
- 2. **Automobile, Power, and Oil&Gas** sectors saw Open Interest unwinding on the back of profit booking in the stocks.
- In the Banking space, AUBANK, FEDERALBNK, CUB, SBIN, KOTAKBANK, and HDFCBANK saw long unwinding, while short covering seen in IDFCFIRSTB, RBLBANK, BANKBARODA, and CANBK.
- This week, some buying can be seen in CUMMINSIND, PIIND, HINDUNILVR, BRITANNIA, and ASIANPAINT while selling pressure can be seen in ZEEL, and PETRONET.
- From sector space, Technology, Banking, Automobile, FMCG, Power and Finance stocks are likely to remain in focus in the forthcoming week.



Stocks to Watch Out (Weekly)



Long Unwinding			
Symbol	Price	OI Change	Price Change
AUBANK	1,196.65	-20%	-5%
NAM-INDIA	327.70	-20%	-5%
LICHSGFIN	416.45	-19%	-3%
PFC	124.00	-17%	-10%

BY ASIT C. MEHTA INVESTMENT INTERRMEDIATES LTD

Short Build-up				
Symbol	Price	OI Change	Price Change	
RAMCOCEM	953.05	40%	-5%	
TRENT	801.30	37%	-9%	
ICICIPRULI	431.25	27%	-7%	
VOLTAS	983.55	27%	-7%	

Short covering				
Symbol	Price	OI Change	Price Change	
ITC	223.40	-27%	9%	
HINDUNILVR	2,313.05	-18%	5%	
POWERGRID	230.20	-16%	4%	
SRTRANSFIN	1,377.25	-10%	4%	

Weekly Recommendation

BRITANNIA (3473.20) -The stock has seen Open Interest unwinding of 4.60% along with positive price action indicating short covering. The stock can be bought in the range of 3455-3460 with a stop loss of 3390 on closing basis for a target of 3550.

Target:3550 Stop Loss: 3390

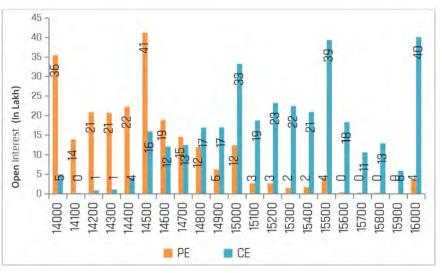
CUMMINSIND (890.20) - The stock has seen Open Interest addition of 20.93% along with positive price action indicating long build up. The stock can be bought in the range of 880-882 with a stop loss of 868 on closing basis for a target of 925.

Target: 925 Stop Loss: 868

PETRONET (225.15) - The stock has seen Open Interest addition of 11.89% along with negative price action indicating short build up. The stock can be sold in the range of 228-230 with a stop loss of 236 on closing basis for a target of 216.

Target: 216 Stop Loss: 236

Nifty Options Snapshot



From the OI Concentration (25-March Series), Maximum addition of open interest on the call options front exists at the strike prices of 15000, 15500, and 16000 (with nearly 33.33 lacs, 39.38 lacs and 40.11 lacs, shares outstanding respectively). This indicates that these levels would act as the resistance zone on the upside. On the Put options front, maximum addition of open interest is at the strike prices of 14500 and 14000 (with nearly 41.28 lacs, and 35.51 lacs shares outstanding respectively), indicating that these levels would act as the stronger support zone on the downside.

22 March 2021



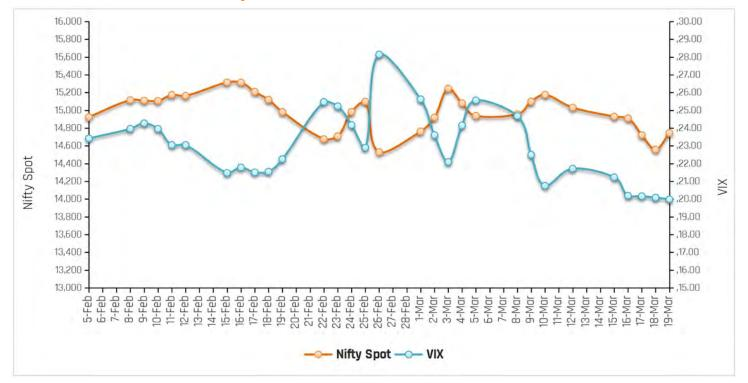
FII Stats (5 Days Trend)

(Rs. Cr.)	19-Mar	18-Mar	17-Mar	16-Mar	15-Mar
INDEX FUTURES	1507.03	361.33	-6.06	275.16	-497.13
INDEX OPTIONS	1036.68	7157.53	652.25	-705.54	2886.01
STOCK FUTURES	1496.17	859.25	-53.34	292.96	-800.97
STOCK OPTIONS	102.33	176.43	-364.83	-236.70	-138.00

FII Open Interest Activity (Long & Short Ratio)

Date	Index Fut: Long/Short	Index Option: Long /Short	Index put: long /Short	Stock Fut Long/Short
12-Mar	1.42	1.30	1.93	1.15
15-Mar	1.30	1.28	2.06	1.14
16-Mar	1.35	1.29	1.97	1.15
17-Mar	1.33	1.25	2.07	1.15
18-Mar	1.38	1.44	2.22	1.16
19-Mar	1.74	1.42	1.91	1.21

NIFTY VS INDIA VIX (Last 30 Days Trend)



Observation: Any rise in India Vix this week would lead to either side movement in the Index. As per the above chart, India Vix has strong support at around 19.00 and resistance stands at 25.00.

Weekly Advance Decline Ratio (Nifty Stocks)

Advances	12
Declines	35
Unchanged	03

22 March 2021



ACMIII Retail Research Products

Informational Products	Recommendation Products	
Morning Notes	Momentum calls	
Equi-Tea	Smart Delivery trades	
Market Watch	Positional technical calls	
Investor First	Investment ideas	
Preview	Master trades High & Medium Risk	
Market Pulse	Techno Funda	
RBI Monetary Policy	Stock Basket	
Budget Report	Mutual fund model portfolios	
Weekly Derivatives Synopsis	Portfolio Doctor	
Rollover Snapshot		
Rollover Analysis (Monthly)		
For More Information on Retail Research Products please visit		

http://www.investmentz.com/research-report/



Retail Research Desk:

Email: retailresearch@acm.co.in

Research Analyst Registration Number:

INH000002483

CIN: U65990MH1993PLC075388 An ISO 9001:2015 Certified Company

Follow us on:













Information pertaining to Asit C. Mehta Investment Interrmediates Limited (ACMIIL):

ACMIIL is a SEBI registered Stock Broker, Merchant Banker, Portfolio Manager and Depository Participant. It is also a AMFI registered Mutual Fund Distributor. It does not have any disciplinary history. Its associate/group companies are Asit C. Mehta Commodity Services Limited, Asit C. Mehta Realty Services Pvt. Ltd, Asit C. Mehta Forex Pvt. Ltd, Nucleus IT Enabled Services , Asit C. Mehta Financial Services Limited (all providing services other than stock broking,merchant banking and portfolio management services.).

Disclosures

ACMIIL/its associates and its Research analysts have no financial interest in the companies covered on the report. ACMIIL/its associates and Research analysts did not have actual/beneficial ownership of one per cent or more in the companies being covered at the end of month immediately preceding the date of publication of the research report. ACMIIL/its associates or Research analysts have no material conflict of interest, have not received any compensation/benefits for any reason (including investment banking/ merchant banking or brokerage services) from either the companies concerned/third parties with respect to the companies covered in the past 12 months. ACMIIL/its associates and research analysts have neither managed or co-managed any public offering of securities of the companies covered nor engaged in market making activity for the companies being covered. Further, the companies covered neither are/nor were a client during the 12 months preceding the date of the research report. Further, the Research analyst/s covering the companies covered herein have not served as an officer/director or employee of the companies being covered

Disclaimer:

This report is based on information that we consider reliable, but we do not represent that it is accurate or complete and it should not be relied upon such. ACMIIL or any of its affiliates or employees shall not be in any way responsible for any loss or damage that may arise to any person from any inadvertent error in the information contained in the report. To enhance transparency we have incorporated a Disclosure of Interest Statement in this document. This should however not be treated as endorsement of the views expressed in the report.

You are also requested to refer to the disclaimer (which is deemed to be part and parcel and is applicable to this research report as well) : http://www.investmentz.com/disclaimer