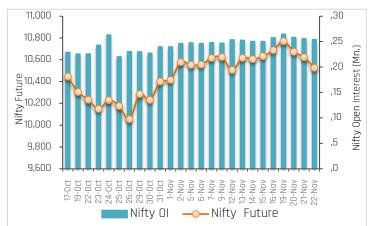
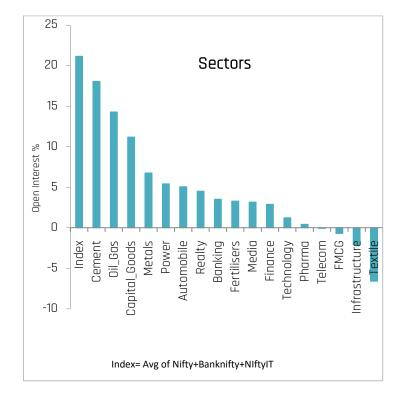


26-11-2018

PARTICULARS	Last Closing	Previous Week	% Change
NIFTY SPOT	10527	10682	-1.46
NIFTY FUTURES	10525	10687	-1.52
BANKNIFTY SPOT	25999	26245	-0.94
BANKNIFTY FUTURES	26003	26254	-0,95
NIFTY PCR	1.46	1.64	-10,98
NIFTY PCR-VOL	0.91	0.92	-1.09
NIFTY OI(In Mn)	25.4	25.7	-1,17
BANKNIFTY OI(In Mn)	1.5	1.7	-11.76
INDIA VIX	19,16	18.35	4.41
NIFTY HV	18.58	19.58	-5.11
Nifty Basis Points	-2.05	5.05	-140.59

Nifty OI Trend

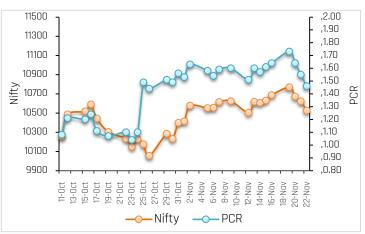




Index Outlook

Derivatives: Last week, the benchmark indices saw profit-booking despite a fall in USD-INR and crude oil prices. Finally, the key index, Nifty Futures, closed lower at 10527, down 1.46 % (Wow), with unwinding in Open Interest of 1.17% (WoW) indicating long unwinding. India VIX for the week closed on a stronger note at 19.16, up 4.41% (WoW) indicating more volatility in the index. On the options front, Nifty Put call ratio currently stands at 1.46, down 10.98% (WoW). Technically, Nifty on the daily scale has formed a death crossover i.e. 50 DMA has cut 200 DMA from above, which led to profit-booking. Previous bullish gap and swing low is placed close to 10400-10450 levels, which will act as strong support zone for the next week. On the higher side, 200 DMA of 10750 will remain the primary resistance followed by 10850 where the bearish gap holds. Going forward, assembly elections, global markets trends, trade war tensions, F&O expiry, the movement of Rupee against the Dollar, bond yield, and crude oil price movement will dictate the trend on the bourses next week.

Nifty Fut. Vs. Pcr.



Sectoral Activity

- Last week, Cement, Oil & Gas, Capital Goods, Metals, Power, and Automobile stocks saw Open Interest addition. Top names included DALMIABHA, ACC, IOC, OIL, SIEMENS, VOLTAS, NMDC, TATASTEEL, NTPC, RECLTD, TORNTPOWER, AMARAJABAT, and APOLLOTYRE.
- Textile, Infrastructure, and FMCG stocks saw Open Interest unwinding on the back of short covering and long unwinding.
- 3. In the **Banking** space, **FEDERALBNK**, **ALBK**, **IDFCBANK**, and **DCBBANK** saw long build up while short build-up was seen in **KTKBANK**, **SYNDIBANK**, **ORIENTBANK**, **ICICIBANK**, **SOUTHBANK**, **CANBK**, and **IDBI**.
- 4. This week, some buying can be seen in OIL, DALMIABHA, JUSTDIAL, SRF, EXIDEIND, DABUR, and TATAELXSI while selling pressure can be seen in TV18BRDCST, BAJAJ-AUTO, and GRANULES.
- 5. From sector space, **Capital Goods**, **Infrastructure, Cement**, **Automobile, Banking**, and **Textile** stocks are likely to remain in focus in the forthcoming week.

26-11-2018

Stocks to Watch Out (Weekly)

Long Build-up				
Symbol	Price	OI Change	Price Change	
DALMIABHA	2,361.35	86%	4%	
ALBK	45.35	14%	4%	
PIDILITIND	1,150.00	13%	4%	
IDFCBANK	38.90	12%	6%	

Short Build-up				
Symbol	Price	OI Change	Price Change	
IOC	138.30	45%	-4%	
SIEMENS	914.00	41%	-6%	
NTPC	146.25	24%	-5%	
JETAIRWAYS	297.40	21%	-8%	

Long Unwinding				
Symbol	Price	OI Change	Price Change	
HCC	11.50	-26%	-18%	
BANKINDIA	86.15	-12%	-3%	
OFSS	3423.00	-9%	-5%	
GRANULES	93.20	-9%	-8%	

Short covering			
Symbol	Price	OI Change	Price Change
CHOLAFIN	1,304.15	-16%	4%
BEML	749.45	-9%	7%
PCJEWELLER	76.55	-9%	4%
RELINFRA	357.55	-7%	8%

Weekly Recommendation

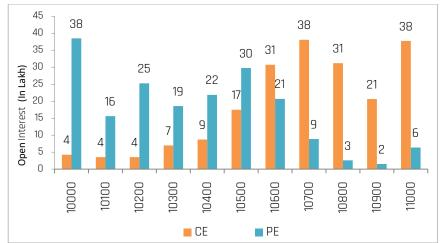
ACC (1461.8) – The stock has seen Open Interest addition of 37.54% along with negative price action indicating short build up. The stock can be sold in the range of 1470-1480 with a stop loss of 1510 on closing basis for a target of 1420.

Target: 1420 Stop Loss: 1510

EXIDEIND (250.95) - The stock has seen Open Interest unwinding of 13.36% along with positive price action indicating short covering. The stock can be bought in the range of 248-250 with a stop loss of 244 on closing basis for a target of 257-260.

Target: 260 Stop Loss: 244





From the OI Concentration (November Series), maximum addition of Open Interest on the call options front exists at the strike prices of 10700 and 11000 (with nearly 38.06 lacs and 37.74 lacs shares outstanding respectively). This indicates these levels would act as the resistance zone on the upside. On the Put options front, maximum addition of Open Interest is at the strike prices of 10500 and 10000 (with nearly 29.78 lacs and 38.48 lacs shares outstanding respectively), indicating a stronger support zone on the downside.



26-11-2018



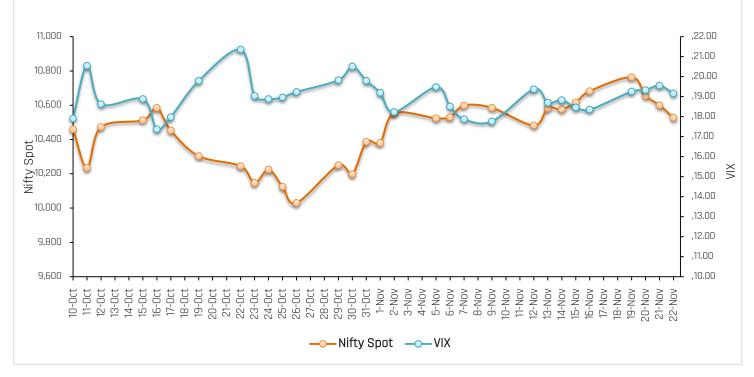
FII Stats (5 Days Trend)

(Rs. Cr.)	22-Nov	21-Nov	20-Nov	19-Nov	16-Nov
INDEX FUTURES	1601	-705	171	861	163
INDEX OPTIONS	1605	2784	-738	-1746	-329
STOCK FUTURES	-289	-111	-573	34	-444
STOCK OPTIONS	-90	144	-236	-106	-226

FII Open Interest Activity (Long& Short Ratio)

Date	Index Fut: Long/Short	Index Option: Long /Short	Index put: long /Short	Stock Fut Long/Short
15-Nov	0.63	3.27	2.12	1.73
16-Nov	0.65	2.97	2.11	1.68
19-Nov	0.69	2.62	1.94	1.68
20-Nov	0.70	2.51	1.93	1.66
21-Nov	0.66	2.72	2.12	1.64
22-Nov	0.74	2.60	2.19	1.63

NIFTY VS INDIA VIX (Last 30 Days Trend)



Observation: Any rise in India Vix this week would lead to either side movement in the index. As per the above chart, India Vix has strong support at around 16.00 and resistance stands at 22.00.

Weekly Advance Decline Ratio (Nifty Stocks)

Advances	12
Declines	31
Unchanged	07

26-11-2018



ACMIIL Retail Research Products

Informational Products	Recommendation Products	
Morning Notes	Momentum calls	
Equi-Tea	Smart Delivery trades	
Market Watch	Positional technical calls	
Investor First	Investment ideas	
Preview	Master trades High & Medium Risk	
Market Pulse	Techno Funda	
RBI Monitory Policy	Equity SIP	
Budget Report	Mutual fund model portfolios	
Weekly Derivatives Synopsis	Portfolio Doctor	
Rollover Snapshot		
Rollover Analysis (Monthly)		
For More Information on Retail Research Products please visit		
http://www.investmentz.com/research-report/		

Asit C. Mehta INVESTMENT INTERRMEDIATES LTD.

Retail Research Desk:

Akhil Rathi	D: 91 22 2858 3210
Hrishikesh Yedve	D: 91 22 2858 3207
Neeraj Sharma	D: 91 22 2858 3208
Rohan Gawale	D: 91 22 2858 3213
Vrinda Aditya	D: 91 22 2858 3209
Dhiral Shah	D: 91 22 2858 3211

Email: retailresearch@acm.co.in

Research Analyst Registration Number: INH000002483 CIN: U65990MH1993PLC075388

An ISO 9001:2015 Certified Company



Information pertaining to Asit C. Mehta Investment Interrmediates Limited (ACMIIL):

ACMIIL is a SEBI registered Stock Broker, Merchant Banker and Depository Participant. It is also an AMFI registered Mutual Fund Distributor. It does not have any disciplinary history. Its associate/group companies are Asit C. Mehta Commodity Services Limited, Asit C. Mehta Realty Services Pvt. Ltd, Asit C. Mehta Forex Pvt. Ltd, Nucleus IT Enabled Services, Asit C. Mehta Financial Services Limited (all providing services other than stock broking and Merchant banking).

Disclosures

ACMIIL/its associates and its Research analysts have no financial interest in the companies covered on the report. ACMIIL/its associates and Research analysts did not have actual/beneficial ownership of one per cent or more in the companies being covered at the end of month immediately preceding the date of publication of the research report. ACMIIL/its associates or Research analysts have no material conflict of interest, have not received any compensation/benefits for any reason (including investment banking/merchant banking or brokerage services) from either the companies

covered neither are/nor were a client during the 12 months preceding the date of the research concerned/third parties with respect to the companies covered in the past 12 months. ACMIIL/its associates and research analysts have neither managed or co-managed any public offering of securities of the companies covered nor engaged in market making activity for the companies being covered. Further, the companies report. Further, the research analyst/s covering the companies covered herein have not served as an officer/director or employee of the companies being covered

Disclaimer:

This report is based on information that we consider reliable, but we do not represent that it is accurate or complete and it should not be relied upon such. ACMIIL or any of its affiliates or employees shall not be in any way responsible for any loss or damage that may arise to any person from any inadvertent error in the information contained in the report. To enhance transparency we have incorporated a Disclosure of Interest Statement in this document. This Follow us on: should however not be treated as endorsement of the views expressed in the report.