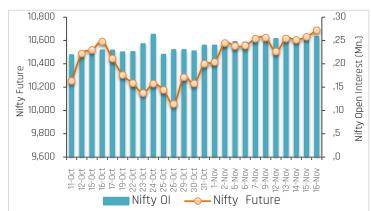
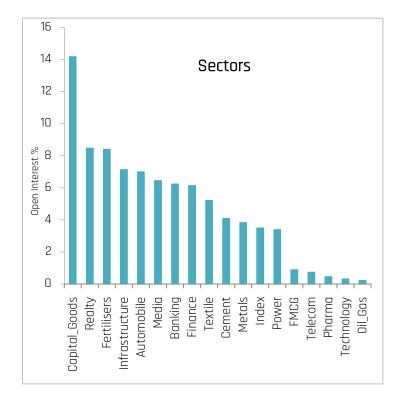


19-11-2018

PARTICULARS	Last Closing	Previous Week	% Change
NIFTY SPOT	10,682	10585	0.92
NIFTY FUTURES	10,687	10624	0.60
BANKNIFTY SPOT	26245	25771	1.84
BANKNIFTY FUTURES	26254	25849	1.57
NIFTY PCR	1.64	1.60	2.50
NIFTY PCR-VOL	0.92	1.04	-11.54
NIFTY OI(In Mn)	25.7	24.7	4.05
BANKNIFTY OI(In Mn)	1.7	1.6	6.25
INDIA VIX	18.35	17.8	3.32
NIFTY HV	19,58	21.49	-8.89
Nifty Basis Points	5.05	38.55	-86.90

Nifty OI Trend

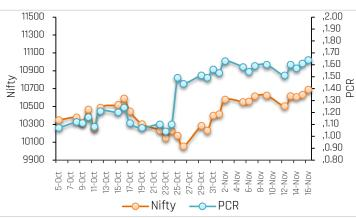




Index Outlook

Derivatives: Last week, Indian equity indices settled with decent gains helped by recent weakness in crude oil prices and firmness in Rupee against the US Dollar. Finally, Nifty Futures closed at 10687, up 0.60% (Wow), with addition in open interest of 4.05% (WoW). Indicating long build up. India VIX for the week closed on a stronger note at 18.35, up 3.32% (WoW) indicating more volatility in the index. On the options front, Nifty Put call ratio currently stands at 1.64, up 2.50% (WoW). Technically, the index on weekly scale is placed close to its previous swing high of 10710 and the 50 WDMA is pegged at 10723. The 200 DSMA is placed at 10754, and there is a bearish gap in the range of 10754-10843. Thus, index is placed close to a multiple resistance zone. On the downside, 10500 and 10350 will act as support points. Going forward, assembly elections, global markets trends, trade war tensions, RBI and government meet, FII flows, the movement of Rupee against the Dollar, bond yield, and crude oil price movement will dictate the trend on the bourses next week.

Nifty Fut. Vs. Pcr.



Sectoral Activity

- Last week, Capital Goods, Realty, Fertilisers, Infrastructure, Automobile, Media, and Finance stocks saw Open Interest addition. Top names included SIEMENS, BHEL, DLF, JPASSOCIAT, GSFC, TATACHEM, SREINFRA, NBCC, NCC, ASHOKLEY, MOTHERSUMI, ZEEL, DISHTV, REPCOHOME, and ICICIPRULI.
- 2. In the **Banking** space, **CANBK**, **SBIN**, **RBLBANK**, **PNB**, and **BANKBARODA** saw long build up while short covering was seen in **ORIENTBANK**, **HDFCBANK**, **AXISBANK**, **KOTAKBANK**, and **ICICIBANK**.
- 3. This week, some buying can be seen in APOLLOHOSP, HDFCBANK, AJANTPHARM, APOLLOTYRE, RBLBANK, and DIVISLAB while selling pressure can be seen in REPCOHOME, HEXAWARE, KSCL, and ICICIPRULI.
- 4. From sector space, **Capital Goods**, **Infrastructure**, **Automobile**, **Media**, **Banking**, and **Oil and Gas** stocks are likely to remain in focus in the forthcoming week.

19-11-2018

Stocks to Watch Out (Weekly)

Long Build-up				
Symbol	Price	OI Change	Price Change	
APOLLOHOSP	1,238.00	106%	7%	
SIEMENS	977.50	80%	2%	
INDIGO	1,053.40	37%	6%	
CANBK	264.35	25%	7%	

Short Build-up				
Symbol	Price	OI Change	Price Change	
ASHOKLEY	105.95	51%	-11%	
MOTHERSUMI	149.05	41%	-13%	
TATAELXSI	965.10	38%	-7%	
SUNPHARMA	521.25	32%	-13%	

Long Unwinding				
Symbol	Price	OI Change	Price Change	
JUSTDIAL	491.65	-29%	-4%	
HEXAWARE	308.85	-16%	-4%	
HCC	13.95	-13%	-5%	
GRANULES	100.95	-9%	-5%	

Short covering				
Symbol	Price	OI Change	Price Change	
JETAIRWAYS	323.10	-24%	25%	
DABUR	395.10	-17%	5%	
BPCL	321.25	-15%	8%	
JUBLFOOD	1,187.70	-12%	9%	

Weekly Recommendation

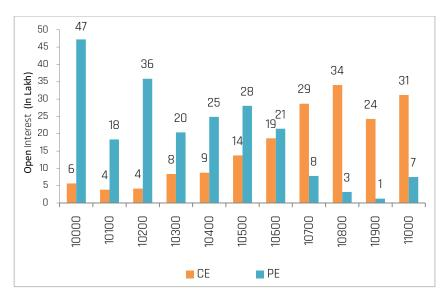
APOLLOHOSP (1238) - The stock has seen Open Interest addition of 106% along with positive price action indicating long build up. The stock can be bought in the range of 1220-1230 with a stop loss of 1190 on closing basis for a target of 1270-1290.

Target: 1290 Stop Loss: 1190

HDFCBANK (2004.75) - The stock has seen Open Interest unwinding of 8.5% along with positive price action indicating short covering. The stock can be bought in the range of 1980-1990 with a stop loss of 1940 on closing basis for a target of 2060-2080.

Target: 2080 Stop Loss: 1940

Nifty Options Snapshot



From the OI Concentration (November Series), maximum addition of Open Interest on the call options front exists at the strike prices of 10800 and 11000 (with nearly 34.08 lacs and 39.19 lacs shares outstanding respectively). This indicates these levels would act as the resistance zone on the upside. On the Put options front, maximum addition of Open Interest is at the strike prices of 10200 and 10000 (with nearly 35.88 lacs and 47.21 lacs shares outstanding respectively), indicating a stronger support zone on the downside.



19-11-2018

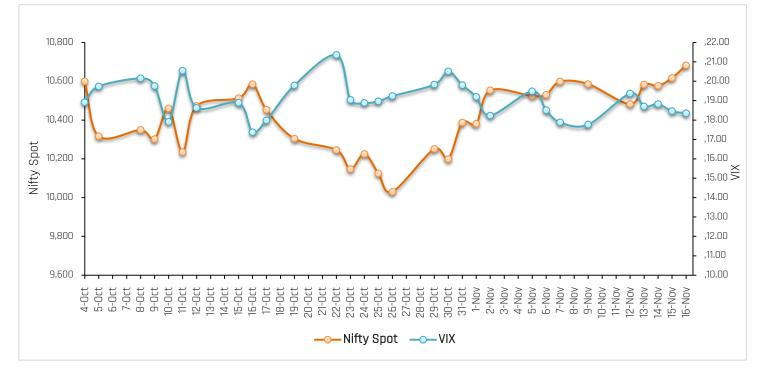
FII Stats (5 Days Trend)

(Rs. Cr.)	16-Nov	15-Nov	14-Nov	13-Nov	12-Nov
INDEX FUTURES	163	419	92	-111	-169
INDEX OPTIONS	-329	2238	602	521	9
STOCK FUTURES	-444	-568	-1215	-604	-147
STOCK OPTIONS	-226	213	67	6	17

FII Open Interest Activity (Long& Short Ratio)

Date	Index Fut: Long/Short	Index Option: Long /Short	Index put: long /Short	Stock Fut Long/Short
9-Nov	0.61	3.40	2.08	1.90
12-Nov	0.62	3.17	2.14	1.89
13-Nov	0.60	3.13	2.14	1.85
14-Nov	0.61	3.23	2.18	1.77
15-Nov	0.63	3.27	2.12	1.73
16-Nov	0.65	2.97	2.11	1.68

NIFTY VS INDIA VIX (Last 30 Days Trend)



Observation: Any rise in India Vix this week would lead to either side movement in the index. As per the above chart, India Vix has strong support at around 16.00 and resistance stands at 22.00.

Weekly Advance Decline Ratio (Nifty Stocks)

Advances	24
Declines	18
Unchanged	08

19-11-2018



ACMIIL Retail Research Products

Informational Products	Recommendation Products	
Morning Notes	Momentum calls	
Equi-Tea	Smart Delivery trades	
Market Watch	Positional technical calls	
Investor First	Investment ideas	
Preview	Master trades High & Medium Risk	
Market Pulse	Techno Funda	
RBI Monitory Policy	Equity SIP	
Budget Report	Mutual fund model portfolios	
Weekly Derivatives Synopsis	Portfolio Doctor	
Rollover Snapshot		
Rollover Analysis (Monthly)		
For More Information on Retail Research Products please visit		
http://www.investmentz.com/research-report/		

Retail Research Desk:

Akhil Rathi	D: 91 22 2858 3210
Hrishikesh Yedve	D: 91 22 2858 3207
Neeraj Sharma	D: 91 22 2858 3208
Rohan Gawale	D: 91 22 2858 3213
Vrinda Aditya	D: 91 22 2858 3209
Dhiral Shah	D: 91 22 2858 3211

Email: retailresearch@acm.co.in

Research Analyst Registration Number: INH000002483

CIN: U65990MH1993PLC075388

An ISO 9001:2008 Certified Company







Information pertaining to Asit C. Mehta Investment Interrmediates Limited (ACMIIL):

ACMIIL is a SEBI registered Stock Broker, Merchant Banker and Depository Participant. It is also an AMFI registered Mutual Fund Distributor. It does not have any disciplinary history. Its associate/group companies are Asit C. Mehta Commodity Services Limited, Asit C. Mehta Realty Services Pvt. Ltd, Asit C. Mehta Forex Pvt. Ltd, Nucleus IT Enabled Services, Asit C. Mehta Financial Services Limited (all providing services other than stock broking and Merchant banking).

Disclosures

ACMIIL/its associates and its Research analysts have no financial interest in the companies covered on the report. ACMIIL/its associates and Research analysts did not have actual/beneficial ownership of one per cent or more in the companies being covered at the end of month immediately preceding the date of publication of the research report. ACMIIL/its associates or Research analysts have no material conflict of interest, have not received any compensation/benefits for any reason (including investment banking/merchant banking or brokerage services) from either the companies

covered neither are/nor were a client during the 12 months preceding the date of the research concerned/third parties with respect to the companies covered in the past 12 months. ACMIIL/its associates and research analysts have neither managed or co-managed any public offering of securities of the companies covered nor engaged in market making activity for the companies being covered. Further, the companies report. Further, the research analyst/s covering the companies covered herein have not served as an officer/director or employee of the companies being covered

Disclaimer:

This report is based on information that we consider reliable, but we do not represent that it is accurate or complete and it should not be relied upon such. ACMIIL or any of its affiliates or employees shall not be in any way responsible for any loss or damage that may arise to any person from any inadvertent error in the information contained in the report. To enhance transparency we have incorporated a Disclosure of Interest Statement in this document. This Follow us on: should however not be treated as endorsement of the views expressed in the report.