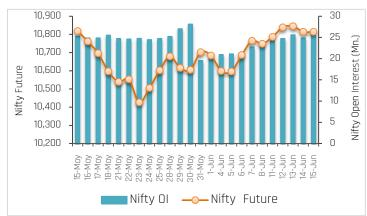


18-06-2018

PARTICULARS	Last Closing	Previous Week	% Change
NIFTY SPOT	10818	10768	0.5
NIFTY FUTURES	10815	10748	0.6
BANKNIFTY SPOT	26417	26451	-0.1
BANKNIFTY FUTURES	26411	26438	-0.1
NIFTY PCR	1.57	1.49	5.4
NIFTY PCR-VOL	1.02	1	2,0
NIFTY OI(In Mn)	25.7	23.2	10.7
BANKNIFTY OI(In Mn)	2.75	2.61	5.4
INDIA VIX	12.07	12.69	-4,9
NIFTY HV	11.35	12.8	-11.3
Nifty Basis Points	-3.05	-19.5	-84.4

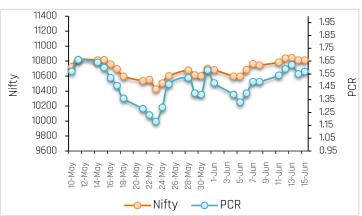
Nifty OI Trend

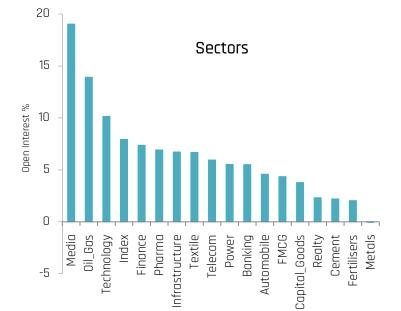




Derivatives: Last week, the domestic market saw volatility within narrow trading range and ended almost flat to positive note. Last week, Fed raised the interest rate by 25 bps, which lead to selling pressure. However, the index managed to hold the support of 10800. Finally, Nifty Futures closed at 10815 up by 0.6% (WoW) with an addition in OI of 10.7% (WoW) indicating uncertainty. Nifty VIX for the week closed on a weaker note at 12.07, down 4.9% (WoW) indicating drop in volatility. On the options front, Nifty Put call ratio currently stands at 1.57, up 5.4% WoW. On the technical front, the index on weekly scale tested the trendline resistance and reversed. If the index manages to close and sustain above 10850, it can test 10950-11000 levels in the short term. On the lower side, 10690 and 10550 will act as support points. On the higher side, 10850 and 11000 will act as hurdle. Going forward, global-cues, Dollar price movement, and crude oil price movement will be the key market triggers.

Nifty FutVsPcr





Sectoral Activity

- Last week, Media, Oil & Gas, Technology, Finance, Pharma, Infrastructure, Textile, and Telecom stocks saw Open Interest addition. Top names included DISHTV, MRPL, ICICIPRULI, TORNTPHARM, STAR, IBLHSGFIN, OFSS, INFIBEAM, TATAELXSI, PVR, BPCL, PAGEIND, ENGINERSIN, and INFRATEL.
- 2. **Metal** stocks saw Open Interest unwinding on the back of short covering in **HINDZINC** and profit booking, especially in **VEDL**.
- 3. In the Banking space, RBLBANK, INDUSINDBK, SBIN, and KOTAKBANK saw long build up, while ICICIBANK, YESBANK, ORIENTBANK, and SOUTHBANK saw short build up. INDIANB saw long unwinding on the back of profit booking.
- 4. This week, some buying can be seen in STAR, RABLBANK, OFSS, TATAELXSI, INDUSINDBK, TORNTPHARM, and HINDZINC while selling pressure can be seen in ICICIBANK, YESBANK, MRPL, CONCOR, and TATASTEEL.
- 5. From sector space, **Banking**, **Technology**, **Pharma**, **Capital Goods**, **Media**, and **Metal** stocks are likely to remain in focus in the forthcoming week.

18-06-2018

INVESTOR FIRST BY ASIT C. MEHTA INVESTMENT INTERRMEDIATES LTD

. . .

Stocks to Watch Out (Weekly)

Long Build-up			
Symbol	Price	OI Change	Price Change
TORNTPHARM	1,482.65	50%	5%
STAR	392.80	31%	9%
RBLBANK	559.90	26%	5%
OFSS	3,989.50	23%	5%

!	Symbol	Price	OI Change	Price Change
	JETAIRWAYS	388.35	-12%	-3%
	RAMCOCEM	733.15	-8%	-2%
	MUTHOOTFIN	388.00	-8%	-1%
	INDIANB	346.75	-7%	-4%

Long Unwinding

-

~ ~

Short Build-up				
Symbol	Price	OI Change	Price Change	S
ICICIPRULI	398.70	135%	-5%	Н
MRPL	87.85	120%	-7%	В
ICICIBANK	283.55	27%	-2%	С
CGPOWER	56.55	27%	-6%	S

Short covering			
Symbol	Price	OI Change	Price Change
HINDZINC	303.95	-34%	2%
BALRAMCHIN	74.05	-19%	8%
CIPLA	611.35	-11%	10%
SUNPHARMA	571.40	-10%	8%

Weekly Recommendation

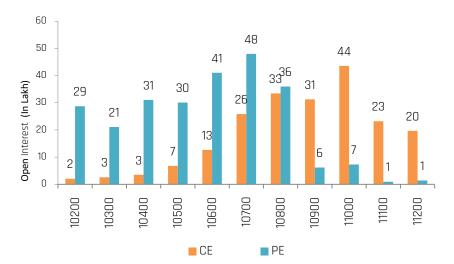
RBLBANK (559.9) - The stock has seen open interest addition of 25.57% along with positive price action indicating long build up. Technically, the stock has broken previous resistance with volumes. The stock can be bought in the range of 550-552 with a stop loss of 538 on closing basis for a target of 570-575.

Target: 575 Stop Loss: 538

CONCOR (1267.8) - The stock has seen Open Interest addition of 16.23% along with negative price action indicating short build up. The stock can be sold in the range of 1275-1280 with a stop loss of 1305 on closing basis for a target of 1240-1230.

Target: 1230 Stop Loss: 1305

Nifty Options Snapshot



From the OI Concentration (June Series), maximum addition of Open Interest on the call options front exists at the strike prices of 10800 and 11000 (with nearly 33 lacs and 44 lacs shares outstanding respectively). This indicates these levels would act as the resistance zone on the upside. On the Put options front, maximum addition of Open Interest is at the strike prices of 10700 and 10600 (with nearly 48 lacs and 41 lacs shares outstanding respectively), indicating a stronger support zone on the downside.



18-06-2018

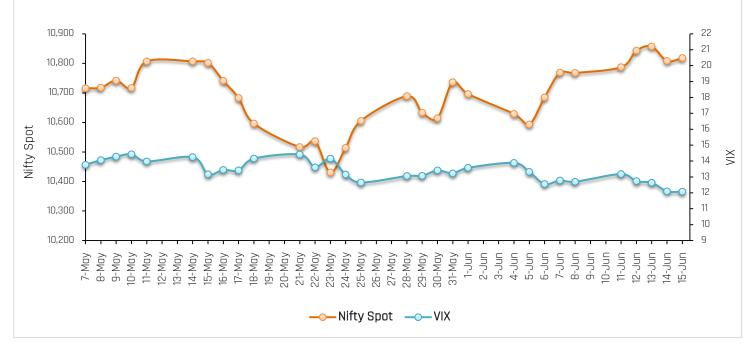
FII Stats (5 Days Trend)

(Rs. Cr.)	15-Jun	14-Jun	13-Jun	12-Jun	11-Jun
INDEX FUTURES	604	-1304	-297	-494	472
INDEX OPTIONS	3260	4134	-245	-852	633
STOCK FUTURES	385	-675	88	445	86
STOCK OPTIONS	91	-78	-126	-115	62

FII Open Interest Activity (Long& Short Ratio)

Date	Index Fut: Long/Short	Index Option: Long /Short	Index put: long /Short	Stock Fut Long/Short
8-Jun	0.70	1.66	2.67	1.42
11-Jun	0.76	1.78	2.52	1.42
12-Jun	0.73	1.81	2.33	1.43
13-Jun	0.72	1.85	2.21	1.42
14-Jun	0.65	2.01	2.40	1.40
15-Jun	0.69	2.02	2.72	1.40





Observation: Any rise in India Vix this week would lead to either side movement in the index. As per the above chart, India Vix has strong support at around 12.00 and resistance stands at 15.00.

Weekly Advance Decline Ratio (Nifty Stocks)

Advances	18
Declines	23
Unchanged	09

18-06-2018



ACMIIL Retail Research Products

Informational Products	Recommendation Products		
Morning Notes	Momentum calls		
Equi-Tea	Smart Delivery trades		
Market Watch	Positional technical calls		
Investor First	Investment ideas		
Preview	Master trades High & Medium Risk		
Market Pulse	Techno Funda		
RBI Monitory Policy	Equity SIP		
Budget Report	Mutual fund model portfolios		
Weekly Derivatives Synopsis	Portfolio Doctor		
Rollover Snapshot			
Rollover Analysis (Monthly)			
For More Information on Retail Research Products please visit			
http://www.investmentz.com/research-report/			

Retail Research Desk:

Akhil Rathi	D: 91 22 2858 3210
Hrishikesh Yedve	D: 91 22 2858 3207
Neeraj Sharma	D: 91 22 2858 3208
Rohan Gawale	D: 91 22 2858 3213
Vrinda Aditya	D: 91 22 2858 3209
Dhiral Shah	D: 91 22 2858 3211

Email: retailresearch@acm.co.in

Research Analyst Registration Number: INH000002483

CIN: U65990MH1993PLC075388

An ISO 9001:2008 Certified Company







Information pertaining to Asit C. Mehta Investment Interrmediates Limited (ACMIIL):

ACMIIL is a SEBI registered Stock Broker, Merchant Banker and Depository Participant. It is also an AMFI registered Mutual Fund Distributor. It does not have any disciplinary history. Its associate/group companies are Asit C. Mehta Commodity Services Limited, Asit C. Mehta Realty Services Pvt. Ltd, Asit C. Mehta Forex Pvt. Ltd, Nucleus IT Enabled Services , Asit C. Mehta Financial Services Limited (all providing services other than stock broking and Merchant banking).

Disclosures

ACMIIL/its associates and its Research analysts have no financial interest in the companies covered on the report. ACMIIL/its associates and Research analysts did not have actual/beneficial ownership of one per cent or more in the companies being covered at the end of month immediately preceding the date of publication of the research report. ACMIIL/its associates or Research analysts have no material conflict of interest, have not received any compensation/benefits for any reason (including investment banking/merchant banking or brokerage services) from either the companies

covered neither are/nor were a client during the 12 months preceding the date of the research concerned/third parties with respect to the companies covered in the past 12 months. ACMIIL/its associates and research analysts have neither managed or co-managed any public offering of securities of the companies covered nor engaged in market making activity for the companies being covered. Further, the companies report. Further, the research analyst/s covering the companies covered herein have not served as an officer/director or employee of the companies being covered

Disclaimer:

This report is based on information that we consider reliable, but we do not represent that it is accurate or complete and it should not be relied upon such. ACMIIL or any of its affiliates or employees shall not be in any way responsible for any loss or damage that may arise to any person from any inadvertent error in the information contained in the report. To enhance transparency we have incorporated a Disclosure of Interest Statement in this document. This Follow us on: should however not be treated as endorsement of the views expressed in the report.