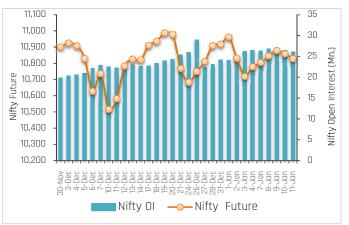
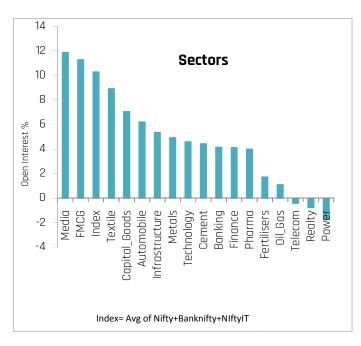
14-01-2019

PARTICULARS	Last Closing	Previous Week	% Change
NIFTY SPOT	10795	10727	0.63
NIFTY FUTURES	10828	10778	0.46
BANKNIFTY SPOT	27454	27195	0.95
BANKNIFTY FUTURES	27562	27362	0.73
NIFTY PCR	1.39	1.34	3.73
NIFTY PCR-VOL	0.89	0.76	17.11
NIFTY OI(In Mn)	26.0	26.4	-1.52
BANKNIFTY OI(In Mn)	2.05	1.61	27.33
INDIA VIX	15.35	16.16	-5.01
NIFTY HV	15.65	17.97	-12.91
Nifty Basis Points	32.65	50.25	-35.02

Nifty OI Trend



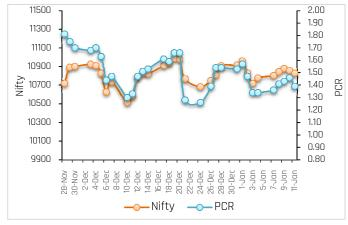


INVESTMENTZ

Index Outlook

Derivatives: Last week, the benchmark indices settled with modest gains due to lack of directional cues from the global markets and soft third quarter earnings. Finally, Nifty Futures settled on a positive note at 10795, up 0.63% (WoW) with unwinding in OI of 1.52% (WoW) indicating uncertainty in the market. India VIX for the week closed on a negative note at 15.35%, down 5.01% (WoW) indicating low volatility in index. On the options front, Nifty Put call ratio currently stands at 1.39, up 3.73% (WoW). Technically, the index is trading in a range of 10700-10900, and is consistently taking support of 50 DEMA, which lies at 10750. The index has formed a **symmetrical triangle**, and any break above or below the level will indicate the next move in the index. On the lower side, 10700 will act as a support followed by 10500, and on upside, 11000 will be the major hurdle for Nifty, Going forward, macroeconomic data, third quarter results, global markets trends, trade war tensions, the movement of Rupee against the Dollar, and crude oil price movement will dictate the trend on the bourses next week.

Nifty FutVsPcr



Sectoral Activity

- Last week, Media, FMCG, Textile, Capital Goods, Infrastructure, and Automobile stocks saw Open Interest addition. Top names included ZEEL, DISHTV, BERGEPAINT, UBL, ARVIND, PAGEIND, VGUARD, BHEL, SREINFRA, NCC, CEATLTD, and ASHOKLEY.
- 2. **Power** and **Realty** sector saw Open Interest unwinding on the back of short covering in stocks,
- In the Banking space, SOUTHBANK, ICICIBANK, IDFCBANK, KTKBANK, RBLBANK, and IDBI saw long build up while short build-up was seen in INDUSINDBK, KOTAKBANK, BANKINDIA, and ALBK.
- 4. This week, some buying can be seen in UBL, ICICBANK, CESC, EXIDEIND, AJANTPHARM, and TORNTPHARM while selling pressure can be seen in INDUSINDBK, ZEEL, and BHARATFORG.
- From sector space, Media, Power, Infrastructure, FMCG, Banking, and Technology stocks are likely to remain in focus in the forthcomina week.





	Long B	uild-up	
Symbol	Price	OI Change	Price Change
TORNTPHARM	1,877.40	46%	4%
SREINFRA	34.85	28%	5%
MUTHOOTFIN	531.20	22%	5%
BATAINDIA	1,154.70	21%	3%

	Long	Unwinding	
Symbol	Price	OI Change	Price Change
IGL	271.55	-12%	-2%
COALINDIA	233.00	-9%	-1%
IOC	131.70	-7%	-2%
INFRATEL	278.75	-5%	-3%

	Short E	Build-up	
Symbol	Price	OI Change	Price Change
CEATLTD	1266.40	53%	-4%
ZEEL	453.40	30%	-3%
INDIACEM	87.45	29%	-6%
CHENNPETRO	261.75	27%	-9%

	Shor	t covering	
Symbol	Price	OI Change	Price Change
CESC	683.35	-18%	4%
NESTLEIND	11,326.45	-10%	4%
AXISBANK	667.95	-9%	7%
REPCOHOME	435.65	-8%	10%

Weekly Recommendation

UBL (1384.35) - The stock has seen open interest addition of 45.61% along with positive price action indicating long build up. The stock can be bought in the range of 1378-1384 with stop loss of 1363 on closing basis for target of 1410-1420.

Target: 1420 Stop Loss: 1363

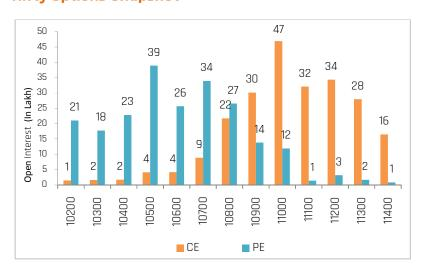
ICICIBANK (380.45) - The stock has seen open interest addition of 15.81% along with positive price action indicating long build up. The stock can be bought in the range of 375-377 with stop loss of 370 on closing basis for target of 395.

Target: 395 Stop Loss: 370

INDUSINDBK (1524.00) - stock has seen open interest addition of 28.95% along with Negative price action indicating short build up. The stock can be sold in the range of 1535-1540 with stop loss of 1580 on closing basis for target of 1460.

Target: 1460 Stop Loss: 1580

Nifty Options Snapshot



From the OI Concentration (January Series), maximum addition of Open Interest on the call options front exists at the strike prices of 11000and 11200 (with nearly 46.92lacs and 34.35 lacs shares outstanding respectively). This indicates these levels would act as the resistance zone on the upside. On the Put options front, maximum addition of Open Interest is at the strike prices of 10700 and 10500 (with nearly 33.91 lacs and 38.91 lacs shares outstanding respectively), indicating a stronger support zone on the downside.





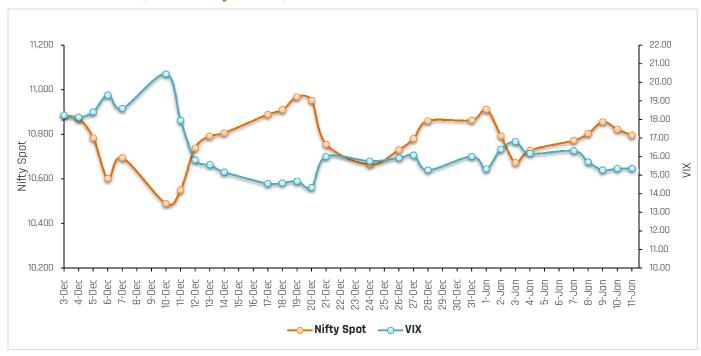


(Rs. Cr.)	11-Jan	10-Jan	09-Jan	08-Jan	07-Jan
INDEX FUTURES	-540	426	460	-418	408
INDEX OPTIONS	218	2025	1249	-488	510
STOCK FUTURES	205	322	-366	228	125
STOCK OPTIONS	-142	25	36	-27	-25

FII Open Interest Activity (Long& Short Ratio)

Date	Index Fut: Long/Short	Index Option: Long /Short	Index put: long /Short	Stock Fut Long/Short
4-Jan	0.94	3.27	3.17	1.48
7-Jan	0.96	3.23	3.12	1.48
8-Jan	0.93	3.19	2.87	1.49
9-Jan	0.95	3.31	2.90	1.47
10-Jan	0.97	3.31	2.90	1.49
11-Jan	0.93	3.12	2.82	1.49

NIFTY VS INDIA VIX (Last 30 Days Trend)



Observation: Any rise in India Vix this week would lead to either side movement in the index. As per the above chart, India Vix has strong support at around 14.00 and resistance stands at 18.00.

Weekly Advance Decline Ratio (Nifty Stocks)

Advances	20
Declines	26
Unchanged	04

14-01-2019



ACMIL Retail Research Products

Informational Products	Recommendation Products
Morning Notes	Momentum calls
Equi-Tea	Smart Delivery trades
Market Watch	Positional technical calls
Investor First	Investment ideas
Preview	Master trades High & Medium Risk
Market Pulse	Techno Funda
RBI Monitory Policy	Equity SIP
Budget Report	Mutual fund model portfolios
Neekly Derivatives Synopsis	Portfolio Doctor
Rollover Snapshot	
Rollover Analysis (Monthly)	
For More Information o	n Retail Research Products please visit

http://www.investmentz.com/research-report/

Retail Research Desk:

Akhil Rathi D: 91 22 2858 3210 Hrishikesh Yedve D: 91 22 2858 3207 Neeraj Sharma D: 91 22 2858 3208 Rohan Gawale D: 91 22 2858 3213 Vrinda Aditya D: 91 22 2858 3209 **Dhiral Shah** D: 91 22 2858 3211

Email: retailresearch@acm.co.in

Research Analyst Registration Number:

INH000002483

CIN: U65990MH1993PLC075388

An ISO 9001:2008 **Certified Company**

Follow us on:









Information pertaining to Asit C. Mehta Investment Interrmediates Limited (ACMIIL):

ACMIIL is a SEBI registered Stock Broker, Merchant Banker and Depository Participant. It is also an AMFI registered Mutual Fund Distributor. It does not have any disciplinary history. Its associate/group companies are Asit C. Mehta Commodity Services Limited, Asit C. Mehta Realty Services Pvt. Ltd, Asit C. Mehta Forex Pvt. Ltd, Nucleus IT Enabled Services, Asit C. Mehta Financial Services Limited (all providing services other than stock broking and Merchant banking).

ACMIIL/its associates and its Research analysts have no financial interest in the companies covered on the report. ACMIIL/its associates and Research analysts did not have actual/beneficial ownership of one per cent or more in the companies being covered at the end of month immediately preceding the date of publication of the research report. ACMIIL/its associates or Research analysts have no material conflict of interest, have not received any compensation/benefits for any reason (including investment banking/merchant banking or brokerage services) from either the companies

covered neither are/nor were a client during the 12 months preceding the date of the research concerned/third parties with respect to the companies covered in the past 12 months. ACMIIL/its associates and research analysts have neither managed or co-managed any public offering of securities of the companies covered nor engaged in market making activity for the companies being covered. Further, the companies report. Further, the research analyst/s covering the companies covered herein have not served as an officer/director or employee of the companies being covered

Disclaimer:

This report is based on information that we consider reliable, but we do not represent that it is accurate or complete and it should not be relied upon such. ACMIIL or any of its affiliates or employees shall not be in any way responsible for any loss or damage that may arise to any person from any inadvertent error in the information contained in the report. To enhance transparency we have incorporated a Disclosure of Interest Statement in this document. This Follow us on: should however not be treated as endorsement of the views expressed in the report.