14-05-2018

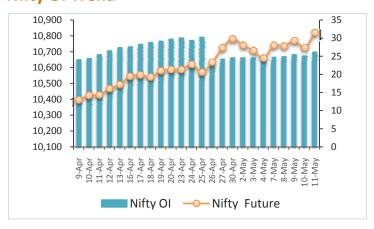


PARTICULARS	Last Closing	Previous Week	% Change
NIFTY SPOT	10,807	10,618	1.8
NIFTY FUTURES	10,820	10,659	1.5
BANKNIFTY SPOT	26413	25,645	3.0
BANKNIFTY FUTURES	26400	25,701	2.7
NIFTY PCR	1.66	1.49	11.4
NIFTY PCR-VOL	1.24	0.98	26.5
NIFTY OI (In Mn)	26.1	24.4	7.0
BANKNIFTY OI (In Mn)	3.33	2.51	32.7
INDIA VIX	13.97	13.25	5.4
NIFTY HV	12.12	12.49	-3.0
Nifty Basis Points	13.6	40.5	-66.4

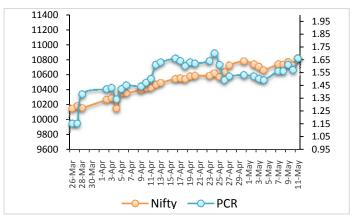
#### **Index Outlook**

**Derivatives**: Last week, the index has witnessed a good up-move on the back of strong buying from DIIs, which helped the index close on a positive note at 10807, up almost 2%. Nifty Future ended at 10820 with a premium of 13 points with addition of OI of 7% (WoW) indicating long build up. Nifty VIX for the week closed on stronger note at 13.97 gaining 5.4% indicating rise in volatility. On the options front, Nifty Put call ratio currently stands at 1.66, up 11.4%. Technically, Nifty spot has witnessed a good pull-back last week and managed to cross the resistance of 10800. If the index manages to sustain above 10820 with volumes, it can test 11000. On the lower side, 10680 and 10500 will act as support points. Going forward, Karnataka election outcome, global cues, quarterly results, FII flows, Dollar movement, and crude oil price movement will be the key market triggers.

## **Nifty OI Trend**



### Nifty FutVsPcr



## 16 14 Sectors 12 10 8 6 4 2 0 Media Textile harma inance Metals -2

## **Sectoral Activity**

- Last week, Cement, Pharma, FMCG, Telecom, Media, and Finance stocks saw Open Interest addition. Top names included ACC, AMBUJACEM, STAR, AJANTPHARM, UBL, ASIANPAINT, IDEA, TATACOMM, PVR, DISHTV, CHOLAFIN, UJJIVAN, and IOC.
- 2 Fertilisers and Oil Gas stocks saw Open Interest unwinding on the back of short covering, especially in UPL, OIL, BPCL, and IOC.
- In the Banking space, INDIANB, IDBI, HDFCBANK, KOTAKBANK, and ICICIBANK saw long build up while FEDERALBNK, CANBK, and ORIENTBANK saw short build up.
- 4. This week, some buying can be seen in AMARAJABAT, INDUSINDBK, BPCL, SIEMENS, and HINDALCO while selling pressure can be seen in UBL and AMBUJACEM.
- From the sector space, Banking, Cement, Pharma, and Telecom stocks are likely to remain in focus in the forthcoming week.

14-05-2018



### Stocks to Watch Out (Weekly)

Long Build-up				
Symbol	Price	OI Change	Price Change	
PTC	98.60	24%	11%	
IDBI	67.35	24%	3%	
CONCOR	1,414.70	24%	3%	
ASIANPAINT	1,289.00	23%	8%	

Long Unwinding				
Symbol	Price	OI Change	Price Change	
RPOWER	35.95	-11%	-2%	
TORNTPHARM	1,369.20	-10%	-2%	
JETAIRWAYS	482.05	-9%	-6%	
MARICO	310.85	-9%	-3%	

Short Build-up				
Symbol	Price	OI Change	Price Change	
AMBUJACEM	218.15	60%	-8%	
FEDERALBNK	90.30	47%	-10%	
ACC	1,459.75	38%	-4%	
AJANTPHARM	1,063.30	23%	-12%	

Short covering				
Symbol	Price	OI Change	Price Change	
PCJEWELLER	201.10	-32%	15%	
TATAMTRDVR	195.55	-18%	4%	
JINDALSTEL	256.25	-13%	6%	
ICICIPRULI	456.50	-13%	4%	

### **Weekly Recommendation**

**HINDALCO (242.7)** - The stock has seen Open Interest unwinding of 10.94% with positive price action indicating short covering. The stock can be bought in the range of 240-242 with a stop loss of 237 on closing basis for a target of 248-250.

Target: 250 Stop Loss: 237

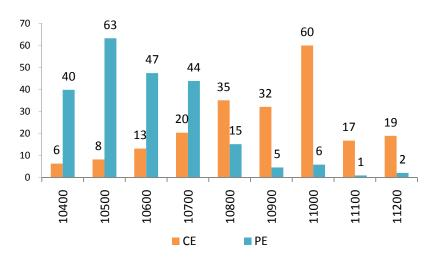
BPCL (400.2) - The stock has seen Open Interest unwinding of 9.16% with positive price action indicating short covering. Technically, the stock has broken out its short-term consolidation with volumes. The stock can be bought in the range of 392-396 with a stop loss of 387 on closing basis for a target of 410-415.

Target: 415 Stop Loss: 387

**AMBUJACEM (218.15)** - The stock has seen Open Interest addition of 59.54% along with negative price action indicating short build up. Technically, the stock has broken down its short-term consolidation with volumes. The stock can be sold in the range of 219-221 with a stop loss of 226 on closing basis for a target of 212-210.

Target: 210 Stop Loss: 226

### **Nifty Options Snapshot**



From the OI Concentration (May Series), maximum addition of Open Interest on the call options front exists at the strike prices of 10800 and 11000 (with nearly 35.05 lacs and 59.90 lacs shares outstanding respectively). This indicates these levels would act as the resistance zone on the upside. On the Put options front, maximum addition of Open Interest is at the strike prices of 10600 and 10500 (with nearly 47.39 lacs and 63.18 lacs shares outstanding respectively), indicating a stronger support zone on the downside.

14-05-2018



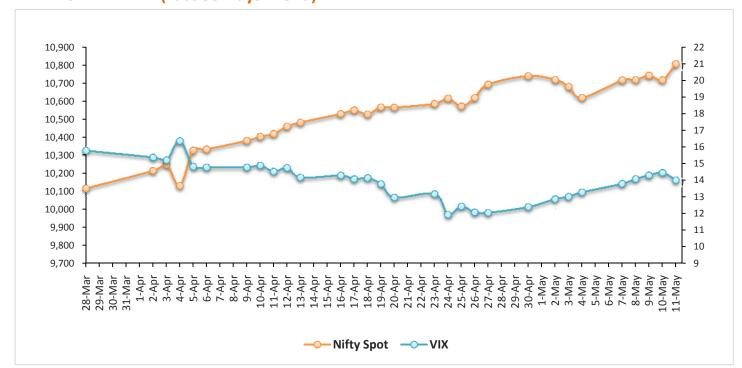
## **FII Stats (5 Days Trend)**

(Rs. Cr.)	11-May	10-May	09-May	08-May	07-May
INDEX FUTURES	864	110.54	217	-94	105
INDEX OPTIONS	-623	3112.99	577	879	601
STOCK FUTURES	560	-317.79	110	461	648
STOCK OPTIONS	-150	-38.82	16	136	146

## FII Open Interest Activity (Long & Short Ratio)

Date	Index Fut: Long/Short	Index Option: Long /Short	Index put: long /Short	Stock Fut Long/Short
4-May	1.27	2.40	2.66	1.32
7-May	1.30	2.34	2.69	1.34
8-May	1.26	2.42	2.72	1.35
9-May	1.27	2.46	2.62	1.35
10-May	1.28	2.44	2.56	1.33
11-May	1.40	2.56	2.30	1.34

## **NIFTY VS INDIA VIX (Last 30 Days Trend)**



Observation: Any rise in India Vix this week would lead to either side movement in the index. As per the above chart, India Vix has strong support at around 12.00 and resistance stands at 16.50.

### **Weekly Advance Decline Ratio (Nifty Stocks)**

Advances	29
Declines	16
Unchanged	05

14-05-2018



### **ACMIIL Retail Research Products**

Informational Products	Recommendation Products
Morning Notes	Momentum calls
Equi-Tea	Smart Delivery trades
Market Watch	Positional technical calls
Investor First	Investment ideas
Preview	Master trades High & Medium Risk
Market Pulse	Techno Funda
RBI Monitory Policy	Equity SIP
Budget Report	Mutual fund model portfolios
Weekly Derivatives Synopsis	Portfolio Doctor
Rollover Snapshot	
Rollover Analysis (Monthly)	

For More Information on Retail Research Products please visit http://www.investmentz.com/research-report/

#### Retail Research Desk:

Akhil Rathi D: 91 22 2858 3210 Hrishikesh Yedve D: 91 22 2858 3207 D: 91 22 2858 3208 Neeraj Sharma Rohan Gawale D: 91 22 2858 3213 Vrinda Aditya D: 91 22 2858 3209 **Dhiral Shah** D: 91 22 2858 3211

Email: retailresearch@acm.co.in

**Research Analyst Registration Number:** INH000002483

CIN: U65990MH1993PLC075388

An ISO 9001:2008 **Certified Company** 

Follow us on:







Information pertaining to Asit C. Mehta Investment Interrmediates Limited (ACMIIL):

ACMIIL is a SEBI registered Stock Broker, Merchant Banker and Depository Participant. It is also an AMFI registered Mutual Fund Distributor. It does not have any disciplinary history. Its associate/group companies are Asit C. Mehta Commodity Services Limited, Asit C. Mehta Realty Services Pvt. Ltd, Asit C. Mehta Forex Pvt. Ltd, Nucleus IT Enabled Services, Asit C. Mehta Financial Services Limited (all providing services other than stock broking and Merchant banking).

#### Disclosures

ACMIIL/its associates and its Research analysts have no financial interest in the companies covered on the report. ACMIIL/its associates and Research analysts did not have actual/beneficial ownership of one per cent or more in the companies being covered at the end of month immediately preceding the date of publication of the research report. ACMIIL/its associates or Research analysts have no material conflict of interest, have not received any compensation/benefits for any reason (including investment banking/merchant banking or brokerage services) from either the companies

covered neither are/nor were a client during the 12 months preceding the date of the research concerned/third parties with respect to the companies covered in the past 12

associates and research analysts have neither managed or co-managed any public offering of securities of the companies covered nor engaged in market making activity for the companies being covered. Further, the companies report. Further, the research analyst/s covering the companies covered herein have not served as an officer/director or employee of the companies being covered

This report is based on information that we consider reliable, but we do not represent that it is accurate or complete and it should not be relied upon such. ACMIIL or any of its affiliates or employees shall not be in any way responsible for any loss or damage that may arise to any person from any inadvertent error in the information contained in the report. To enhance transparency, we have incorporated a Disclosure of Interest Statement in this document. This Follow us on: should however not be treated as endorsement of the views expressed in the report.