11-02-2019

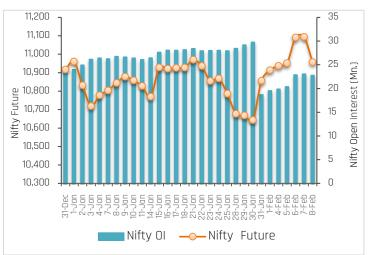


PARTICULARS	Last Closing	Previous Week	% Change
NIFTY SPOT	10944	10894	0.46
NIFTY FUTURES	10957	10914	0.40
BANKNIFTY SPOT	27294	27086	0.77
BANKNIFTY FUTURES	27337	27145	0.71
NIFTY PCR	1.59	1.63	-2.45
NIFTY PCR-VOL	1.01	0.91	10.99
NIFTY OI(In Mn)	22.7	19.5	16.41
BANKNIFTY OI(In Mn)	1.75	1.44	21.53
INDIA VIX	15.56	15.72	-1.02
NIFTY HV	15.44	15.36	0.52
Nifty Basis Points	13.65	20.40	-33.09

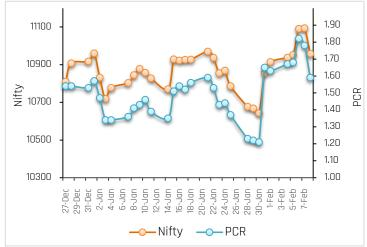
Index Outlook

Derivatives: Last week, Indian equity markets faced heavy volatility and dropped below the psychological of 11,000 level due to weak global sentiment and absence of any positive domestic triggers. Nifty Futures settled with small gains at 10957, up 0.46% (WoW) with addition in OI of 16.41% (WoW) indicating uncertainty in the market. India VIX for the week closed on a negative note at 15.56%, down 1.02% (WoW) indicating low volatility in the index. On the options front, Nifty Put call ratio currently stands at 1.59, down 2.45% (WoW). Technically, Nifty on the daily scale has formed a doji candle on Thursday and bearish candle on Friday has been confirmed evening star candlestick pattern indicating short-term weakness. For the short term, 10850 (200 DSMA) and 10700 will act as support points. On the higher side, 11120 and 11200 will act as resistance points. Going forward, domestic macroeconomic data, Q3FY19 earnings, global markets trends, trade war tensions, the movement of Rupee against the Dollar, and price movement will dictate the trend on the bourses next week.

Nifty OI Trend



Nifty Fut. Vs. Pcr



20 Sectors 15 10 Open Interest 5 FMCG Metals Capital Goods Finance Automobile Fertilisers Banking Pharma **Telecom** echnology nfrastruct**ure** Index= Avg of Nifty+Banknifty+NIftyIT

Sectoral Activity

- Last week, Power, Capital Goods, Oil & Gas, Textile, Cement, Pharma, and FMCG stocks saw Open Interest addition. Top names included RPOWER, POWERGRID, VGUARD, LT, IGL, BPCL, SRF, ARVIND, ACC, INDIACEM, AJANTPHARM, CIPLA, UBL, and BATAINDIA.
- 2. **Infrastructure** and **Realty** sector saw Open Interest unwinding on the back of long unwinding in stocks.
- In the Banking space, ALBK, INDIANB, UNIONBANK, PNB, ORIENTBANK, and CANBK saw short build-up while long unwinding was seen in IDBI, BANKINDIA, FEDERALBNK, BANKBARODA, and SYNDIBANK.
- This week, some buying can be seen in CIPLA, SIEMENS, AXISBANK, TATAELXSI, and IGL while selling pressure can be seen in INDUSINDBK, UNIONBANK and MOTHERSUMI.
- From sector space, Power, Realty, Pharma, Capital Goods, Banking, and FMCG stocks are likely to remain in focus in the forthcoming week.

Stocks to Watch Out (Weekly)

11-02-2019



Long Build-up				
Symbol	Price	OI Change	Price Change	
MUTHOOTFIN	516.9	63%	5%	
MANAPPURAM	104.6	40%	12%	
SRF	2,223.4	39%	13%	
TECHM	809.4	32%	8%	

Long Unwinding			
Symbol	Price	OI Change	Price Change
SREINFRA	23.7	-25%	-18%
IDBI	43.0	-22%	-18%
SUZLON	3.7	-17%	-26%
BERGEPAINT	310.5	-13%	-5%

Short Build-up				
Symbol	Price	OI Change	Price Change	
POWERGRID	179.4	47%	-5%	
AJANTPHARM	946.6	41%	-4%	
MRF	56,692.7	41%	-8%	
UBL	1,383.3	37%	-5%	

Short covering			
Symbol	Price	OI Change	Price Change
ICICIPRULI	313.7	-14%	9%
MFSL	397.2	-12%	5%
HEROMOTOCO	2,888.3	-8%	4%
ZEEL	400.3	-8%	12%

Weekly Recommendation

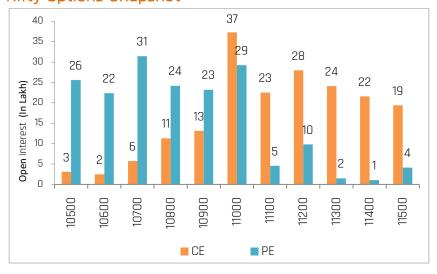
TATAELXSI (906.90) - The stock has seen Open Interest unwinding of 5.46% along with positive price action indicating short covering. The stock can be bought in the range of 900-903 with a stop loss of 876 on closing basis for a target of 950.

Target: 950 Stop Loss: 876

UNIONBANK (72.90) - The stock has seen Open Interest addition of 10% along with negative price action indicating short build-up. The stock can be sold in the range of 75-76 with a stop loss of 79 on closing basis for a target of 70.

Target: 70 Stop Loss: 79

Nifty Options Snapshot



From the OI Concentration (February Series), maximum addition of Open Interest on the call options front exists at the strike prices of 11000 and 11200 (with nearly 37.31 lacs and 27.97 lacs shares outstanding respectively). This indicates these levels would act as the resistance zone on the upside. On the Put options front, maximum addition of Open Interest is at the strike prices of 10700 and 10500 (with nearly 31.45 lacs and 25.57 lacs shares outstanding respectively), indicating a stronger support zone on the downside.

11-02-2019



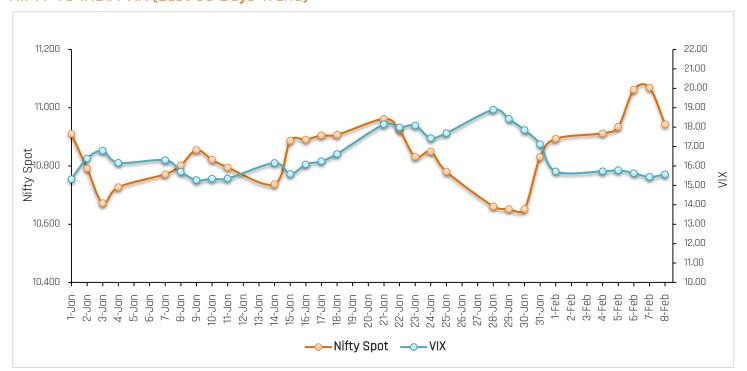
FII Stats (5 Days Trend)

(Rs. Cr.)	08-Feb	07-Feb	06-Feb	05-Feb	04-Feb
INDEX FUTURES	-224	999	2818	795	-185
INDEX OPTIONS	1878	1174	263	174	1187
STOCK FUTURES	-799	473	866	-321	111
STOCK OPTIONS	-41	85	82	40	133

FII Open Interest Activity (Long& Short Ratio)

Date	Index Fut: Long/Short	Index Option: Long /Short	Index put: long /Short	Stock Fut Long/Short
1-Feb	0.82	2.78	1.90	1.72
4-Feb	0.81	2.70	1.95	1.71
5-Feb	0.87	2.74	1.89	1.69
6-Feb	1.07	2.85	1.83	1.72
7-Feb	1.14	3.65	1.78	1.75
8-Feb	1.12	3.97	1.84	1.69

NIFTY VS INDIA VIX (Last 30 Days Trend)



Observation: Any rise in India Vix this week would lead to either side movement in the index. As per the above chart, India Vix has strong support at around 15.00 and resistance stands at 20.00.

Weekly Advance Decline Ratio (Nifty Stocks)

Advances	21
Declines	22
Unchanged	07

11-02-2019



ACMIL Retail Research Products

Informational Products	Recommendation Products
Morning Notes	Momentum calls
Equi-Tea	Smart Delivery trades
Market Watch	Positional technical calls
Investor First	Investment ideas
Preview	Master trades High & Medium Risk
Market Pulse	Techno Funda
RBI Monitory Policy	Equity SIP
Budget Report	Mutual fund model portfolios
Weekly Derivatives Synopsis	Portfolio Doctor
Rollover Snapshot	
Rollover Analysis (Monthly)	

For More Information on Retail Research Products please visit http://www.investmentz.com/research-report/

Retail Research Desk:

Akhil Rathi D: 91 22 2858 3210 Hrishikesh Yedve D: 91 22 2858 3207 Neeraj Sharma D: 91 22 2858 3208 Rohan Gawale D: 91 22 2858 3213 Vrinda Aditya D: 91 22 2858 3209 **Dhiral Shah** D: 91 22 2858 3211

Email: retailresearch@acm.co.in

Research Analyst Registration Number:

INH000002483

CIN: U65990MH1993PLC075388

An ISO 9001:2015 certified

company

Follow us on:











Information pertaining to Asit C. Mehta Investment Interrmediates Limited (ACMIIL):

ACMIIL is a SEBI registered Stock Broker, Merchant Banker and Depository Participant. It is also an AMFI registered Mutual Fund Distributor. It does not have any disciplinary history. Its associate/group companies are Asit C. Mehta Commodity Services Limited, Asit C. Mehta Realty Services Pvt. Ltd, Asit C. Mehta Forex Pvt. Ltd, Nucleus IT Enabled Services, Asit C. Mehta Financial Services Limited (all providing services other than stock broking and Merchant banking).

ACMIIL/its associates and its Research analysts have no financial interest in the companies covered on the report. ACMIIL/its associates and Research analysts did not have actual/beneficial ownership of one per cent or more in the companies being covered at the end of month immediately preceding the date of publication of the research report. ACMIIL/its associates or Research analysts have no material conflict of interest, have not received any compensation/benefits for any reason (including investment banking/merchant banking or brokerage services) from either the companies

covered neither are/nor were a client during the 12 months preceding the date of the research concerned/third parties with respect to the companies covered in the past 12 months. ACMIIL/its associates and research analysts have neither managed or co-managed any public offering of securities of the companies covered nor engaged in market making activity for the companies being covered. Further, the companies report. Further, the research analyst/s covering the companies covered herein have not served as an officer/director or employee of the companies being covered

Disclaimer:

This report is based on information that we consider reliable, but we do not represent that it is accurate or complete and it should not be relied upon such. ACMIIL or any of its affiliates or employees shall not be in any way responsible for any loss or damage that may arise to any person from any inadvertent error in the information contained in the report. To enhance transparency we have incorporated a Disclosure of Interest Statement in this document. This Follow us on: should however not be treated as endorsement of the views expressed in the report.