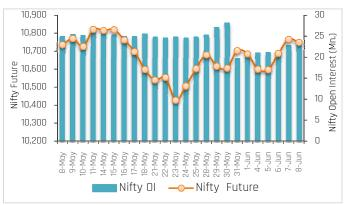
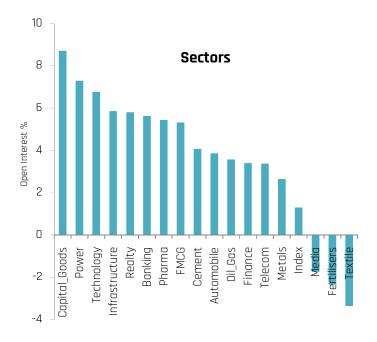
### 11-06-2018



PARTICULARS	Last Closing	Previous Week	% Change
NIFTY SPOT	10768	10696	0.7
NIFTY FUTURES	10748	10684	0.6
BANKNIFTY SPOT	26451	26693	-0.9
BANKNIFTY FUTURES	26438	26669	-0.9
NIFTY PCR	1.49	1.48	0.7
NIFTY PCR-VOL	1	0.94	6.4
NIFTY OI(In Mn)	23.2	20.1	15.4
BANKNIFTY OI(In Mn)	2.61	2.75	-5.1
INDIA VIX	12.69	13.57	-6.5
NIFTY HV	12.8	13.2	-3.0
Nifty Basis Points	-19.5	-12.3	58.5

### **Nifty OI Trend**

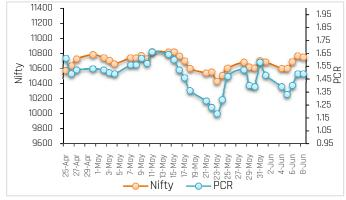




### **Index Outlook**

**Derivatives**: The domestic stock market saw volatile trading during the week gone by and closed with modest gains. Last week, RBI raised the repo rate by 25 bps for the first time under the Modi regime in a pre-emptive move amid signs of a possible spike in inflation and improving growth numbers. Finally, Nifty Futures closed at 10768 up by 0.7% (WoW) with addition in OI of 15.4% (WoW) indicating uncertainty. Nifty VIX for the week closed on a weaker note at 12.69, down 6.5% (WoW) indicating lower volatility. On the options front, Nifty Put call ratio currently stands at 1.49, up 0.7% (WoW). On the technical front, the index on weekly scale has formed a doji candlestick pattern close to the trendline hurdle, which indicates uncertainty in the near term. On the lower side, 10550 and 10400 will act as support points. On the higher side, 10820 and 11000 will act as hurdle. Going forward, global cues, historic summit meeting between the US and North Korea, Domestic macro numbers, US Fed meet, rate decisions of ECB and BoJ, Dollar movement, and crude oil price movement will be the key market triggers.

### Nifty Fut. Vs. Pcr



## **Sectoral Activity**

- Last week, Capital Goods, Power, Technology, Infrastructure, Realty, and Pharma stocks saw Open Interest addition. Top names included VOLTAS, CUMMINSIND, CGPOWER, POWERGRID, NIITTECH, MINDTREE, BEML, NCC, JPASSOCIAT, DLF, STAR, and BIOCON.
- Textile, Media, and Fertilisers stocks saw Open Interest unwinding on the back of short covering, especially in ARVIND, SUNTV, PVR, and TATACHEM.
- In the Banking space, INDIANB, UNIONBANK, CANBK, PNB, SBIN, and BANKINDIA saw long build up while RBLBANK, ALBK, SOUTHBANK, ORIENTBANK, and FEDERALBNK saw short covering.
- This week, some buying can be seen in MUTHOOTFIN, INDIGO, BALKRISIND, MINDTREE, and HINDZING while selling pressure can be seen in NCC and NIITTECH.
- 5. From sector space, **Banking, Capital Goods, Media, Pharma,** and **Power** stocks are likely to remain in focus in the forthcoming week.

11-06-2018



### Stocks to Watch Out (Weekly)

Long Build-up				
Symbol	Price	OI Change	Price Change	
INDIANB	359.65	56%	10%	
AJANTPHARM	977.90	15%	4%	
BAJFINANCE	2,203.10	13%	6%	
UBL	1,232.30	12%	6%	

Long Unwinding			
Symbol	Price	OI Change	Price Change
KPIT	272.55	-15%	-4%
TORNTPHARM	1,413.30	-11%	-3%
EQUITAS	154.65	-11%	-7%
ACC	1,315.85	-6%	-1%

Short Build-up				
Symbol	Price	OI Change	Price Change	
STAR	359.10	72%	-7%	
PCJEWELLER	137.45	50%	-12%	
REPCOHOME	560.80	38%	-5%	
PIDILITIND	1,072.75	27%	-4%	

Short covering			
Symbol	Price	OI Change	Price Change
ARVIND	409.80	-28%	7%
APOLLOHOSP	1,017.40	-23%	9%
BEL	119.00	-15%	6%
SUNTV	925.00	-14%	4%

### **Weekly Recommendation**

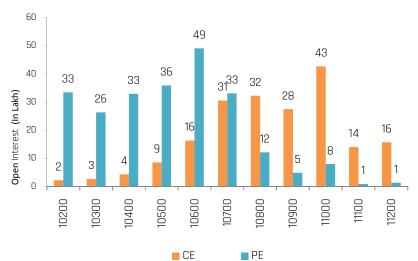
**IGL(279.25)** - The stock has seen Open Interest unwinding of 9.56% along with positive price action indicating short covering. The stock can be bought in the range of 273-275 with a stop loss of 269 on closing basis for a target of 283-285.

Target: 285 Stop Loss: 269

**DRREDDY (2063.6)-** The stock has seen Open Interest unwinding of 6.31% along with Positive price action indicating short covering. The stock can be bought in the range of 2030-2040 with a stop loss of 1995 on closing basis for a target of 2100-2120.

Target:2120 Stop Loss: 1995

### **Nifty Options Snapshot**



From the OI Concentration (June Series), maximum addition of Open Interest on the call options front exists at the strike prices of 10800 and 11000 (with nearly 32.25 lacs and 42.68 lacs shares outstanding respectively). This indicates these levels would act as the resistance zone on the upside. On the Put options front, maximum addition of Open Interest is at the strike prices of 10600 and 10500 (with nearly 49.11 lacs and 35.91 lacs shares outstanding respectively), indicating a stronger support zone on the downside.







(Rs. Cr.)	08-Jun	07-Jun	06-Jun	05-Jun	04-Jun
INDEX FUTURES	-853	101	-491	-499	553
INDEX OPTIONS	2814	7330	-1629	-766	-444
STOCK FUTURES	127	694	314	-828	-1587
STOCK OPTIONS	53	-73	-121	19	15

## FII Open Interest Activity (Long& Short Ratio)

Date	Index Fut: Long/Short	Index Option: Long /Short	Index put: long /Short	Stock Fut Long/Short
1-Jun	0.76	1.69	2.68	1.45
4-Jun	0.82	1.49	2.63	1.41
5-Jun	0.79	1.35	2.61	1.37
6-Jun	0.75	1.24	2.43	1.38
7-Jun	0.78	1.70	2.52	1.41
8-Jun	0.70	1.66	2.67	1.42

## NIFTY VS INDIA VIX (Last 30 Days Trend)



Observation: Any rise in India Vix this week would lead to either side movement in the index. As per the above chart, India Vix has strong support at around 12.00 and resistance stands at 15.00.

## Weekly Advance Decline Ratio (Nifty Stocks)

Advances	24
Declines	14
Unchanged	12

11-06-2018



### **ACMIIL Retail Research Products**

Informational Products	Recommendation Products
Morning Notes	Momentum calls
Equi-Tea	Smart Delivery trades
Market Watch	Positional technical calls
Investor First	Investment ideas
Preview	Master trades High & Medium Risk
Market Pulse	Techno Funda
RBI Monitory Policy	Equity SIP
Budget Report	Mutual fund model portfolios
Weekly Derivatives Synopsis Portfolio Doctor	
Rollover Snapshot	
Rollover Analysis (Monthly)	
For More Information o	on Retail Research Products please visit

http://www.investmentz.com/research-report/

### **Retail Research Desk:**

 Akhil Rathi
 D: 91 22 2858 3210

 Hrishikesh Yedve
 D: 91 22 2858 3207

 Neeraj Sharma
 D: 91 22 2858 3208

 Rohan Gawale
 D: 91 22 2858 3213

 Vrinda Aditya
 D: 91 22 2858 3209

 Dhiral Shah
 D: 91 22 2858 3211

Email: retailresearch@acm.co.in

**Research Analyst Registration Number:** 

INH000002483

CIN: U65990MH1993PLC075388

An ISO 9001:2008 Certified Company

Follow us on:











 $Information\ pertaining\ to\ Asit\ C.\ Mehta\ Investment\ Interrmediates\ Limited\ (ACMIIL):$ 

ACMIIL is a SEBI registered Stock Broker, Merchant Banker and Depository Participant. It is also an AMFI registered Mutual Fund Distributor. It does not have any disciplinary history. Its associate/group companies are Asit C. Mehta Commodity Services Limited, Asit C. Mehta Realty Services Pvt. Ltd, Asit C. Mehta Forex Pvt. Ltd, Nucleus IT Enabled Services, Asit C. Mehta Financial Services Limited (all providing services other than stock broking and Merchant banking).

#### **Disclosures**

ACMIIL/its associates and its Research analysts have no financial interest in the companies covered on the report. ACMIIL/its associates and Research analysts did not have actual/beneficial ownership of one per cent or more in the companies being covered at the end of month immediately preceding the date of publication of the research report. ACMIIL/its associates or Research analysts have no material conflict of interest, have not received any compensation/benefits for any reason (including investment banking/merchant banking or brokerage services) from either the companies

covered neither are/nor were a client during the 12 months preceding the date of the research concerned/third parties with respect to the companies covered in the past 12 months. ACMIIL/its associates and research analysts have neither managed or co-managed any public offering of securities of the companies covered nor engaged in market making activity for the companies being covered. Further, the companies report. Further, the research analyst/s covering the companies covered herein have not served as an officer/director or employee of the companies being covered

#### Disclaimer:

This report is based on information that we consider reliable, but we do not represent that it is accurate or complete and it should not be relied upon such. ACMIIL or any of its affiliates or employees shall not be in any way responsible for any loss or damage that may arise to any person from any inadvertent error in the information contained in the report. To enhance transparency we have incorporated a Disclosure of Interest Statement in this document. This Follow us on: should however not be treated as endorsement of the views expressed in the report.