06-05-2019

00 03 2013			
PARTICULARS	Last Closing	Previous Week	% Change
NIFTY SPOT	11712	11755	-0.36
NIFTY FUTURES	11764	11814	-0.42
BANKNIFTY SPOT	29,954	30,014	-0.20
BANKNIFTY FUTURES	30,061	30,178	-0.39
NIFTY PCR	1.49	1.63	-8.59
NIFTY PCR-VOL	0.84	0.80	5.00
NIFTY OI(In Mn)	19.7	20.3	-2.96
BANKNIFTY OI(In Mn)	1.75	1.94	-9.79
INDIA VIX	24.03	21.71	10.69
NIFTY HV	14.02	15.32	-8,49

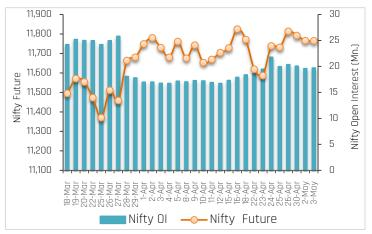
52.05

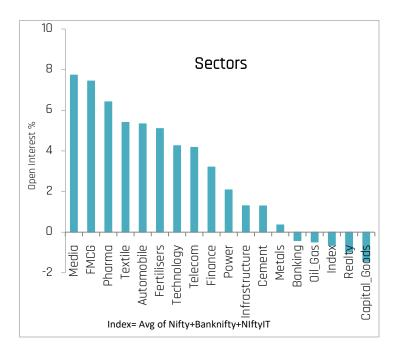
58.85

-11.55

Nifty OI Trend

Nifty Basis Points



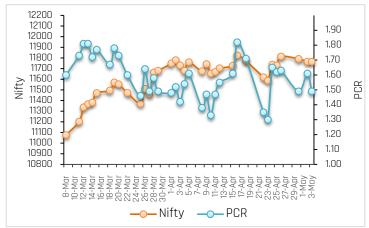


INVESTMENTZ BY ASIT C. MEHTA INVESTMENT INTERRMEDIATES LTD

Index Outlook

Derivatives: Indian domestic indices ended with small losses in a truncated trading week due to no major triggers on the domestic as well as global front. Finally, Nifty Futures settled on a negative note at 11764, down 0.42% (WoW) with unwinding in OI of 2.96% (WoW) indicating uncertainty for the short term. India VIX is constantly maintaining above 21 levels, which indicates that volatility is likely to grip the market in coming sessions as well. Nifty Put call ratio currently stands at 1.49, down 8.59% (WoW). Technically, the index has seen consolidation in the narrow band of 11600-11800. Once the index sustains above 11800, then levels of 12000-12200 can be possible. If the index remains below 11800, then consolidation or profit-booking can be possible, but the trend remains up. For the short term, 11570 will act as support followed by 11300. On the other hand, 11800 will act as the hurdle followed by 12000. Going forward, Q4FY19 earnings, global markets trends, 5th phase of Lok Sabha election, the movement of Rupee against the Dollar, FIIs flow, and crude oil price movement will dictate the trend on the bourses next week.

Nifty Fut. Vs. Pcr



Sectoral Activity

- Last week, Media, FMCG, Pharma, Textile, Automobile, and Fertilisers stocks saw Open Interest addition. Top names included PVR, SUNTV, BRITANNIA, BERGEPAINT, BIOCON, AJANTPHARM, PAGEIND, ARVIND, TVSMOTOR, ESCORTS, and TATACHEM.
- 2. **Capital Goods** and **Oil & Gas** sectors saw Open Interest unwinding on the back of profit-booking in the stocks.
- In the Banking space, INDUSINDBK, YESBANK, IDBI, ICICIBANK, ALBK, IDFCFIRSTB, and PNB saw short build up while short covering seen in KOTAKBANK, HDFCBANK, FEDERALBNK, and RBLBANK.
- This week, some buying can be seen in CONCOR, STAR, AJANTPHARM, RAYMOND, and EXIDEIND while selling pressure can be seen in CIPLA and SRTRANSFIN.
- From sector space, Media, FMCG, Capital Goods, Oil & Gas, Pharma, Banking, and Automobile stocks are likely to remain in focus in the forthcoming week.





Stocks to Watch Out (Weekly)

Long Build-up				
Symbol	Price	OI Change	Price Change	
AJANTPHARM	1,057.30	24%	3%	
PVR	1,788.75	22%	5%	
BHARTIARTL	333.70	12%	3%	
CANFINHOME	335.10	10%	3%	

Long Unwinding				
Symbol	Price	OI Change	Price Change	
REPCOHOME	420.10	-11%	-3%	
INFIBEAM	43.60	-9%	-4%	
M&MFIN	404.15	-8%	-3%	
UNIONBANK	85.70	-6%	-3%	

Short Build-up				
Symbol	Price	OI Change	Price Change	
BIOCON	555.60	40%	-11%	
TVSMOTOR	475.35	29%	-5%	
ESCORTS	670.85	27%	-9%	
BRITANNIA	2,718.50	26%	-9%	

Short covering				
Symbol	Price	OI Change	Price Change	
KOTAKBANK	1,419.40	-15%	2%	
HDFCBANK	2,367.85	-13%	3%	
MCX	858.65	-7%	2%	
CONCOR	507.70	-7%	2%	

Weekly Recommendation

RAYMOND (762.55) - The stock has seen Open Interest addition of 7.22% along with positive price action indicating long build-up. The stock can be bought in the range of 755-760 with a stop loss of 740 on closing basis for a target of 790.

Target: 790 Stop Loss: 740

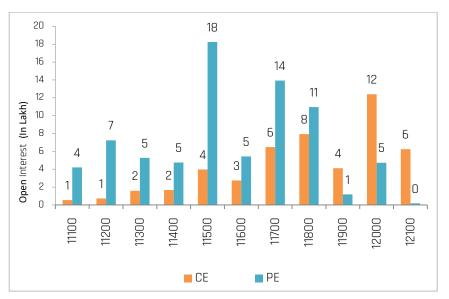
EXIDEIND (218.50) - The stock has seen Open Interest addition of 10.71% along with positive price action indicating long build-up. The stock can be bought in the range of 217-218 with a stop loss of 211 on closing basis for a target of 230.

Target: 230 Stop Loss: 211

CIPLA (568.85) - The stock has seen Open Interest addition of 13.60% along with negative price action indicating short build-up. The stock can be sold in the range of 570-575 with a stop loss of 587 on closing basis for a target of 550.

Target: 550 Stop Loss: 587

Nifty Options Snapshot



From the OI Concentration (30-May Series), maximum addition of Open Interest on the call options front exists at the strike prices of 11800 and 12000 (with nearly 7.93 lacs and 12.39 lacs shares outstanding respectively). This indicates these levels would act as the resistance zone on the upside. On the Put options front, maximum addition of Open Interest is at the strike prices of 11700 and 11500 (with nearly 13.92 lacs and 18.25 lacs shares outstanding respectively), indicating a stronger support zone on the downside.

06-05-2019



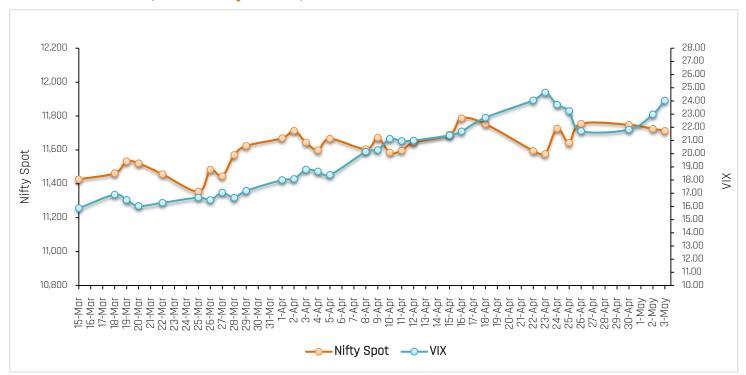
FII Stats (5 Days Trend)

(Rs. Cr.)	03-May	02-May	30-Apr	26-Apr	25-Apr
INDEX FUTURES	153	-516	-1479	304	152
INDEX OPTIONS	568	277	1052	1603	-508
STOCK FUTURES	548	270	165	1022	579
STOCK OPTIONS	67	98	-70	133	368

FII Open Interest Activity (Long & Short Ratio)

Date	Index Fut: Long/Short	Index Option: Long /Short	Index put: long /Short	Stock Fut Long/Short
24-Apr	2.25	2.87	1.70	1.43
25-Apr	3.07	2.39	2.28	1,45
26-Apr	2.88	2.69	2.18	1.49
30-Apr	2.37	2.46	2.34	1.46
2-May	2.42	2.29	2.29	1.46
3-May	2.44	2.39	2.06	1.48

NIFTY VS INDIA VIX (Last 30 Days Trend)



Observation: Any rise in India Vix this week would lead to either side movement in the index. As per the above chart, India Vix has strong support at around 21.00 and resistance stands at 25.00.

Weekly Advance Decline Ratio (Nifty Stocks)

Advances	14
Declines	25
Unchanged	11

06-05-2019



ACMIL Retail Research Products

Informational Products	Recommendation Products
Morning Notes	Momentum calls
Equi-Tea	Smart Delivery trades
Market Watch	Positional technical calls
Investor First	Investment ideas
Preview	Master trades High & Medium Risk
Market Pulse	Techno Funda
RBI Monitory Policy	Equity SIP
Budget Report	Mutual fund model portfolios
Weekly Derivatives Synopsis	Portfolio Doctor
Rollover Snapshot	
Rollover Analysis (Monthly)	

For More Information on Retail Research Products please visit http://www.investmentz.com/research-report/



Retail Research Desk:

 Akhil Rathi
 D: 91 22 2858 3210

 Hrishikesh Yedve
 D: 91 22 2858 3207

 Neeraj Sharma
 D: 91 22 2858 3208

 Rohan Gawale
 D: 91 22 2858 3213

 Vrinda Aditya
 D: 91 22 2858 3209

 Dhiral Shah
 D: 91 22 2858 3211

Email: retailresearch@acm.co.in

Research Analyst Registration Number: INH000002483

CIN: U65990MH1993PLC075388

An ISO 2001:2015 Certified Company

Follow us on:







Information pertaining to Asit C. Mehta Investment Interrmediates Limited (ACMIIL):

ACMIIL is a SEBI registered Stock Broker, Merchant Banker and Depository Participant. It is also an AMFI registered Mutual Fund Distributor. It does not have any disciplinary history. Its associate/group companies are Asit C. Mehta Commodity Services Limited, Asit C. Mehta Realty Services Pvt. Ltd, Asit C. Mehta Forex Pvt. Ltd, Nucleus IT Enabled Services, Asit C. Mehta Financial Services Limited (all providing services other than stock broking and Merchant banking).

Disclosures

ACMIIL/its associates and its Research analysts have no financial interest in the companies covered on the report. ACMIIL/its associates and Research analysts did not have actual/beneficial ownership of one per cent or more in the companies being covered at the end of month immediately preceding the date of publication of the research report. ACMIIL/its associates or Research analysts have no material conflict of interest, have not received any compensation/benefits for any reason (including investment banking/merchant banking or brokerage services) from either the companies

covered neither are/nor were a client during the 12 months preceding the date of the research concerned/third parties with respect to the companies covered in the past 12 months. ACMIIL/its associates and research analysts have neither managed or co-managed any public offering of securities of the companies covered nor engaged in market making activity for the companies being covered. Further, the companies report. Further, the research analyst/s covering the companies covered herein have not served as an officer/director or employee of the companies being covered

Disclaimer:

This report is based on information that we consider reliable, but we do not represent that it is accurate or complete and it should not be relied upon such. ACMIIL or any of its affiliates or employees shall not be in any way responsible for any loss or damage that may arise to any person from any inadvertent error in the information contained in the report. To enhance transparency we have incorporated a Disclosure of Interest Statement in this document. This Follow us on: should however not be treated as endorsement of the views expressed in the report.